
AC-11.05.2017 Item No. 4.210

UNIVERSITY OF MUMBAI



Revised syllabus (Rev- 2016) from Academic Year 2016 -17 Under

FACULTY OF TECHNOLOGY

Electronics and Telecommunication Engineering Second Year with Effect from AY 2017-18

Second Year with Effect from AY 2017-18 Third Year with Effect from AY 2018-19 Final Year with Effect from AY 2019-20

As per **Choice Based Credit and Grading System** with effect from the AY 2016–17

Co-ordinator, Faculty of Technology's Preamble:

To meet the challenge of ensuring excellence in engineering education, the issue of quality needs to be addressed, debated and taken forward in a systematic manner. Accreditation is the principal means of quality assurance in higher education. The major emphasis of accreditation process is to measure the outcomes of the program that is being accredited. In line with this Faculty of Technology of University of Mumbai has taken a lead in incorporating philosophy of outcome based education in the process of curriculum development.

Faculty of Technology, University of Mumbai, in one of its meeting unanimously resolved that, each Board of Studies shall prepare some Program Educational Objectives (PEO's) and give freedom to affiliated Institutes to add few (PEO's). It is also resolved that course objectives and course outcomes are to be clearly defined for each course, so that all faculty members in affiliated institutes understand the depth and approach of course to be taught, which will enhance learner's learning process. It was also resolved that, maximum senior faculty from colleges and experts from industry to be involved while revising the curriculum. I am happy to state that, each Board of studies has adhered to the resolutions passed by Faculty of Technology, and developed curriculum accordingly. In addition to outcome based education, semester based credit and grading system is also introduced to ensure quality of engineering education.

Choice based Credit and Grading system enables a much-required shift in focus from teacher-centric to learner-centric education since the workload estimated is based on the investment of time in learning and not in teaching. It also focuses on continuous evaluation which will enhance the quality of education. University of Mumbai has taken a lead in implementing the system through its affiliated Institutes and Faculty of Technology has devised a transparent credit assignment policy and adopted ten points scale to grade learner's performance. Credit assignment for courses is based on 15 weeks teaching learning process, however content of courses is to be taught in 12-13 weeks and remaining 2-3 weeks to be utilized for revision, guest lectures, coverage of content beyond syllabus etc.

Choice based Credit and grading system is implemented from the academic year 2016-17 through optional courses at department and institute level. This will be effective for SE, TE and BE from academic year 2017-18, 2018-19 and 2019-20 respectively.

Dr. S. K. Ukarande Co-ordinator, Faculty of Technology, Member - Academic Council University of Mumbai, Mumbai

Chairman's Preamble:

The curriculum in higher education is a living entity. It evolves with time; it reflects the ever changing needs of the society and keeps pace with the growing talent of the students and the faculty. The engineering education in India is expanding in manifolds and the main challenge is the quality of education. All stakeholders are very much concerned about it. The curriculum of Electronics & Telecommunication in Mumbai University is no exception. In keeping with the demands of the changing times, it contains innovative features. The exposure to the latest technology and tools used all over the world is given by properly selecting the subjects. It is designed in such a way to incorporate the requirements of various industries. The major emphasis of this process is to measure the outcomes of the program. Program outcomes are essentially a range of skills and knowledge that a student will have at the time of post-graduation. So the curriculum must be refined and updated to ensure that the defined objectives and outcomes are achieved.

I, as Chairman Ad-hoc Board of Studies in Electronics and Telecommunication Engineering, University of Mumbai, happy to state here that, the heads of the department and senior faculty from various institutes took timely and valuable initiative to frame the Program Educational objectives as listed below.

Objectives:

- 1. To produce Electronics & Telecommunication engineers, having strong theoretical foundation, good design experience and exposure to research and development.
- 2. To produce researcher who have clear thinking, articulation and interest to carry out theoretical and/or applied research resulting in significant advancement in the field of specialization.
- 3. To develop an ability to identify, formulate and solve electronics and telecommunication engineering problems in the latest technology.
- 4. To develop the ability among students to synthesize data and technical concepts from applications to product design.

These are the suggested and expected main objectives, individual affiliated institutes may add further in the list. I believe that the small step taken in the right direction will definitely help in providing quality education to the stake holders.

This book of curricula is the culmination of large number of faculty members and supporting staff. It also reflects the creative contribution of hundreds of teachers – both serving and retired. I sincerely hope that the faculty and students of Electronics and Telecommunication in Mumbai University will take full advantage of dynamic features of curriculum and make teaching-learning process a truly sublime experience for all.

At the end I must extend my gratitude to all experts and colleagues who contributed to make curriculum competent at par with latest technological development in the field of Electronics & Telecommunication Engineering.

Dr. Uttam D. Kolekar Chairman, Ad-hoc Board of Studies in Electronics and Telecommunication Engineering

Program Structure for B.E. Electronics & Telecommunication Engineering (Rev. 2016) University of Mumbai (With Effect from 2017-2018)

Course	Course Name	Teaching Scheme (Contac Hours)			Credits Assigned			
Code		Theory	Pracs	Tut	Theory	TW/ Pracs	Total	
ECC301	Applied Mathematics- III	4	-	2@	4	1	5	
ECC302	Electronic Devices and Circuits I	4	-	-	4	-	4	
ECC303	Digital System Design	4	-	-	4	-	4	
ECC304	Circuit Theory and Networks	4	-	2@	4	1	5	
ECC305	Electronic Instrumentation and Control	4	-	2@	4	1	5	
ECL301	Electronic Devices and Circuits I Laboratory	-	2	-	-	1	1	
ECL302	Digital System Design Laboratory	-	2	-	-	1	1	
ECL303	OOP using JAVA Laboratory	-	2	-	-	1	1	
	Total	20	6	6	20	6	26	

Semester III

@ 2 hour to be taken as tutorial classwise

		Examination Scheme							
				Theory	1				
Course Code	Course Name	Internal Assessment			End Sem	Exam Duration	TW	Oral/ Prac	Total
		Test1	Test 2	Avg	Exam	(Hrs)			
ECC301	Applied Mathematics-III	20	20	20	80	03	25		125
ECC302	Electronic Devices and Circuits I	20	20	20	80	03			100
ECC303	Digital System Design	20	20	20	80	03			100
ECC304	Circuit Theory and Networks	20	20	20	80	03	25		125
ECC305	Electronic Instrumentation and Control	20	20	20	80	03	25		125
ECL301	Electronic Devices and Circuits I Laboratory						25	25	50
ECL302	Digital System Design Laboratory						25	25	50
ECL303	OOP using JAVA Laboratory						25	25	50
	Total			100	400		150	75	725

4

Semester IV

Course Code	Course Name	Teaching Scheme (Contact Hours)			Credits Assigned			
Coue		Theory	Pracs	Tut	Theory	TW/ Pracs	Total	
ECC401	Applied Mathematics- IV	4	-	2@	4	1	5	
ECC402	Electronic Devices and Circuits II	4	-	-	4	-	4	
ECC403	Linear Integrated Circuits	4	-	-	4	-	4	
ECC404	Signals & Systems	4	-	2@	4	1	5	
ECC405	Principles of Communication Engineering	4	-	-	4	-	4	
ECL401	Electronic Devices and Circuits II Laboratory	-	2	-	-	1	1	
ECL402	Linear Integrated Circuits Laboratory	-	2	-	-	1	1	
ECL403	Principles of Communication Engineering Laboratory	-	2	-	-	1	1	
	Total	20	6	4	20	5	25	

@ 2 hour to be taken as tutorial classwise

		Examination Scheme							
	Course Name			The					
Course Code	Course Name	Internal Assessment			End Sem Exam	Exam Duration	TW	Oral & Prac	Total
		Test1	Test 2	Avg	L'Aann	(Hrs)			
ECC401	Applied Mathematics- IV	20	20	20	80	03	25		125
ECC402	Electronic Devices and Circuits	20	20	20	80	03			100
ECC403	Linear Integrated Circuits	20	20	20	80	03			100
ECC404	Signals & Systems	20	20	20	80	03	25		125
ECC405	Principles of Communication Engineering	20	20	20	80	03			100
$\mathbf{FC} 1 4 0 1$	Electronic Devices and Circuits II Laboratory						25	25	50
ECL402	Linear Integrated Circuits Laboratory						25	25	50
	Principles of Communication Engineering Laboratory						25	25	50
	Total			100	400		125	75	700

University of Mumbai, B. E. (Electronics & Telecommunication Engineering), Rev 2016

5

		Semester V	V					
Course	Course Name	Teaching	Scheme Hours)	(Contact	Credits Assigned			
Code		Theory	Pracs	Tut	Theory	TW/ Pracs	Total	
ECC501	Microprocessor & Peripherals Interfacing	4	-	-	4	-	4	
ECC502	Digital Communication	4	-	-	4	-	4	
ECC503	Electromagnetic Engineering	4	-	1@	4	1	5	
ECC504	Discrete Time Signal Processing	4	-	-	4	-	4	
ECCDLO 501X	Department Level Optional Course I	4	-	-	4	-	4	
ECL501	Microprocessor & Peripherals Interfacing Lab	-	2	-	-	1	1	
ECL502	Digital Communication Lab	-	2	-	-	1	1	
ECL503	Business Communication & Ethics Lab	-	2+2*	-	-	2	2	
ECL504	Open Source Technology for Communication Lab	-	2	-	-	1	1	
ECLDLO 501X	Department Level Optional Lab I	-	-	2#	-	1	1	
	Total	20	10	3	20	7	27	

@ 1 hour to be taken as tutorial classwise #2 hours to be taken as either lab or tutorial based on subject requirement
 *2 hours to be taken as tutorial batchwise

		Examination Scheme							
				Theory	T				
Course Code	Course Name	Internal Assessment			End Sem Exam	Exam Duration	TW	Oral/ Prac	Total
		Test1	Test 2	Avg	Exam	(Hrs)			
ECC501	Microprocessor & Peripherals Interfacing	20	20	20	80	03			100
ECC502	Digital Communication	20	20	20	80	03			100
ECC503	Electromagnetic Engineering	20	20	20	80	03	25		125
ECC504	Discrete Time Signal Processing	20	20	20	80	03			100
ECCDLO 501X	Department Level Optional Course I	20	20	20	80	03			100
ECL501	Microprocessor & Peripherals Interfacing Lab						25	25	50
ECL502	Digital Communication Lab						25	25	50
ECL503	Business Communication & Ethics Lab						50		50
ECL504	Open Source Technology for Communication Lab						25	25	50
ECLDLO 501X	Department Level Optional Lab I						25		25
	Total			100	400		175	75	750

Course Code	Department Level Optional Course I
ECCDLO 5011	Microelectronics
ECCDLO 5012	TV & Video Engineering
ECCDLO 5013	Finite Automata Theory
ECCDLO 5014	Data Compression and Encryption

Semester	VI
----------	----

Course	Course Name		hing Scho ntact Hou		Credits Assigned			
Code		Theory	Pracs	Tut	Theory	TW/ Pracs	Total	
ECC601	Microcontrollers & Applications	4	-		4		4	
ECC602	Computer Communication Networks	4	-	-	4	-	4	
ECC603	Antenna & Radio Wave Propagation	4	-	-	4	-	4	
ECC604	Image Processing and Machine Vision	4	-		4		4	
ECCDLO 602X	Department Level Optional Course II	4	-	-	4	-	4	
ECL601	Microcontroller & Applications Lab	-	2	-	-	1	1	
ECL602	Computer Communication Network Lab	-	2	-	-	1	1	
ECL603	Antenna & Radio Wave Propagation Lab	-	2	-	-	1	1	
ECL604	Image Processing and Machine Vision Lab	-	2	-	-	1	1	
ECLDLO 602X	Department Level Optional Lab II	-	2	-	-	1	1	
	Total	20	10	-	20	5	25	

					Examin	ation Scher	ne		
Course				The	ory				
Code	Course Name	Internal Assessment			End	Exam	TW	Oral &	Total
		Test1	Test 2	Avg	Sem Exam	Duration (Hrs)		Prac	
ECC601	Microcontroller& Applications	20	20	20	80	03			100
	Computer Communication Network	20	20	20	80	03	-		100
ECC603	Antenna & Radio Wave Propagation	20	20	20	80	03	-		100
	Image Processing and Machine Vision Lab	20	20	20	80	03			100
	Department Level Optional Course II	20	20	20	80	03			100
	Microcontroller & Applications Lab						25	25	50
	Computer Communication Network Lab						25	25	50
EC1603	Antenna & Radio Wave Propagation Lab						25	25	50
	Image Processing and Machine Vision Lab						25	25	50
	Department Level Optional Lab II						25		25
	Total			100	400		125	100	725

Course Code	Department Level Optional Course II
ECCDLO 6021	Digital VLSI Design
ECCDLO 6022	Radar Engineering
ECCDLO 6023	Database Management System
ECCDLO 6024	Audio Processing

		Semester V	И					
Course Code	Course Name	Teaching	Scheme Hours)	(Contact	Credits Assigned			
Code		Theory	Pracs	Tut	Theory	TW/ Pracs	Total	
ECC701	Microwave Engineering	4	-	-	4	-	4	
ECC702	Mobile Communication System	4	-	-	4	-	4	
ECC703	Optical Communication	4	-		4	-	4	
ECCDLO 703X	Department Level Optional Course III	4	-	-	4	-	4	
ILO701X	Institute Level Optional Course I	3	-	-	3	-	3	
ECL701	Microwave Engineering Lab	-	2	-	-	1	1	
ECL702	Mobile Communication System Lab	-	2	-	-	1	1	
ECL703	Optical Communication Lab	-	2	-	-	1	1	
ECLDLO 703X	Department Level Optional Lab III	-	2	-	-	1	1	
ECL704	Project-I	-	6	-	-	3	3	
	Total	19	14	-	19	7	26	

		Examination Scheme								
Course				The						
Code	Course Name	Internal Assessment			End	End Exam		Oral &	Total	
Couc		Test1	Test 2	Avg	Sem Exam	Duration (Hrs)	TW	Prac	10141	
ECC701	Microwave Engineering	20	20	20	80	03			100	
ECC702	Mobile Communication System	20	20	20	80	03			100	
ECC703	Optical Communication	20	20	20	80	03			100	
	Department Level Optional Course III	20	20	20	80	03			100	
ILO701X	Institute Level Optional Course I	20	20	20	80	03			100	
ECL701	Microwave Engineering Lab						25	25	50	
ECL702	Mobile Communication System Lab						25	25	50	
ECL703	Optical Communication Lab						25	25	50	
	Department Level Optional Lab III						25	25	50	
ECL704	Project-I						50	50	100	
	Total			100	400		150	150	800	

Course Code	Department Level Optional Course III	Course Code	Institute Level Optional Course I [#]
ECCDLO7031	Neural Networks and Fuzzy Logic	ILO7011	Product Lifecycle Management
ECCDLO7032	Big Data Analytics	ILO7012	Reliability Engineering
ECCDLO7033	Internet Communication Engineering	ILO7013	Management Information System
ECCDLO7034	CMOS Mixed Signal VLSI	ILO7014	Design of Experiments
ECCDLO7034	Embedded System	ILO7015	Operation Research
		ILO7016	Cyber Security and Laws
		ILO7017	Disaster Management and Mitigation Measures
		ILO7018	Energy Audit and Management
		ILO7019	Development Engineering

Common with all branches

Semester	VIII
----------	------

Course Code	Course Name		hing Sch ntact Hou		Credits Assigned			
Coue		Theory	Pracs	Tut	Theory	TW/ Pracs	Total	
ECC801	RF Design	4	-		4		4	
ECC802	Wireless Networks	4	-	-	4	-	4	
ECCDLO	Department Level Optional	4	_	_	4	_	4	
804X	Course IV	4	+ -		+	-	+	
ILO802X	Institute Level Optional	3	_		3		3	
ILO002A	Course II	5	-		5	-	5	
ECL801	RF Design Lab	-	2	-	-	1	1	
ECL802	Wireless Networks Lab	-	2	-	-	1	1	
ECLDLO	Department Level Optional		2			1	1	
804X	Lab IV	-	2	-	-	1	1	
ECL803	Project-II	-	12	-	-	6	6	
	Total	15	18	-	15	9	24	

		Examination Scheme						ç		
Course				The						
Code	Course Name	Interna	al Assess	sment	End	Exam	TW	Oral &	Total	
Coue					Sem	Duration	1 **	Prac	10141	
		Test1	Test 2	Avg	Exam	(Hrs)				
ECC801	RF Design	20	20	20	80	03			100	
ECC802	Wireless Networks	20	20	20	80	03			100	
ECCDLO	Department Level Optional	20	20	20	80	03			100	
804X	Course IV	20	20	20	00	05			100	
ILO802X	Institute Level Optional Course	20	20	20	80	03			100	
ECL801	RF Design Lab						25	25	50	
ECL802	Wireless Networks Lab						25	25	50	
ECLDLO	Department Level Optional Lab						25	25	50	
804X	IV						23	23	50	
ECL803	Project-II						100	50	150	
	Total			80	320		175	125	700	

Course Code	Department Level Elective Course IV	Course Code	Institute Level Elective Course II [#]
ECCDLO8041	Optical Networks	ILO8021	Project Management
ECCDLO8042	Advanced Digital Signal Processing	ILO8022	Finance Management
ECCDLO8043	Satellite Communication	ILO8023	Entrepreneurship Development and Management
ECCDLO8044	Network management in Telecommunication	ILO8024	Human Resource Management
		ILO8025	Professional Ethics and CSR
		ILO8026	Research Methodology
		ILO8027	IPR and Patenting
		ILO8028	Digital Business Management
		ILO8029	Environmental Management

Common with all branches

Subject Code	Subject Name	Т	eaching So (Hrs.		Credits Assigned					
		Theory	Theory Practical Tutorial Theory Practical Tu							
ECC301	Applied Mathematics- III	04		@2	04		01		05	
	Examination Scheme									
Subject	Subject	Theory Marks								
Code	Name	Int	ernal asses	ssment		Term	Practical	Oral	Total	
Coue		Test 1	Test2	Avg. Of Test 1 and Test 2	End Sem. Exam	Work	& Oral	01u	I otai	
ECC301	Applied Mathematics- III	20	20	20	80	25			125	

@ 2 hour to be taken as tutorial classwise

Course Pre-requisite:

- Applied Mathematics I
- Applied Mathematics II

Course Objectives:

- 1. To build the strong foundation in Mathematics of students needed for the field of electronics and Telecommunication Engineering
- 2. To provide students with mathematics fundamentals necessary to formulate, solve and analyses complex engineering problems.
- 3. To prepare student to apply reasoning informed by the contextual knowledge to engineering practice.
- 4. To prepare students to work as part of teams on multi-disciplinary projects.

Course Outcome:

After successful completion of the course student will be able to

- 1. Students will demonstrate basic knowledge of Laplace Transform. Fourier series, Bessel Functions, Vector Algebra and Complex Variable.
- 2. Students will demonstrate an ability to identify and Model the problems of the field of Electronics and Telecommunication and solve it.
- 3. Students will be able to apply the application of Mathematics in Telecommunication Engineering

Module No.	Unit No.	Detailed Content	Hours
1		Laplace Transform	07
	1.1	Laplace Transform (LT) of Standard Functions: Definition of Laplace transform, Condition of Existence of Laplace transform, Laplace transform of e^{at} , $Sin(at)$, $cos(at)$, $sinh(at)$, $cosh(at)$, t^n Heaviside unit step function, Dirac-delta function, Laplace transform of Periodic function	
	1.2	Properties of Laplace Transform: Linearity, first shifting theorem, second shifting theorem, multiplication by t^n , Division by <i>t</i> , Laplace Transform of derivatives and integrals, change of scale, convolution theorem, Evaluation of integrals using Laplace transform.	
2		Inverse Laplace Transform & its Applications	06
	2.1	Partial fraction method, Method of convolution, Laplace inverse by derivative	
	2.2	Applications of Laplace Transform: Solution of ordinary differential equations, Solving RLC circuit differential equation of first order and second order with boundary condition using Laplace transform (framing of differential equation is not included)	
3		Fourier Series	11
	3.1	Introduction: Orthogonal and orthonormal set of functions, Introduction of Dirchlet's conditions, Euler's formulae.	
	3.2	Fourier Series of Functions: Exponential, trigonometric functions of any period =2L, even and odd functions, half range sine and cosine series	
	3.3	Complex form of Fourier series, Fourier integral representation, Fourier Transform and Inverse Fourier transform of constant and exponential function.	
4		Vector Algebra & Vector Differentiation	07
	4.1	Review of Scalar and Vector Product: Scalar and vector product of three and four vectors, Vector differentiation, Gradient of scalar point function, Divergence and Curl of vector point function	
	4.2	Properties: Solenoidal and irrotational vector fields, conservative vector field	

5		Vector Integral	06
	5.1	Line integral	
	5.2	Green's theorem in a plane, Gauss' divergence theorem and Stokes' theorem	
6		Complex Variable & Bessel Functions	11
	6.1	Analytic Function: Necessary and sufficient conditions (No Proof), Cauchy Reiman equation Cartesian form (No Proof) Cauchy Reiman Equation in polar form (with Proof), Milne Thomson Method and it application, Harmonic function, orthogonal trajectories	
	6.2	Mapping: Conformal mapping, Bilinear transformations, cross ratio, fixed points	
	6.3	Bessel Functions: Bessel's differential equation, Properties of Bessel function of order +1/2 and -1/2, Generating function, expression of $\cos(x\sin\theta)$, $\sin(x\sin\theta)$ in term of Bessel functions	

Note: Term Work should be based on Tutorials.

Textbooks :

- 1. H.K. Das, "Advanced engineering mathematics", S. Chand, 2008
- 2. A. Datta, "Mathematical Methods in Science and Engineering", 2012
- 3. B.S. Grewal, "Higher Engineering Mathematics", Khanna Publication

Reference Books:

- 1. B. V. Ramana, "Higher Engineering Mathematics", Tata Mc-Graw Hill Publication
- 2. Wylie and Barret, "Advanced Engineering Mathematics", Tata Mc-Graw Hill 6th Edition
- 3. Erwin Kreysizg, "Advanced Engineering Mathematics", John Wiley & Sons, Inc
- 4. Murry R. Spieget, "Vector Analysis", Schaum's outline series, Mc-Graw Hill Publication

Subject Code	Subject Name	Те	Teaching Scheme (Hrs.)			Credits Assigned				
		Theory	Practical	Tutorial	Theory	Practical	Tutorial	Total		
ECC302	Electronic Devices & Circuits-I	04			04			04		

				Exami	nation Sch	eme			
Subject Code	Subject		Theory Marks						
	Subject Name	Int	Internal assessmen	essment			Practical & Oral	Oral	Total
Coue		Test 1	Test2	TING OF TOOL	End Sem. Exam	Work			Totai
ECC302	Electronic	20	20	20	Exam 80				100
100502	Devices & Circuits-I	20	20	20	00				100

Course Pre-requisite:

- Basic Electrical Engineering
- Applied Physics

Course Objectives:

- 1. To understand operation of semiconductor devices.
- 2. To understand DC analysis and AC models of semiconductor devices.
- 3. To apply concepts for the design of Regulators and Amplifiers
- 4. To verify the theoretical concepts through laboratory and simulation experiments.
- 5. To implement mini projects based on concept of electronics circuit concepts.

Course Outcome:

After successful completion of the course student will be able to

- 1. Understand the current voltage characteristics of semiconductor devices,
- 2. Analyze dc circuits and relate ac models of semiconductor devices with their physical Operation,
- 3. Design and analyze of electronic circuits,
- 4. Evaluate frequency response to understand behaviour of Electronics circuits.

Module No.	Unit No.	Detailed Content	Hours
1		Diode and material science	06
	1.1	Study of various types of resistor, capacitor and inductors	
	1.2	Basic fabrication steps of passive elements.	
	1.3	PN junction Diode characteristics, small signal model	
2		Rectifier, Filters and Regulator	08
	2.1	Analysis and design of rectifier circuit with Filters (L, LC, C,CLC,CRC)	
	2.2	Concept of load and line regulation in power supply circuits.	
	2.3	Analysis and design of zener voltage regulator	
3		Transistor biasing and design	08
	3.1	Operation of BJT, FET (N-CHANNEL, P-CHANNEL) with characteristics and equation.	
	3.2	Bipolar Junction Transistor: BJT characteristics, DC/AC load line, DC analysis and design of fixed bias, collector to base bias and voltage divider bias, stability factor analysis	
	3.3	Junction Field Effect Transistor: Analysis and design of self- bias and voltage divider bias, zero temp drift biasing.	
4		Transistor modeling and Small signal analysis of amplifier	12
	4.1	Hybrid and hybrid-pi model of BJT with graphical representation.	
	4.2	Small signal model of FET with graphical representation.	
	4.3	Small signal analysis (Zi, Zo, Av and Ai) of CE, CB, and CC configurations using hybrid-pi model of BJT	
	4.4	small signal (mid-frequency) analysis of CS, CD and CG amplifiers using FET	
5		High frequency response of BJT and FET amplifiers	08
	5.1	High frequency hybrid-pi equivalent Circuits of BJT and FET, Miller effect and Miller capacitance, gain bandwidth product	
	5.2	Effects of capacitors on frequency response of single stage amplifier using BJT and FET	
	5.3	Analysis of single stage amplifiers at HF and gain bandwidth product.	

6		Design of small signal amplifiers	06
	6.1	Design of single stage RC Coupled CE amplifier.	
	6.2	Design of single stage RC Coupled CS amplifier. (USE of parameters from data sheet compulsory)	

Textbooks :

- 1. D. A. Neamen, "*Electronic Circuit Analysis and Design*," Tata McGraw Hill, 2ndEdition.
- 2. A. S. Sedra, K. C. Smith, and A. N. Chandorkar, *"Microelectronic Circuits Theory and Applications,"* International Version, OXFORD International Students, 6thEdition
- 3. R. S. Dudhe and M. Farhan, "*Electronic Devices and Circuits*," Synergy Knowledgeware, 1st Edition, 2013.

Reference Books:

- 1. Boylestad and Nashelesky, "*Electronic Devices and Circuits Theory*," Pearson Education, 11th Edition.
- 2. A. K. Maini, "Electronic Devices and Circuits," Wiley.
- 3. T. L. Floyd, "*Electronic Devices*, "Prentice Hall, 9th Edition, 2012.
- 4. A. Rockett, "Material Science of Semiconductors,", Springer, 1st Edition, 2009
- 5. A. Mottershead, "Electronic Devices and Circuits; An Introduction,"

CodeNameECC303Digital04	Practical	Tutorial	Theory	Practical	Tutorial	Total
8			0.4			
System Design			04			04

			Examination Scheme								
Subject	Subject	Theory Marks									
Code	Name	Int	Internal assessme				Practical & Oral	Oral	Total		
Couc				Avg. Of Test End So		Work					
		Test 1	Test2	1 and Test 2	Exam						
ECC303	Digital	20	20	20	80				100		
	System										
	Design										

Course Objectives:

- 1. To understand number representation and conversion between different representation in digital electronic circuits.
- 2. To analyze logic processes and implement logical operations using combinational logic circuits.
- 3. To understand characteristics of memory and their classification.
- 4. To understand concepts of sequential circuits and to analyze sequential systems in terms of state machines.
- 5. To understand concept of Programmable Devices, PLA, PAL, CPLD and FPGA and implement digital system using VHDL.
- 6. To implement combinational and sequential circuits using VHDL.

Course Outcome:

After successful completion of the course student will be able to

- 1. Develop a digital logic and apply it to solve real life problems.
- 2. Analyze, design and implement combinational logic circuits.
- 3. Classify different semiconductor memories.
- 4. Analyze, design and implement sequential logic circuits.
- 5. Analyze digital system design using PLD.
- 6. Simulate and implement combinational and sequential circuits using VHDL systems.

Module No.	Unit No.	Detailed Content	Hours
1		Number Systems and Codes	04
	1.1	Review of Number System, Binary Code, Binary Coded Decimal, Octal Code, Hexadecimal Code and their conversions, Binary Arithmetics, Gray Code	
2		Logic Gates and Combinational Logic Circuits	18
	2.1	Analog and Digital signals and systems, Logic levels, TTL and CMOS Logic families and their characteristics	
	2.2	Digital logic gates, Realization using NAND, NOR gates, Boolean Algebra, De Morgan's Theorem, SOP and POS representation, K Map up to four variables and Quine- McClusky method	
	2.3	Arithmetic Circuits: Half adder, Full adder, Half Subtractor, Full Subtractor, Serial and Parallel Addition, Carry Look ahead adder and BCD adder. Binary Multiplier, Magnitude Comparator,	
	2.4	Multiplexer and De-multiplexer: Multiplexer operations, cascading of Multiplexer, Boolean Function implementation using multiplexer and basic gates, de-multiplexer, encoder and decoder	
3		Different Types of Memory	02
		Classification and Characteristics of memory, SRAM, DRAM, ROM, PROM, EPROM and Flash memories	
4		Sequential Logic Circuits:	12
	4.1	Flip flops: RS, JK, Master slave flip flops; T & D flip flops with various triggering methods, Conversion of flip flops, Registers: SISO, SIPO, PISO, PIPO, Universal shift registers.	
	4.2	Counters: Asynchronous and Synchronous, Up/Down, MOD N, BCD	
	4.3	Applications of Sequential Circuits: Frequency division, Ring Counter, Johnson Counter. models, State transition diagram, Design of Moore and Mealy circuits-Design of Serial Adder and vending Machine	
	4.4	State Reduction Techniques: Row elimination and Implication table methods	
5		Programmable Logic Devices:	09
		Introduction : Programmable Logic Devices (PLD),	

		Programmable Logic Array (PLA), Programmable Array Logic(PAL), CPLD and FPGA, Keyboard Encoder system design using PLD	
6		VHSIC Hardware Description Language (VHDL)	03
	6.1	Data types, Structural modeling using VHDL, Attributes, Data Flow behavioral, Implementation of Priority Encoder- combinational circuit and Fibonacci Series Generator- sequential circuits using VHDL	

Textbooks :

- 1. John F. Warkerly, "Digital Design Principles and Practices", Pearson Education, Fourth Edition (2008).
- 2. R. P. Jain, "Modern Digital Electronics", Tata McGraw Hill Education, Third Edition (2003).
- 3. J. Bhaskar, "VHDL Primer", PHI, Third Edition (2009).
- 4. Volnei A. Pedroni, "Digital Electronics and Design with VHDL" Morgan Kaufmann Publisher (2008)

Reference Books:

- 1. Morris Mano / Michael D. Ciletti, "Digital Design", Pearson Education, Fourth Edition (2008).
- 2. Thomas L. Floyd, "Digital Fundamentals", Pearson Prentice Hall, Eleventh Global Edition (2015).
- 3. Mandal, "Digital Electronics Principles and Applications", McGraw Hill Education, First Edition (2010).
- 4. Stephen Brown & Zvonko Vranesic, "Fundamentals of Digital Logic Design with VHDL", Second Edition, TMH (2009).
- 5. Ronald J. Tocci, Neal S. Widmer, "Digital Systems Principles and Applications", Eighth Edition, PHI (2003)
- 6. Donald P. Leach / Albert Paul Malvino/Gautam Saha, "Digital Principles and Applications", The McGraw Hill, Seventh Edition (2011).

Subject Code	Subject Name	Teaching Scheme Credits Assigned (Hrs.)					d		
		Theory	Practic	al Tutorial	Theory	Practi	cal Tut	orial	Total
ECC304	Circuit Theory and Networks	04		@2	04		1		05
Subject	Subject			y Marks	nation Sch	eme			
Code	Name		ernal asses Test2	sment Avg. Of Test 1 and Test 2	End Sem. Exam	Term Work			Total
ECC304	Circuit Theory and Networks	20	20	20	80	25			125

@ 2 hour to be taken as tutorial classwise

Course Pre-requisite:

- Basic Electrical Engineering
- Solution to Differential Educations and Laplace Transform

Course Objectives:

- 1. To analyze the Circuits in time and frequency domain
- 2. To study network Topology, network Functions, two port network
- 3. To synthesize passive network by various methods

Course Outcome:

After successful completion of the course student will be able to

- 1. Apply their knowledge in analysing Circuits by using network theorems.
- 2. Apply the time and frequency method of analysis.
- 3. Find the various parameters of two port network.
- 4. Apply network topology for analyzing the circuit
- 5. Synthesize the network using passive elements.

Module No.	Unit No.	Detailed Content	Hours
1		Electrical circuit analysis	08
	1.1	Analysis of DC & AC Circuits: Analysis of Circuits with and without controlled sources using generalized loop and node matrix methods	
		Circuit Theorems: Superposition, Thevenin's, Norton's, maximum power transfer and reciprocity theorems	
	1.2	Magnetic circuits: Concept of Self and mutual inductances, coefficient of coupling, dot convention, equivalent circuit	
		Coupled circuit- solution using mesh analysis	
2		Graph Theory	08
	2.1	Objectives of graph theory, Linear Oriented Graphs, graph terminologies	
		Matrix representation of a graph: Incidence matrix, Circuit matrix, Cut-set matrix, reduced incident matrix, tieset matrix, f-cutset matrix.	
	2.2	Relationship between sub matrices A, B & Q.	
	2.3	KVL & KCL using matrix	
3		Time and frequency domain analysis	08
	3.1	Time domain analysis of R-L and R-C Circuits: Forced and natural response, initial and final values Solution using first order differential equation for impulse, step, ramp, exponential & sinusoidal signals	
	3.2	Time domain analysis of R-L-C Circuits: Forced and natural response, effect of damping factor. Solution using second order equation for step, ramp, exponential & sinusoidal signals.	
	3.3	Frequency domain analysis: Frequency - domain representation of R, L,C, initial value theorem & final value theorem, applications of Laplace Transform in analyzing electrical circuits	
4		Network functions	08
	4.1	Network functions for the one port and two port networks, Driving point and transfer functions, Poles and Zeros of Network functions, necessary condition for driving point functions, necessary condition for transfer functions, calculation of residues by analytical and graphical methods,	

	4.2	Time domain behavior as related to the Pole-Zero plot Stability & causality, testing for Hurwitz polynomial	
	4.2	Analysis of ladder & symmetrical lattice network	
5		Two port Networks	08
	5.1	Parameters: Open Circuits, short Circuit, Transmission and Hybrid parameters, relationship among parameters, conditions for reciprocity and symmetry	
	5.2	Interconnections of Two-Port networks T & π representation.	
	5.3	Terminated two-port networks	
6		Synthesis of RLC circuits	08
	6.1	Positive Real Functions: Concept of positive real function, testing for necessary and sufficient conditions for Positive real Functions	
	6.2	Synthesis of LC, RC & RL Circuits: properties of LC, RC & RL driving point functions, LC, RC & RL network Synthesis in Cauer-I & Cauer-II, Foster-I & Foster-II forms	

Note: Term Work should be based on Tutorials.

Textbooks :

- 1. Franklin F Kuo, "Network Analysis and Synthesis", Wiley Toppan, 2nd.ed. 1966
- 2. M E Van Valkenburg, "*Network Analysis*", Prentice-Hall of India Pvt Ltd, New Delhi, 26th Indian Reprint, 2000

Reference Books:

- 1. A Chakrabarti, "Circuit Theory", Dhanpat Rai & Co., Delhi, 6h Edition
- 2. A. Sudhakar, Shyammohan S. Palli "circuits and Networks, Tata McGraw-Hill education
- 3. Smarajit Ghosh, Network Theory Snallysis & Syntshesis, PHI learning
- 4. K.S. Suresh Kumar, Elecric circuit analysis, Pearson (2013)
- 5. D Roy Choudhury, Networks and Systems, New Age International 1998.

TUTORIALS: At least 10 tutorials covering various topics of the syllabus.

Subject Code	Subject Name	Teaching Scheme (Hrs.)				Credi	ts Assigne		
		Theory	Practic	al Tutorial	Theory	Practi	cal Tut	orial	Total
	Electronic Instrumentation & Control	04		@2	04		1		05
			Theor	Exami y Marks	nation Sch	eme			
Subject Code	Subject Name	Inte	ernal asses	v		Term	Practical	Oral	Total
Code	Name	Test 1	Test2	Avg. Of Test 1 and Test 2	End Sem. Exam	Work	& Oral	Urai	Totai
ECC305	Electronic Instrumentation & Control	20	20	20	80	25			125

@ 2 hour to be taken as tutorial classwise

Course Pre-requisite:

• Basic Electrical Engineering

Course Objectives:

- 1. To provide basic knowledge about the various sensors and data acquisition systems applied in Wireless sensor network.
- 2. To provide fundamental concepts of control system such as mathematical modeling, time response and frequency response.
- 3. To develop concepts of stability and its assessment criteria.

Course Outcome:

After successful completion of the course student will be able to

- 1. Students will be able to explain principle of operation for various sensors.
- 2. Students will be able to describe functional blocks of data acquisition system.
- 3. Students will be able to find transfer functions for given system.
- 4. Students will be able to calculate time domain and frequency domain parameter for given system
- 5. Students will be able to predict stability of given system using appropriate criteria.

Module No.	Unit No.	Detailed Content	Hours
1		Principle of Measurement, Testing and Measuring instruments	07
	1.1	Introduction to Basic instruments: Components of generalized measurement system Concept of accuracy, precision, linearity, sensitivity, resolution, hysteresis, calibration.	
	1.2	Measurement of Resistance: Kelvin's double bridge, Wheatstone bridge and Mega ohm bridge	
		Measurement of Inductance: Maxwell bridge and Hey bridge	
		Measurement of Capacitance: Schering bridge	
		Q-Meter: Operating principle and applications	
		Energy and power meters: Working of energy and power meter	
2		Sensors and Transducers	08
	2.1	Basics of sensors and Transducers-Active and passive transducers, characteristics and selection criteria of transducers, working principle of Eddy-current sensors, Pizoelectric transducers, photoelectric and photovoltaic sensors, capacitive sensors	
	2.2	Displacement and pressure- Potentiometers, pressure gauges, linear Variable differential transformers(LVDT) for measurement of pressure and displacement strain gauges	
	2.3	Temperature Transducers- Resistance temperature detectors(RTD). Thermistors and thermocouples , their ranges and applications	
3		Telemetry and Data Acquisition System	08
	3.1	Introduction and characteristics, Landline Telemetry, Radio Telemetry Types of Multiplexing Systems,	
	3.2	Data Acquisition: Components of Analog and Digital Data Acquisition System,	
	3.3	Uses of Data Acquisition System, Use of recorders in Digital systems, Modern Digital Data Acquisition System.	
4		Introduction to control system Analysis	07

	4.1 4.2	Introduction: Open and closed loop systems, example of control systems Modelling: Modelling, Transfer function model of electrical systems, Block diagram reduction techniques and Signal flow graph	
	4.3	Dynamic Response: Standard test signals, transient and steady state behaviour of first and second order systems, steady state errors in feedback control systems and their types	
5		Stability Analysis in Time Domain	08
	5.1	Concept of stability: Routh and Hurwitz stability criterion	
	5.2	Root locus Analysis: Root locus concept, general rules for constructing root-locus ,root locus analysis of control system, concept of design of lag and lead compensator	
6		Stability Analysis in frequency domain	10
	6.1	Introduction: Frequency domain specification, Relationship between time and frequency domain specification of system, stability margins	
	6.2	Bode Plot: Magnitude and phase plot, Method of plotting Bode plot,Stability margins and analysis using bode plot. Frequency response analysis of RC,RL,RLC circuits	
	6.3	Nyquist Criterion: Concept of Polar plot and Nyquist plot, Nyquist stability criterion ,gain and phase margin	

Note: Term Work should be based on Tutorials.

Textbooks :

- 1. A.K. Sawhney, "Electrical & Electronic Measurement & Instrumentation" DRS . India
- 2. M.M.S. Anand, "Electronic Instruments and instrumentation Technology".
- 3. H.S.Kalsi, "Electronic Instrumentation"-TMH, 2nd Edition.
- 4. Nagrath, M.Gopal, "Control System Engineering", Tata McGraw Hill.
- 5. K.Ogata, "Modern Control Engineering, Pearson Education", IIIrd edition.

Reference Books:

- 1. Helfrick&Copper, "Modern Electronic Instrumentation & Measuring Techniques" PHI
- 2. W.D. Cooper, "Electronic Instrumentation And Measuring Techniques" PHI
- 3. Benjamin C.Kuo, "Automatic Control Systems, Eearson education", VIIth edition

- 4. Rangan C. S., Sarma G. R. and Mani V. S. V., "Instrumentation Devices And Systems", Tata McGraw-Hill, 2nd Ed., 2004.
- 5. Bell David A."*Electronic Instrumentation and Measurements*", PHI Pearson Education, 2006.
- 6. Madan Gopal, "Control Systems Principles and Design", Tata McGraw hill, 7th edition, 1997.
- 7. Normon, "Control System Engineering", John Wiley & sons, 3rd edition.

Subject Code	Subject Name	Teaching Scheme (Hrs.)			Credits Assigned			
		Theory	Practical	Tutorial	Theory	TW/Pracs	Tutorial	Total
ECL301	Electronic Devices & Circuits-I Laboratory		02			1		1

Subject Code	Subject Name	Examination Scheme									
		Theory Marks									
		Internal assessment			End Sem.	Term Work	Practical & Oral	Oral	Total		
		Test 1	Test2	Avg. Of Test 1 and Test 2	End Sem. Exam	Work	& Oral	Ulai	Totai		
ECL301	Electronic Devices & Circuits-I Laboratory					25	25		50		

Laboratory plan

Maximum of 8 practicals including minimum 2 simulations should be conducted based on following topics

- Study of different measuring instruments such as CRO, Function Generator, Multimeter, and Power Supply. (Compulsory)
- Filter circuits
- Biasing of BJT and FET
- Frequency response
- Zener regulator
- Single stage amplifiers

Minimum One project based on:

- Design of single stage CE and CS amplifier
- Design of filter and regulator circuits
- Design of power supply
- Any other relevant topic based on syllabus

Note : Small project should be considered as a part of term-work.

Term Work:

At least 08 Experiments including 02 simulations covering entire syllabus must be given during the "**Laboratory session batch wise**". Computation/simulation based experiments are also encouraged. The experiments should be students centric and attempt should be made to make experiments more meaningful, interesting and innovative. Application oriented one mini-project can be conducted for maximum batch of four students.

Term work assessment must be based on the overall performance of the student with every experiments/tutorials and mini-projects are graded from time to time. The grades will be converted to marks as per "Choice Based Credit and Grading System" manual and should be added and averaged. Based on above scheme grading and term work assessment should be done. The practical and oral examination will be based on entire syllabus.

Subject Code	Subject Name	Те	aching Scher (Hrs.)	ne	Credits Assigned					
		Theory	Practical	Tutorial	Theory	TW/Pracs	Tutorial	Total		
ECL302	Digital System Design Laboratory		02			1	-	1		

Subject Code	Subject Name	Examination Scheme									
		Theory Marks									
		Internal assessment			End Som	Term Work	Practical & Oral	Oral	Total		
		Test 1	Test2	Avg. Of Test 1 and Test 2	End Sem. Work	& Oral	Ulai	IUtal			
ECL302	Digital System Design Laboratory					25	25		50		

Laboratory plan

Maximum of 8 practicals including minimum 2 simulations should be conducted.

Suggested list of experiments:

- 1. Verify different logic gates.
- 2. Simplification of Boolean functions.
- 3. Verify Universal gates NAND and NOR and design EXOR and EXNOR gates using Universal gates.
- 4. Implement Half adder, Full adder, Half subtractor and Full subtractor circuits.
- 5. Implement BCD adder using four bit binary adder IC-7483.
- 6. Flip flops conversion JK to D, JK to T and D to TFF.
- 7. Implement logic equations using Multiplexer.
- 8. Design synchronous MOD N counter using IC-7490.
- 9. Verify encoder and decoder operations.
- 10. Implement digital circuits to perform binary to gray and gray to binary operations.
- 11. Verify truth table of different types of flip flops.
- 12. Verify different counter operations.
- 13.Write VHDL simulation code for different logic gates.
- 14. Write VHDL simulation code for combinational and sequential circuits
- 15.Write VHDL simulation code for 4:1 Multiplexer, 2 line to 4 line binary decoder

Minimum One project

Suggested list of Mini Projects:

- 1. Design Clock pulse generator.
- 2. Design Clap operated remote control for Fan.
- 3. Design BCD counter and show operation on Seven Segment Display.
- 4. Design digital stop watch.
- 5. Write VHDL code to implement traffic light controller.
- 6. Design water level indicator for overhead water tank.
- 7. Design frequency divider circuit.
- 8. Design switch debounce circuit.
- 9. Design sequence generator circuit.
- 10. Design sequence detector circuit.
- 11. Design Even/Odd parity generator/checker circuit.
- 12. Design simple LED flasher circuit.
- 13. Design digital dice.
- 14. Design fastest finger first indicator.
- 15. Design Toggle switch using TFF.

Note : Small project should be considered as a part of term-work.

Term Work:

At least 08 Experiments including 02 simulations covering entire syllabus must be given during the "Laboratory session batch wise". Computation/simulation based experiments are also encouraged. The experiments should be students centric and attempt should be made to make experiments more meaningful, interesting and innovative. Application oriented one mini-project can be conducted for maximum batch of four students.

Term work assessment must be based on the overall performance of the student with every experiments/tutorials and mini-projects are graded from time to time. The grades will be converted to marks as per "Choice Based Credit and Grading System" manual and should be added and averaged. Based on above scheme grading and term work assessment should be done. The practical and oral examination will be based on entire syllabus.

Subject Code	Subject Name	Teaching Scheme (Hrs.)Theory Practical Tutorial			Credits Assigned					
					Theory	TW/Pracs	Tutorial	Total		
ECL303	OOP using		02			1		1		
	JAVA									
	laboratory									

Subject Code	Subject Name	Examination Scheme									
		Theory Marks									
		Inte	ernal ass	essment	End Sem.	Term Work	Practical & Oral	Oral	Total		
		Test 1	Test2	Avg. Of Test 1 and Test 2	End Sem. Exam						
ECL303	OOP using					25	25		50		
	JAVA										
	laboratory										

Course Pre-requisites:

- Fundamentals of C-Programming
- Control Structures
- Arrays and String

Course Objectives:

- 1. To understand Object Oriented Programming and its principles.
- 2. To describe & explain keywords and Data types.
- 3. Able to implement Methods, Constructors, Arrays, Multithreding and Applet
- **4.** To help students to understand how to use a programming language to resolve problems.

Course Outcomes:

- 1. Students will be able to code a program using JAVA constructs.
- 2. Students will be able to understand fundamental features of an object oriented language: object classes and interfaces, exceptions and libraries of object collections.
- 3. Students will be able to develop a program that efficiently implements the algorithm for given tasks.
- **4.** Students will be able to utilize the knowledge acquired in this course to develop higher level algorithms.

Module No.	Unit No.	Detailed Content	Hours				
1		Fundamental Concepts of Object Oriented Programming	06				
	1.1	Introduction to Object-Oriented Programming					
	1.2	Classes, Objects, Creating Classes and Objects,					
		Principles of OOP: Abstraction, Encapsulation, Inheritance, Polymorphism					
	1.3	Differences And Similarity Between C and Java					
2		Fundamental Of Java Programming	08				
	2.1	Features of Java, JDK Environment & Tools, Structure of Java Program					
	2.2	Java Keywords, Super Keyword, Final Keyword, Abstract Class					
	2.3	Data Types, Variables, Operators, Expressions					
	2.4	Input Output Using Scanner Class					
	2.5	Exception Handling, Object-Oriented Containers					
3		Method, Constructors, Destructors And Arrays					
	3.1	Passing and Returning Parameters to Methods					
	3.2	Constructor and Types, Destructor					
	3.3	Arrays and Types: Create, One Dimensional Arrays, Two Dimensional Array, Multidimensional Array, String Array					
4		Inheritance, Interface And Package	04				
	4.1	Types of Inheritance: Single, Multilevel, Hierarchical					
	4.2	Method Overloading and Method Overriding					
	4.3	Interface					
	4.4	Packages					
5		Multithreading And Applet	04				
	5.1	Life Cycle Of Thread					
	5.2	Priority In Multithreading					
	5.3	Applet Life Cycle					
	5.4	Creating Applet, Applet Tag					

Textbooks :

- **1.** Herbert Schidt, "*The Complete Reference*", Tata McGraw-Hill Publishing Company Limited, Ninth Edition
- **2.** D.T. Editorial Services ,"Java 8 Programming Black Book", Dreamtech Press, Edition: 2015
- 3. Yashwant Kanitkar,"Let Us Java", BPB Publications; 2nd Edition edition.

Reference Books:

- 1. Java: How to Program, 8/e, Dietal, Dietal, PHI
- 2. Grady Booch, James Rumbaugh, Ivar Jacobson, "The Unified Modeling Languageser Guide", Pearson Education
- 3. Sachin Malhotra, Saurabh Chaudhary "Programming in Java", Oxford University Press, 2010

Software Tools:

- 1. Raptor-Flowchart Simulation: http://raptor.martincarlisle.com/
- 2. Eclipse: <u>https://eclipse.org/</u>
- 3. Netbeans: https://netbeans.org/downloads/
- 4. CodeBlock: http://www.codeblocks.org/
- 5. J-Edit/J-Editor/Blue J

Online Repository:

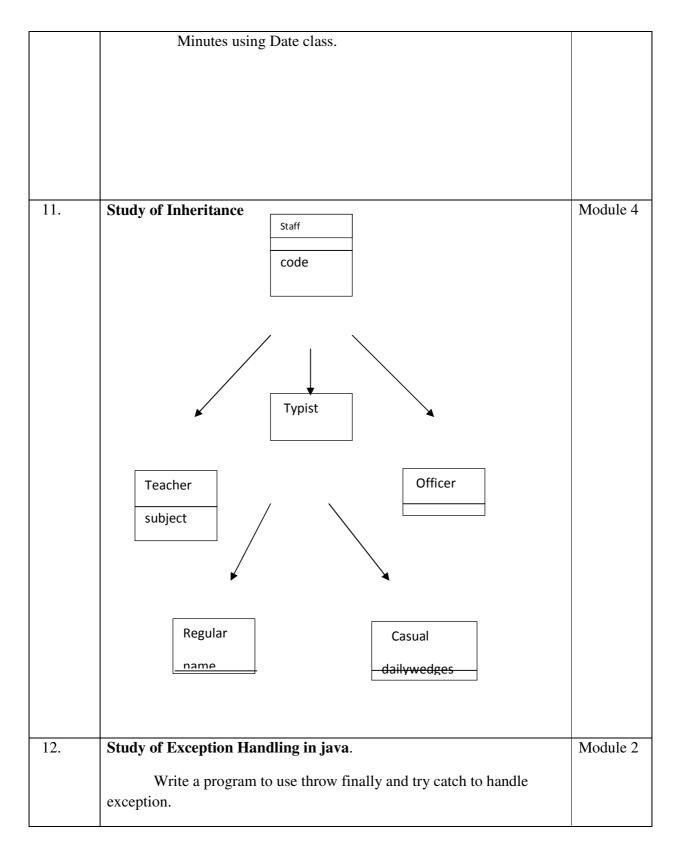
- 1. Google Drive
- 2. GitHub
- 3. Code Guru

Laboratory plan

Maximum of 8 practicals including minimum 2 simulations should be conducted based on following topics

Section	Experiment Name	Module
1.	Write a program using command line argumentin java.	Module 1
	• Echoing Command-Line Arguments.	
	• Parsing Numeric Command-Line arguments.	
2.	Study of simple java programs	Module 1
	• WAP to calculate area & circumference of circle	
	• WAP to swap given two strings	
	• WAP to separate out digits of a number	
	• WAP to convert temperature from Fahrenheit to Celsius	
	• WAP to find a square , squarroot, and Cube of a given no. using abstraction	
3.	Study of different operators in java	Module 1
	• WAP to compare two numbers.	
	• WAP to print truth table for java logical operators	
	• WAP to read the number & shift left & right by 3 bits.	
4.	Write a program for various ways of accepting data through	Module 2
	keyboard & display its content.	
	Read through DataInputstream.	
	Read input through Scanner.	
	• Read input through BufferedReader.	
5.	Study of Arrays	Module 3
	Write a program for addition, subtraction and	
	multiplication of two matrices.	
6.	Study of Objects and Classes	Module 3
	 Define a class to represent a bank account. Include the following members: Data: 	
	name of the depositor	
	account number	

	type of account	
	balance amount in the account	
	Methods:	
	1.to assign initial values	
	2.to deposit an amount	
	3.to withdraw an amount after checking balance.	
	4.to display the name & balance	
	• WAP using this keyword	
7.	Study of Strings.	Module 2
	Accept the two strings from user & do the following operations	
	convert to lowercase	
	• convert to uppercase	
	Replace all appearance of one character by another	
	Compare two stringsDerive the substring of a string	
	 Derive the substitution of a character in a string 	
	 Calculate the length of a string 	
	• Derive the nth character of a string	
8.	WAP to implement following constructors	Module 3
	Default constructor	
	Parameterized constructor	
9.	Study of Interface.	Module 4
	Create an interface Area & implement the same in different classes	
	Rectangle, circle, triangle.	
10.	Study of utility package	Module 4
	 WAP to generate a year using random class and check whether it is leap or not. Write a program to display current date. Also display Time in hours & 	
		J



13.	Study of Multithreading.	Module 5
	WAP to illustrate function yield(), isAlive(), sleep(), join(). Create three threads as P,Q,R. Thread P has maximum priority, thread Q has minimum priority, thread R has normal priority.	
14.	Study graphics using applet.	Module 5
	WAP to draw all geometric shapes and fill them with different colors.	

Minimum One project Suggested list of mini projects

- 1. Inventory Control System
- 2. Develop Calculator
- 3. Develop Editor (Example: Notepad)
- 4. Devlop Multimedia App to teach primary students (Sahpes, Colors, etc.)

5. Create an audio or video applet or swing based application with play, pause and stop options.

Note : Small project should be considered as a part of term-work.

Term Work:

At least **10** experiments covering entire syllabus should be set to have well predefined inference and conclusion.

The experiments should be students centric and attempt should be made to make experiments more meaningful, interesting and innovative. Application oriented one mini-project can be conducted for maximum batch of four students.

Term work assessment must be based on the overall performance of the student with every experiments/tutorials and mini-projects are graded from time to time. The grades will be converted to marks as per "Choice Based Credit and Grading System" manual and should be added and averaged. Based on above scheme grading and term work assessment should be done. The practical and oral examination will be based on entire syllabus.

Students are encourages to share their experiments/mini project codes on online repository.

Practical from any 10 sections out of 14 sections is compulsory . Practical exam slip should cover all at least 10 sections.

Subject Code	Subject Name	Teaching Scheme (Hrs.)Credits Assigned					d		
		Theory	Practic	al Tutorial	Theory	Practi	cal Tuto	rial	Total
ECC401	Applied Mathematics- IV	04		@2	04		01		05
				Exami	nation Sch	eme			
Subject	Subject			y Marks	-				
Code	Name	Int	ernal asses			Term	Practical	Oral	Total
Coue		Test 1	Test2	ing. Of fest	End Sem. Exam	Work	& Oral	01u	Iotai
ECC401	Applied Mathematics- IV	20	20	20	80	25			125

@2 hour to be taken as tutorial classwise

Course Pre-requisite:

- Applied Mathematics I
- Applied Mathematics II
- Applied Mathematics III

Course Objectives:

- 1. To build the strong foundation in Mathematics of students needed for the field of Electronics and Telecommunication Engineering
- 2. To provide students with mathematics fundamentals necessary to formulate, solve and analyses complex engineering problems.
- 3. To prepare student to apply reasoning informed by the contextual knowledge to engineering practice.
- 4. To prepare students to work as part of teams on multi-disciplinary projects

Course Outcome:

After successful completion of the course student will be able to

- 1. Demonstrate basic knowledge of Calculus of variation, Vector Spaces, Matrix Theory, Random Variables, Probability Distributions, Correlation and Complex Integration.
- 2. Demonstrate an ability to identify and Model the problems in the field of Electronics and Telecommunication and solve it.
- 3. Apply the application of Mathematics in Telecommunication Engineering.

Module No.	Unit No.	Detailed Content	Hours
1		Calculus of Variation:	06
	1.1	Euler's Langrange equation, solution of Euler's Langrange equation (only results for different cases for Function) independent of a variable, independent of another variable, independent of differentiation of a variable and independent of both variables	
	1.2	Isoperimetric problems, several dependent variables	
	1.3	Functions involving higher order derivatives: Rayleigh-Ritz method	
2		Linear Algebra: Vector Spaces	06
	2.1	Vectors in n-dimensional vector space: properties, dot product, cross product, norm and distance properties in n-dimensional vector space.	
	2.2	Vector spaces over real field, properties of vector spaces over real field, subspaces	
	2.3	The Cauchy-Schwarz inequality, Orthogonal Subspaces, Gram-Schmidt process	
3		Linear Algebra: Matrix Theory	10
	3.1	Characteristic equation, Eigen values and Eigen vectors, properties of Eigen values and Eigen vectors.	
	3.2	Cayley-Hamilton theorem (without proof), examples based on verification of Cayley- Hamilton theorem.	
	3.3	Similarity of matrices, Diagonalisation of matrices.	
	3.4	Functions of square matrix, derogatory and non-derogatory matrices.	
4		Probability	10
	4.1	Baye's Theorem (without proof)	
	4.2	Random variable: Probability distribution for discrete and continuous random variables, Density function and distribution function, expectation, variance.	
	4.3	Moments, Moment Generating Function.	

	4.4	Probability distribution: Binomial distribution, Poisson & normal distribution (For detailed study)	
5		Correlation	04
	5.1	Karl Pearson's coefficient of correlation, Covariance, Spearman's Rank correlation,	
	5.2	Lines of Regression.	
6		Complex integration	12
	6.1	Complex Integration:Line Integral, Cauchy's Integral theorem for simply connected regions, Cauchy's Integral formula.	
	6.2	Taylor's and Laurent's Series	
	6.3	Zeros, singularities, poles of f(z), residues, Cauchy's Residue theorem.	
	6.4	Applications of Residue theorem to evaluate real Integrals of different types.	

Note: Term Work should be based on Tutorials.

Textbooks :

- 1. H.K. Das, "Advanced engineering mathematics", S. Chand, 2008
- 2. A. Datta, "Mathematical Methods in Science and Engineering", 2012
- 3. B.S. Grewal, "Higher Engineering Mathematics", Khanna Publication
- 4. P.N.Wartilar&J.N.Wartikar, "A Text Book of Applied Mathematics" Vol. I & II, Vidyarthi Griha Prakashan, Pune

Reference Books:

- 1. B. V. Ramana, "Higher Engineering Mathematics", Tata Mc-Graw Hill Publication
- 2. Wylie and Barret, "Advanced Engineering Mathematics", Tata Mc-Graw Hill 6th Edition
- 3. Erwin Kreysizg, "Advanced Engineering Mathematics", John Wiley & Sons, Inc
- 4. Seymour Lipschutz "Beginning Linear Algebra" Schaum's outline series, Mc-Graw Hill Publication
- 5. SeymourLipschutz "Probability" Schaum's outline series, Mc-Graw Hill Publication

Subject Code	Subject Name	Teaching Scheme (Hrs.)								ssigned	
		Theory	Theory Practical Tutorial			Practical	Tutorial	Total			
ECC402	Electronic Devices & Circuits-II	04			04			04			

		Examination Scheme										
Subject	Subject		The			Oral						
Subject Code	Subject Name	In	Internal assessment				Term	Practical	Total			
Coue		Test 1	Test2	TI'S OF LOSU	End Sem. Exam		& Oral		I Utai			
ECC402	Electronic Devices & Circuits-II	20	20	20	80				100			

Course Pre-requisite:

• Electronic Devices & Circuits-I

Course Objectives:

- 1. To understand the operation of the various bias circuits of MOSFET and Analyze and design MOSFET bias circuits.
- 2. To understand the operation and design of multistage amplifier for a given specification.
- 3. To understand the operation and design of transformer coupled various types of power amplifier circuits.
- 4. To understand the effects of negative feedback on amplifier circuits.
- 5. To analyze the different RC and LC oscillator circuits to determine the frequency of oscillation.

Course Outcome:

After successful completion of the course student will be able to

- 1. Design and analyse the basic operations of MOSFET.
- 2. Know about the multistage amplifier using BJT and FET in various configuration to determine frequency response and concept of voltage gain.
- 3. Know about different power amplifier circuits, their design and use in electronics and communication circuits.
- 4. Know the concept of feedback amplifier and their characteristics.
- 5. Design the different oscillator circuits for various frequencies

Module No.	Unit No.	Detailed Content	Hours
1		Introduction to MOSFET	08
	1.1	MOSFET - Symbol, Types of MOSFET - Depletion and Enhancement type MOSFET (N channel and P channel),	
	1.2	Construction, Operation, and V-I characteristics of MOSFET	
	1.3	MOSFET biasing - Types of Depletion & enhancement MOSFET biasing,	
	1.4	MOSFET as amplifier	
2		Introduction of Multistage amplifiers	06
	2.1	RC coupled, transformer coupled, direct coupled,	
	2.2	Low and high frequency considerations of cascade amplifier, cascode amplifier (CE-CB), Darlington pair amplifier.	
3		Design of Multistage amplifiers	10
		Analysis and design considerations of multistage amplifiers (CE-CE, CS-CS, CS-CE,), effect of source and load resistance	
4		Large signal amplifiers	08
	4.1	Harmonic distortion and power efficiency of Class A, B, AB, and C amplifiers	
	4.2	Design of Class A, Class B, and Push-Pull Power amplifier design.	
	4.3	Thermal considerations and design selection of heat sinks.	•
5		Feedback amplifiers	08
	5.1	Feedback concept, ideal feedback amplifier, classification of feedbacks, Various topologies	
	5.2	Analysis and design of different types of negative feedback.	
6		Oscillators	08
	6.1	Principle of oscillation, RC oscillator, twin T oscillator]
	6.2	Oscillator with LC feedback. Colpitts oscillator, Hartley oscillator, Crystal controlled oscillator.	
	6.3	Design of different oscillator circuits.	1

Textbooks :

- 1. D. A. Neamen, "*Electronic Circuit Analysis and Design*," Tata McGraw Hill, 2ndEdition.
- 2. R. L. Boylestad, "Electronic Devices and Circuit Theory," Pearson, 11thEdition.
- 3. T. F. Bogart, "Electronic Devices And Circuit," Merrill, 6thEdition.
- 4. R. S. Dudhe and M. Farhan, "Electronic Devices and Circuits," Synergy Knowledgeware, 1st Edition

Reference Books:

- 1. Salivahanan, N. Suresh Kumar, "*Electronic Devices and Circuits*," Tata McGraw Hill, 3rdEdition
- 2. J. Millman, Christos CHalkias, and Satyabratatajit, Millman's, "*Electronic Devices and Circuits*," McGrawHill, 3rdEdition
- 3. Muhammad H. Rashid, "Microelectronics Circuits Analysis and Design," Cengage Learning, 2ndEdition.

Subject Code	Subject Name	Teaching Scheme (Hrs.)			Credits Assigned				
		Theory	Practical	Tutorial	Theory	Practical	Tutorial	Total	
ECC403	Linear Integrated Circuits	04			04			04	

			Examination Scheme										
Ch-io of	Subject		The	ory Marks									
Subject Code	Subject Name	In	Internal assessment			Term	Practical	Oral	Total				
Coue		Test 1	Test2	Avg. Of Test 1 and Test 2	End Sem. Exam	Work	& Oral	Ulai	Tuai				
ECC403	Linear Integrated Circuits	20	20	20	80				100				

Course Pre-requisite:

- Basic Electrical Engineering
- Electronic Devices & Circuits-I

Course Objectives:

- 1. To understand the concepts, working principles and key applications of linear integrated circuits.
- 2. To perform analysis of circuits based on linear integrated circuits.
- 3. To design circuits and systems for particular applications using linear integrated circuits.

Course Outcome:

After successful completion of the course student will be able to

- 1. Understand the fundamentals and areas of applications for the integrated circuits.
- 2. Analyze important types of integrated circuits.
- 3. Demonstrate the ability to design practical circuits that perform the desired operations.
- 4. Understand the differences between theoretical, practical & simulated results in integrated circuits.
- 5. Select the appropriate integrated circuit modules to build a given application.

Module No.	Unit No.	Detailed Content	Hours
1		Introduction to operational amplifiers	08
	1.1	Analysis of differential amplifier circuit configurations using FETs, Effect of Swamping resistor, Current sources using FETs, Widlar current source, Wilson current source, Voltage sources and references, DC level shifters.	
	1.2	Ideal & Practical Operational Amplifiers, Operational amplifier characteristics, Operational amplifier parameters, Operational amplifier open loop and closed loop configurations.	
2		Applications of Operational Amplifier	08
	2.1	Amplifiers: Inverting, non-inverting, buffer, summing & difference amplifiers, integrator & differentiator (ideal & practical), current amplifier, instrumentation amplifier, log and antilog amplifiers	
	2.2	Converters: Current to voltage converters, voltage to current converters, voltage to frequency converter, frequency to voltage converter.	
	2.3	Active Filters: Second order active low pass, high pass, band pass and band reject filters, Introduction to switch capacitor filters.	
	2.4	Sine Wave Oscillators: RC phase shift oscillator, Wien bridge oscillator.	
3		Non-Linear Applications of Operational Amplifier	08
	3.1	Comparators: Inverting comparator, non-inverting comparator, zero crossing detector, window detector, peak detector, sample & hold circuits.	
	3.2	Schmitt Triggers: Inverting Schmitt trigger, non-inverting Schmitt trigger.	
	3.3	Waveform Generators: Square wave generator and triangular wave generator.	
	3.4	Precision Rectifiers: Half wave and full wave precision rectifiers.	
4		Analog to Digital and Digital to Analog Convertors	08
	4.1	Performance specifications of ADC, single ramp ADC, ADC using DAC, dual slope ADC, successive approximation ADC.	
	4.2	Performance specifications of DAC, binary weighted resistor DAC, R/2R ladder DAC, inverted R/2R ladder DAC.	
5		Special Purpose Integrated Circuits	08
	5.1	Functional block diagram and working of IC 555, design of astable and monostable multivibrator using IC 555, application	

	5.2	of IC 555 as pulse position modulator, pulse width modulator and Schmitt Trigger. Functional block diagram and working of VCO IC 566 and application as frequency modulator, Functional block diagram and working of PLL IC 565 and application as FSK Demodulator, Functional block diagram and working of multiplier IC 534andapplication as a phase detector, Functional block diagram and working of waveform generator XR 2206 and application as sinusoidal FSK generator.	
6		Voltage Regulators	08
	6.1		
	6.1	Functional block diagram, working and design of three terminal fixed (78XX, 79XX series) and three terminal adjustable (LM 317, LM 337) voltage regulators.	

Textbooks :

- 1. Ramakant A. Gayakwad, "Op-Amps and Linear Integrated Circuits", Pearson Prentice Hall, 4th Edition.
- 2. K. R. Botkar, "Integrated Circuits", Khanna Publishers (2004)
- 3. D. Roy Choudhury and S. B. Jain, "*Linear Integrated Circuits*", New Age International Publishers, 4th Edition.

Reference Books:

- 1. Sergio Franco, "Design with operational amplifiers and analog integrated circuits", Tata McGraw Hill, 3rd Edition.
- 2. David A. Bell, "*Operation Amplifiers and Linear Integrated Circuits*", Oxford University Press, Indian Edition.
- 3. R. F. Coughlin and F. F. Driscoll, "Operation Amplifiers and Linear Integrated Circuits", Prentice Hall, 6th Edition.
- 4. "J. Millman, Christos CHalkias, and Satyabratatajit, Millman's, "Electronic Devices and Circuits," McGrawHill, 3rdEdition".

Subject Code	Subject Name	T	eaching So (Hrs.		Credits Assigned				
		Theory	Practic	al Tutorial	Theory	Practi	cal Tute	Tutorial	
ECC404	Signals and Systems	04		2@	04		0	1	05
					nation Sch	eme			
Subject Code	Subject Name	Inte	rnal asse	ry Marks ssment		Term	Practical	Oral	Total
couc	Tunne	Test 1	Test2	ITTE OF TOST	End Sem. Exam	Work	& Oral		
ECC404	Signals and Systems	20	20	20	80	25			125

@2 hour to be taken as tutorial classwise

Course Pre-requisite:

- Applied Maths-III
- Circuit Theory and Networks

Course Objectives:

- 1. To introduce students the concept and theory of signals and systems needed in electronics and telecommunication engineering fields.
- **2.** To introduce students to the basic idea of signal and system analysis and its characterization in time and frequency domain

Course Outcome:

After successful completion of the course student will be able to

- 1. Understand about various types of signals and systems, classify them, analyze them, and perform various operations on them,
- 2. Understand use of transforms in analysis of signals and system in continuous and discrete time domain.
- 3. Observe the effect of various properties and operations of signals and systems.
- 4. Evaluate the time and frequency response of Continuous and Discrete time systems which are useful to understand the behaviour of electronic circuits and communication systems.

Module No.	Unit No.	Detailed Content	Hours
1		Introduction to signals and systems	08
	1.1	Introduction to signals: Definition, sampling theorem, sampling of continuous time signals, elementary signals: exponential, sine, step, impulse, ramp, rectangular, triangular, signum, sinc, operations on signals,	
	1.2	Classification of signals: Continuous and discrete time, deterministic and non-deterministic, periodic and aperiodic, symmetric (even) and asymmetric (odd), energy and power, causal and anti-causal signal, Case study of different signals from communication and biomedical field	
	1.3	Introduction to systems: Definition, Classification of systems: Static and dynamic, time variant and time invariant, linear and nonlinear, causal and non-causal, stable and unstable systems., communication and control system as examples	
2		Time domain analysis of continuous time and discrete time systems	08
	2.1	Representation of systems using differential /difference equation, Impulse, step and exponential response, system stability	
	2.2	Use of convolution integral and convolution sum for analysis of LTI systems, properties of convolution integral/sum, impulse response of interconnected systems	
	2.3	Correlation and spectral Density: auto-correlation, cross correlation, analogy between correlation and convolution, energy spectral density, power spectral density, relation of ESD,PSD with auto-correlation	
3		Frequency domain analysis of continuous and discrete signals:	10
	3.1	Review of Fourier series: Trigonometric and exponential Fourier series representation of signals, Gibbs phenomenon, Discrete Time Fourier Series, properties, analogy between Continuous Time Fourier Series (CTFS) and Discrete Time Fourier Series (DTFS).	
	3.2	Fourier Transform (FT): Fourier Transform and Inverse Fourier Transform on periodic and non-periodic signals, limitations of CT/DT Fourier Transform and need for Laplace/Z Transform.	
	3.3	Overview of Laplace Transform: Need of Laplace Transform, review of unilateral and bilateral Laplace	

	1	Τ	
		Transform, properties, inverse of Laplace Transform, concept	
		of Region of Convergence (ROC), poles and zeros, relation	
		between continuous time Fourier Transform and Laplace	
		Transform.	
4		Z-Transform	08
	4.1	Need of Z-Transform, definition of unilateral and bilateral Z-	
		Transform, Z-Transform of finite and infinite duration	
		sequences, properties, Inverse Z-Transform, relation between	
		discrete time Fourier Transform and Z-Transform, Z-	
		Transform of standard signals, ROC for ZT, plotting poles and	
		zeros of transfer function.	
	4.2	Analysis of discrete time LTI systems using Z-Transform:	
		Transfer Function, causality and stability of systems,	
		frequency response (impulse and step), relation between	
		Laplace Transform and Z–Transform.	
5		State Space Analysis and Realization Structures	08
	5.1	State Variable Analysis: Introduction to the notion of 'state',	00
	5.1	systematic procedure for determining state equations, solution	
		of state equations using Laplace transform, definition of	
		exp(A) where A is a matrix, time domain solution of state	
		equations.	
		equations.	
	5.2	Systems with finite duration and infinite duration, impulse	
		response, recursive and non-recursive discrete time system,	
		realization structures: direct form–I, direct form–II, Transpose,	
		cascade, and parallel forms.	
6		Applications of Signals and Systems	06
v	6.1	Signal Processing Applications: Speech and Audio	
		Processing, Multimedia (image & video) processing,	
		Underwater acoustic signal processing, Biological signal	
		analysis	
	6.2	Communication and Control System Application: Modulation	
	0.2	• • • • • • • • • • • • • • • • • • • •	
		(Analog and Digital) process, Feedback/Feedforward Control	
		system	

Textbooks :

- 1. NagoorKani, "Signals and Systems", Tata McGraw Hill, Third Edition, 2011.
- 2. B.P. Lathi, "Principles of Linear Systems and Signals", Oxford, Second Edition, 2010.
- 3. S. L. Nalbalwar, A. M. Kulkarni and S. P. Sheth, "*Signals and Systems*", Synergy Knowledgeware, 2016.
- 4. Simon Haykin and Barry Van Veen, "Signals and Sytems", John Wiley and Sons, Second Edition, 2004.

Reference Books:

- 1. Hwei. P Hsu, "Signals and Systems", Tata McGraw Hill, Third edition, 2010
- 2. V. Krishnaveni and A.Rajeshwari, "Signals and Systems", Wiley-India, First Edition 2012.
- 3. NarayanaIyer, "Signals and Systems", Cenage Learning, First Edition 2011.
- 4. Michael J Roberts, "Fundamentals of Signals and systems", Tata McGraw Hill, special Indian Economy edition, 2009.
- 5. Rodger E Ziemer, William H. Tranter and D. Ronald Fannin, "Signals and Systems", Pearson Education, Fourth Edition 2009.
- 6. Alan V. Oppenhiem, Alan S. Willsky and S. Hamid Nawab, "Signals and Systems", Prentice-Hall of India, Second Edition, 2002.

Subject Code	Subject Name	Teaching Scheme (Hrs.)			Credits Assigned					
		Theory	Practical	Tutorial	Theory	Practical	Tutorial	Total		
	Principles of Communication Engineering	04			04			04		

	Subject Name	Examination Scheme									
Subject Code		Theory Marks									
		In	ternal ass	sessment		Term	Practical	Oral	Total		
		Test 1	Test2	Avg. Of Test 1 and Test 2	Enu Sem.	Work	& Oral				
	Principles of Communication Engineering	20	20	20	80				100		

Course Pre-requisite:

- Applied Maths III
- Electronic Devices and Circuits I

Course Objectives:

- 1. To introduce students to various modulation and demodulation techniques of analog communication.
- 2. To analyze different parameters of analog communication techniques.
- 3. To study pulse modulation and demodulation.

Course Outcome:

After successful completion of the course student will be able to

- 1. Use different modulation and demodulation techniques used in analog communication
- 2. Identify and solve basic communication problems
- 3. Analyze transmitter and receiver circuits
- 4. Compare and contrast design issues, advantages, disadvantages and limitations of analog communication systems

Module No.	Unit No.	Detailed Content	Hours
1		Basics of Communication System	06
	1.1	Block diagram, electromagnetic spectrum, signal bandwidth and power, types of communication channels, Introduction to time and frequency domain.	
	1.2	Types of noise, signal to noise ratio, noise figure and noise temperature, Friss transmission formula.	
2		Amplitude Modulation and Demodulation	12
	2.1	Basic concepts, signal representation, need for modulation	
	2.2	Spectrum, waveforms, modulation index, bandwidth, voltage distribution and power calculations	
	2.3	DSBFC: Principles, modulating circuits, low level and high level transmitters DSB suppressed carrier :Multiplier modulator, nonlinear modulator and switching modulator	
	2.4	Amplitude demodulation: Diode detector, practical diode detector, square law detector	
	2.5	Comparison of different AM techniques, Applications of AM and use of VSB in broadcast television	
3		Angle Modulation and Demodulation	12
	3.1	Frequency modulation (FM): Basic concept, mathematical analysis, spectrum of FM wave, sensitivity, phase deviation and modulation index, deviation and percent modulated waves, bandwidth requirement of angle modulated waves, deviation ratio, narrowband FM and wideband FM	
	3.2	Varactor diode modulator, FET reactance modulator, stabilized AFC, Direct FM transmitter, indirect FM Transmitter, noise emphasis and de-emphasis	
	3.3	Phase modulation (PM): Principle and working of transistor direct PM modulator and relationship and comparison between FM and PM	
	3.4	FM demodulation: Balance slope detector, Foster-Seely discriminator, ratio detector, FM demodulator using Phase lock loop (PLL), amplitude limiting and thresholding, comparison between FM demodulators, comparison between AM, FM and PM	
	3.5	Applications of FM and PM	

4		Radio Receivers	06
	4.1	TRF, Super - heterodyne receiver, receiver parameters and choice of IF	
	4.2	AM receiver circuits and analysis, simple AGC, delayed AGC, forward AGC, and communication receiver	
	4.3	FM receiver circuits, comparison with AM receiver	
	4.4	Single and independent sideband (SSB and ISB) receivers	
5		Analog Pulse Modulation & Demodulation	08
	5.1	Sampling theorem for low pass signal, proof with spectrum, Nyquist criteria	
	5.2	Sampling techniques, aliasing error and aperture effect	
	5.3	PAM,PWM, PPM generation and detection	
	5.4	Applications of Pulse Communication	
6		Multiplexing & De-multiplexing	04
	6.1	Frequency Division Multiplexing transmitter & receiver block diagram	
	6.2	Time Division Multiplexing transmitter & receiver block diagram	
	6.3	Examples and applications of FDM and TDM	

Textbooks :

- 1. Kennedy and Davis, "*Electronics Communication System*", Tata McGraw Hill, Fourth edition.
- 2. B.P. Lathi, Zhi Ding "Modern Digital and Analog Communication system", Oxford University Press, Fourth edition.
- 3. Wayne Tomasi, "Electronics Communication Systems", Pearson education, Fifth edition.

Reference Books:

- 1. Taub, Schilling and Saha, "*Taub's Principles of Communication systems*", Tata McGraw Hill, Third edition.
- 2. P. Sing and S.D. Sapre, "Communication Systems: Analog and Digital", Tata McGraw Hill, Third edition.
- 3. Simon Haykin, Michel Moher, "*Introduction to Analog and Digital Communication*", Wiley, Second edition.

- 4. Dennis Roddy and John Coolen, "*Electronic Communication*", Prentice Hall, Third Edition.
- 5. Louis Frenzel, "Communication Electronics", Tata McGraw Hill, Third Edition.
- 6. Roy Blake, "Electronic Communication Systems", Delmar Publication, Second edition

Subject Code	Subject Name	Teaching Scheme (Hrs.)			Credits Assigned				
		Theory	Practical	Tutorial	Theory	TW/Pracs	Tutorial	Total	
ECL401	Electronic Devices & Circuits-II Laboratory		02			1		1	

		Examination Scheme									
~		Theory Marks									
Subject Code	Subject	Int	ternal ass	essment	End Sem. V Exam	Term Work	Practical & Oral	Oral	Total		
	Name	Test 1	Test2	Avg. Of Test 1 and Test 2							
ECL401	Electronic Devices & Circuits-II Laboratory					25	25		50		

Laboratory plan

Minimum 8 practicals including minimum 2 simulations should be conducted.

Suggested list of experiments

- 1. Design and Analyze two stage BJT amplifier (Frequency response and performance parameters)
- 2. Design and Analyze two stage FET amplifier (Frequency response and performance parameters)
- 3. Design Multistage BJT amplifier and finding its parameters, Verify.
- 4. Design and Analyze Voltage series feedback amplifier using BJT/FET and verify its effect on frequency response. x
- 5. Design and Analyze Current series feedback using BJT/FET and verify its effect on frequency response.
- 6. Design Multistage JFET amplifier and finding its parameters, verify.
- 7. Design and Analyze RC Phase shift oscillator for different amplitude and frequency.
- 8. Design and Analyze Colpitt / Hartley oscillator for different amplitude and frequency.
- 9. Class C power amplifier and its efficiency

Minimum One project based on:

- 1. Simple Emergency light.
- 2. DC servo amplifier using MOSFET.
- 3. Audio tone control circuit.
- 4. Public address system.
- 5. Automatic Door Bell

- 6. Clapp Switch
- 7. Topic related to syllabus

Note :Small project should be considered as a part of term-work.

Term Work:

At least 08 Experiments including 02 simulations covering entire syllabus must be given during the "Laboratory session batch wise". Computation/simulation based experiments are also encouraged. The experiments should be students centric and attempt should be made to make experiments more meaningful, interesting and innovative. Application oriented one mini-project can be conducted for maximum batch of four students.

Term work assessment must be based on the overall performance of the student with every experiments/tutorials and mini-projects are graded from time to time. The grades will be converted to marks as per "Choice Based Credit andGrading System" manual and should be added and averaged. Based on above scheme gradingand term work assessment should be done.

The practical and oral examination will be based on entire syllabus.

Subject Code	Subject Name	Teaching Scheme (Hrs.)			Credits Assigned					
		Theory	Practical	Tutorial	Theory	TW/Pracs	Tutorial	Total		
ECL402	Linear Integrated Circuits Laboratory		02			1		1		

		Examination Scheme									
Subject Code	~		The	ory Marks							
	Subject	In	essment		Term	Practical					
	Name	Test 1	Test2	Avg. Of Test 1 and Test 2	End Sem. Exam	Term Work	& Oral	Oral	Total		
ECL402	Linear Integrated Circuits Laboratory					25	25		50		

Laboratory plan

Minimum 8 practicals including minimum 2 simulations should be conducted.

Suggested list of experiments

- 1. Discrete Differential Amplifier
- 2. Inverting, Non inverting, Buffer, Summing & Difference amplifiers
- 3. Differentiator & Integrator
- 4. Instrumentation amplifier
- 5. I to V and V to I converters
- 6. V to F and F to V convertors
- 7. Active Filters
- 8. Wien Bridge Oscillator
- 9. RC Phase shift Oscillator
- 10. Inverting & Non inverting Schmitt trigger
- 11. Square & Triangular wave generator
- 12. Precision rectifiers
- 13. Peak detector & Sample & Hold Circuits
- 14. Analog to Digital converter

- 15. Digital to Analog converter
- 16. Multivibrators using IC 555
- 17. PPM, PWM and Schmitt trigger using 555
- 18. Frequency modulatorusing VCO IC 566.
- 19. FSK DemodulatorusingPLL IC 565.
- 20. Phase detectorusing multiplier IC 534.
- 21. Sinusoidal FSK generator using XR 2206
- 22. Voltage Regulators using 78XX/79XX, 317/337, 723

Minimum One project based on:

- 1. Variable Power Supply
- 2. Data Acquisition System
- 3. Function Generator
- 4. Topic related to syllabus

Note :Small project should be considered as a part of term-work.

Term Work:

At least 08 Experiments including 02 simulations covering entire syllabus must be given during the "Laboratory session batch wise". Computation/simulation based experiments are also encouraged. The experiments should be students centric and attempt should be made to make experiments more meaningful, interesting and innovative. Application oriented one mini-project can be conducted for maximum batch of four students.

Term work assessment must be based on the overall performance of the student with every experiments/tutorials and mini-projects are graded from time to time. The grades will be converted to marks as per "Choice Based Credit andGrading System" manual and should be added and averaged. Based on above scheme gradingand term work assessment should be done.

The practical and oral examination will be based on entire syllabus.

Subject Code	Subject Name	Teaching Scheme (Hrs.)			Credits Assigned				
		Theory	Practical	Tutorial	Theory	TW/Pracs	Tutorial	Total	
ECL403	Principles of Communication Engineering Laboratory		02			1		1	

				Exam	ination Sc	heme			
		Theory Marks							
Subject	Subject	In	Internal assessment			Term	Practical		
Code	Name	Test 1	Test2	Avg. Of Test 1 and Test 2	End Sem. Exam	Work	& Oral	Oral	Total
ECL403	Principles of Communication Engineering Laboratory					25	25		50

Laboratory plan

Minimum 8 practicals including minimum 2 simulations should be conducted.

Suggested list of experiments

- 1. Generation and detection of AM (DSB-FC, DSB-SC, SSB) signal.
- 2. Generation and detection of FM signal.
- 3. Study of AM broadcast receiver (Super heterodyne).
- 4. Generation of PAM signal and verify the sampling theorem.
- 5. Generation of PPM, PWM signal.
- 6. Study of TDM and FDM multiplexing techniques.

Suggested list of Minimum projects

- 1. AM transmitter /receiver.
- 2. FM transmitter /receiver.
- 3. PAM, PPM, PWM circuits with IC 555
- 4. FM remote encoder/decoder circuits,
- 5. Transistor Intercom circuit
- 6. Walkie Talkie Circuit
- 7. Arduino based communication circuits

- 8. Electronic voting machine.
- 9. Electronic Notice Board Using Android.
- **10**. Home security system.

Note :Small project should be considered as a part of term-work.

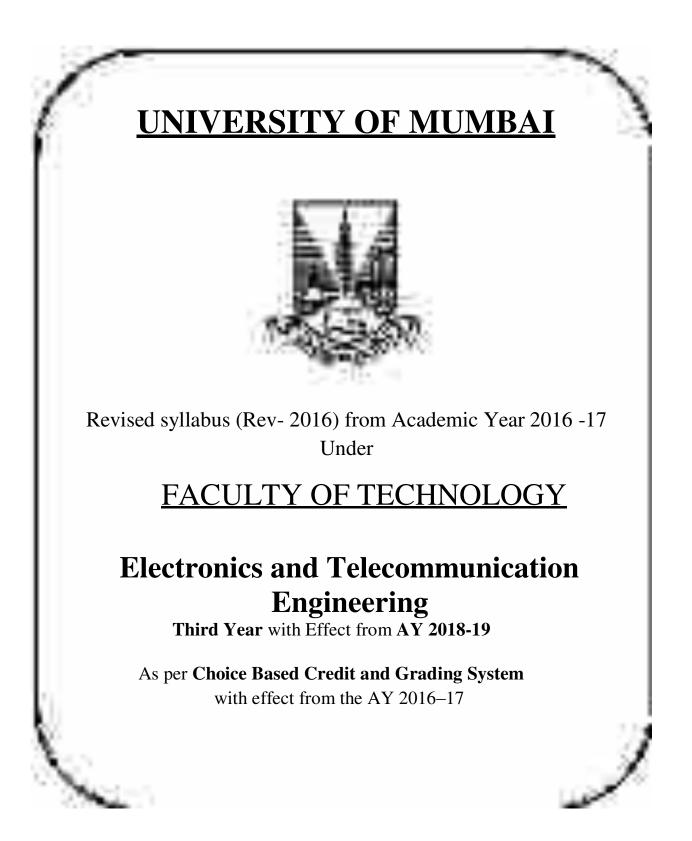
Term Work:

At least 08 Experiments including 02 simulations covering entire syllabus must be given during the "**Laboratory session batch wise**". Computation/simulation based experiments are also encouraged. The experiments should be students centric and attempt should be made to make experiments more meaningful, interesting and innovative. Application oriented one mini-project can be conducted for maximum batch of four students.

Term work assessment must be based on the overall performance of the student with every experiments/tutorials and mini-projects are graded from time to time. The grades will be converted to marks as per "Choice Based Credit and Grading System" manual and should be added and averaged. Based on above scheme grading and term work assessment should be done.

The practical and oral examination will be based on entire syllabus.

AC- 5.05.2018 Item No. 4.53



Co-ordinator, Faculty of Technology's Preamble:

To meet the challenge of ensuring excellence in engineering education, the issue of quality needs to be addressed, debated and taken forward in a systematic manner. Accreditation is the principal means of quality assurance in higher education. The major emphasis of accreditation process is to measure the outcomes of the program that is being accredited. In line with this Faculty of Technology of University of Mumbai has taken a lead in incorporating philosophy of outcome based education in the process of curriculum development.

Faculty of Technology, University of Mumbai, in one of its meeting unanimously resolved that, each Board of Studies shall prepare some Program Educational Objectives (PEO's) and give freedom to affiliated Institutes to add few (PEO's). It is also resolved that course objectives and course outcomes are to be clearly defined for each course, so that all faculty members in affiliated institutes understand the depth and approach of course to be taught, which will enhance learner's learning process. It was also resolved that, maximum senior faculty from colleges and experts from industry to be involved while revising the curriculum. I am happy to state that, each Board of studies has adhered to the resolutions passed by Faculty of Technology, and developed curriculum accordingly. In addition to outcome based education, semester based credit and grading system is also introduced to ensure quality of engineeringeducation.

Choice based Credit and Grading system enables a much-required shift in focus from teacher-centric to learner-centric education since the workload estimated is based on the investment of time in learning and not in teaching. It also focuses on continuous evaluation which will enhance the quality of education. University of Mumbai has taken a lead in implementing the system through its affiliated Institutes and Faculty of Technology has devised a transparent credit assignment policy and adopted ten points scale to grade learner's performance. Credit assignment for courses is based on 15 weeks teaching learning process, however content of courses is to be taught in 12-13 weeks and remaining 2-3 weeks to be utilized for revision, guest lectures, coverage of content beyond syllabus etc.

Choice based Credit and grading system is implemented from the academic year 2016-17 through optional courses at department and institute level. This will be effective for SE, TE and BE from academic year 2017-18, 2018-19 and 2019-20 respectively.

Dr. S. K. Ukarande Co-ordinator, Faculty of Technology, Member - Academic Council University of Mumbai,Mumbai

Chairman's Preamble:

The curriculum in higher education is a living entity. It evolves with time; it reflects the ever changing needs of the society and keeps pace with the growing talent of the students and the faculty. The engineering education in India is expanding in manifolds and the main challenge is the quality of education. All stakeholders are very much concerned about it. The curriculum of Electronics & Telecommunication in Mumbai University is no exception. In keeping with the demands of the changing times, it contains innovative features. The exposure to the latest technology and tools used all over the world is given by properly selecting the subjects. It is designed in such a way to incorporate the requirements of various industries. The major emphasis of this process is to measure the outcomes of the program. Program outcomes are essentially a range of skills and knowledge that a student will have at the time of post-graduation. So the curriculum must be refined and updated to ensure that the defined objectives and outcomes are achieved.

I, as Chairman Ad-hoc Board of Studies in Electronics and Telecommunication Engineering, University of Mumbai, happy to state here that, the heads of the department and senior faculty from various institutes took timely and valuable initiative to frame the Program Educational objectives as listed below.

Objectives:

- 1. To produce Electronics & Telecommunication engineers, having strong theoretical foundation, good design experience and exposure to research and evelopment.
- 2. To produce researcher who have clear thinking, articulation and interest to carry out theoretical and/or applied research resulting in significant advancement in the field of specialization.
- 3. To develop an ability to identify, formulate and solve electronics and telecommunication engineering problems in the latesttechnology.
- 4. To develop the ability among students to synthesize data and technical concepts from applications to productdesign.

These are the suggested and expected main objectives, individual affiliated institutes may add further in the list. I believe that the small step taken in the right direction will definitely help in providing quality education to the stake holders.

This book of curricula is the culmination of large number of faculty members and supporting staff. It also reflects the creative contribution of hundreds of teachers – both serving and retired. I sincerely hope that the faculty and students of Electronics and Telecommunication in Mumbai University will take full advantage of dynamic features of curriculum and make teaching-learning process a truly sublime experience for all.

At the end I must extend my gratitude to all experts and colleagues who contributed to make curriculum competent at par with latest technological development in the field of Electronics & Telecommunication Engineering.

Dr. Uttam D. Kolekar Chairman, Ad-hoc Board of Studies in Electronics and Telecommunication Engineering

Program Structure for B.E. Electronics & Telecommunication Engineering (Rev. 2016) University of Mumbai (With Effect from 2017-2018) Semester V

Course	Course Name	TeachingScheme (Contact Hours)			Credits Assigned			
Code		Theory	Pracs	Tut	Theory	TW/ Pracs	Total	
ECC501	Microprocessor & Peripherals Interfacing	4	-	-	4	-	4	
ECC502	Digital Communication	4	-	-	4	-	4	
ECC503	Electromagnetic Engineering	4	-	1@	4	1	5	
ECC504	Discrete Time Signal Processing	4	-	-	4	-	4	
ECCDLO 501X	Department Level Optional Course I	4	-	-	4	-	4	
ECL501	Microprocessor & Peripherals Interfacing Lab	-	2	-	-	1	1	
ECL502	Digital Communication Lab	-	2	-	-	1	1	
ECL503	Business Communication & Ethics Lab	-	2+2*	-	-	2	2	
ECL504	Open Source Technology for Communication Lab	-	2	-	-	1	1	
ECLDLO 501X	Department Level Optional Lab I	-	-	2#	-	1	1	
	Total	20	10	3	20	7	27	

@ 1 hour to be taken astutorial classwise
#2 hours to be taken as either lab or tutorial based on subject requirement
*2 hours to be taken as tutorial batchwise

		Examination Scheme								
				Theory	,					
Course Code	Course Name	Internal Assessmer			EndSem Exam	Exam Duration	TW	Oral/ Prac	Total	
		Test1	Test 2	Avg	Exam	(Hrs)				
ECC501	Microprocessor & Peripherals Interfacing	20	20	20	80	03			100	
ECC502	Digital Communication	20	20	20	80	03			100	
ECC503	Electromagnetic Engineering	20	20	20	80	03	25		125	
ECC504	Discrete Time Signal Processing	20	20	20	80	03			100	
ECCDLO 501X	Department Level Optional Course I	20	20	20	80	03			100	
ECL501	Microprocessor & Peripherals Interfacing Lab						25	25	50	
ECL502	Digital Communication Lab						25	25	50	
ECL503	Business Communication & Ethics Lab						50		50	
ECL504	Open Source Technology for Communication Lab						25	25	50	
ECLDLO 501X	Department Level Optional Lab I						25		25	
	Total			100	400		175	75	750	

University of Mumbai, B. E. (Electronics & Telecommunication Engineering), Rev 2016

4

Course Code	Department Level Optional Course I
ECCDLO 5011	Microelectronics
ECCDLO 5012	TV & Video Engineering
ECCDLO 5013	Finite Automata Theory
ECCDLO 5014	Data Compression and Encryption

Semester 7	VI
------------	----

Course	Course Name		hing Scho ntact Hou		Credits Assigned			
Code		Theory	Pracs	Tut	Theory	TW/ Pracs	Total	
ECC601	Microcontrollers & Applications	4	-		4		4	
ECC602	Computer Communication Networks	4	-	-	4	-	4	
ECC603	Antenna & Radio Wave Propagation	4	-	-	4	-	4	
ECC604	Image Processing and Machine Vision	4	-		4		4	
ECCDLO 602X	Department Level Optional Course II	4	-	-	4	-	4	
ECL601	Microcontroller & Applications Lab	-	2	-	-	1	1	
ECL602	Computer Communication Network Lab	-	2	-	-	1	1	
ECL603	Antenna & Radio Wave Propagation Lab	-	2	-	-	1	1	
ECL604	Image Processing and Machine Vision Lab	-	2	-	-	1	1	
ECLDLO 602X	Department Level Optional Lab II	-	2	-	-	1	1	
	Total	20	10	-	20	5	25	

					Examin	ation Scher	ne		
Course				The					
Code	Course Name	Intern	al Asses	sment	End	Exam	TW	Oral &	Total
coue		Test1	Test 2	Avg	Sem Exam	Duration (Hrs)	1 **	Prac	1 otai
ECC601	Microcontroller& Applications	20	20	20	80	03			100
	Computer Communication Network	20	20	20	80	03			100
	Antenna & Radio Wave Propagation	20	20	20	80	03			100
ECC604	Image Processing and Machine Vision Lab	20	20	20	80	03			100
	Department Level Optional Course II	20	20	20	80	03			100
EULOUI	Microcontroller & Applications Lab						25	25	50
	Computer Communication Network Lab						25	25	50
	Antenna & Radio Wave Propagation Lab						25	25	50
ECL604	Image Processing and Machine Vision Lab						25	25	50
	Department Level Optional Lab II						25		25
	Total			100	400		125	100	725

Course Code	Department Level Optional Course II
ECCDLO 6021	Digital VLSI Design
ECCDLO 6022	Radar Engineering
ECCDLO 6023	Database Management System
ECCDLO 6024	Audio Processing

Subject Code	Subject Name	Т	eaching So (Hrs			Credits Assigned				
		Theory	Practic	cal Tutorial	Theory	Practi	cal Tuto	rial [Fotal	
	Microproces sors & Peripherals	04			04				04	
			These		nation Sch	eme		1		
Subject	Subject	.		ry Marks						
Code	Name	Inte	ernal asse			Term	Practical	Oral	Total	
Cour		Test 1	Test2	ING. OF ICSU	End Sem. Exam	Work	& Oral		10000	
ECC501	Microproces	20	20	20	80				100	

Course prerequisite:

• Digital SystemDesign

Peripherals

Course objectives:

- To understand the basic concepts of microcomputersystems.
- To develop background knowledge and core expertise in 8086 microprocessor and co-processor 8087.
- To write assembly language programs for 8086microprocessor
- To understand peripheral devices and their interfacing to 8086 and to study the design aspects of basic microprocessor basedsystem.

Course outcomes:

After successful completion of the course student will be able to

- Understand the basic concepts of microcomputersystems.
- Understand the architecture and software aspects of microprocessor8086.
- Write Assembly language program in8086.
- Know the Co-processor configurations.
- Interface peripherals for8086.
- Design elementary aspect of microprocessor basedsystem.

1.0	No. 1.1 1.2 1.3	Introduction to Microcomputer SystemBlock diagram of microprocessor based system: CPU, I/O Devices, Clock, Memory, Concept of Address, Data and Control Bus and Tristate logic.Need of Assembly Language and its Comparison with higher level languages	06
	1.2	Clock, Memory, Concept of Address, Data and Control Bus and Tristate logic.Need of Assembly Language and its Comparison with higher level	
	1.3		
-		Need of Assembler and Compiler and their comparison.	
2.0		Architecture of 8086 Microprocessor	06
	2.2	8086 Architecture and organization, pin configuration.	
	2.3	Minimum and Maximum modes of 8086.	
	2.4	Read and Write bus cycle of 8086.	
3.0		Instruction set and programming of 8086	10
	3.1	8086 Addressing modes.	
	3.2	8086 Instruction encoding formats and instruction set.	
	3.3	Assembler directives.	
	3.4	8086 programming and debugging of assembly language program. Programsrelatedto:arithmetic,logical,delay,stringmanipulation, stack and subroutines, input, output, timer/counters.	
-	3.5	Elementary DOS Programming: Introduction to int-21h services.	
4.0		Peripherals interfacing with 8086 and applications.	10
	4.1	8086-Interrupt structure.	
	4.2	Programmable peripheral Interface 8255.	
	4.3	Programmable interval Timer 8254.	
-	4.4	Elementary features of 8259A and 8257 and interface.	
-	4.5	Interfacing 8255, 8254 with 8086 and their applications	
5.0		ADC, DAC interfacing with 8086 and its application	08
	5.1	Analog to Digital Converter (ADC) 0809	
-	5.2	Digital to Analog Converter (DAC) 0808	
-	5.3	Interfacing ADC 0809, DAC 0808 with 8086 and their	
		applications.	
	5.4	8086 based data Acquisition system.	
6.0		8086 Microprocessor interfacing	08
	6.1	8087 Math co-processor, its data types and interfacing with 8086.	
	6.2	Memory interfacing with 8086 microprocessor	
		Total	48

- 1.John Uffenbeck: -8086/8088 family: -Design, Programming and Interfacing ||, Prentice Hall, 2nd Edition 2.B. B. Brey: -The Intel Microprocessors 8086/8088, 80186/80188, 80286, 80386, 80486, Pentium
 - and Pentium Pro Processor^{II}, Pearson Pub, 8th Edition
- 3. Hall D.V: -Microprocessor and Interfacing Programming and Hardwarell, Tata McGraw Hill, 2ndEdition.
- 4. Yu-ChengLiu/GlennA.Gibson:-MicrocomputerSystems:The8086/8088FamilyArchitecture, Programming and Designl, PhiLearning.

Reference Books:

- PeterAbel: -IBMPCASSEMBLYLANGUAGE&PROGRAMMING^{||}, PhiLearning.
- 2 A. K. Ray and K. M. Burchandi: -Advanced Microprocessor and Peripherals, Architecture Programming and Interfacingl, Tata McGrawHill, 3rdEdition
- ³ DonAnderson, TomShanley: -PentiumProcessorSystemArchitecture II, MindShareInc., 2nd Edition
- 4 National Semiconductor: Data Acquisition Linear Devices DataBook
- 5 Intel Peripheral Devices: DataBook.
- 6 The Intel 8086 family usermanual.

Internal Assessment:

Assessment consists of two class tests of 20 marks each. The first class test is to be conducted when approximately 40% syllabus is completed and second class test when additional 40% syllabus is completed. The average marks of both the test will be considered for final Internal Assessment. Duration of each test shall be of one hour.

- 1. Question paper will comprise of 6 questions, each carrying 20marks.
- 2. The students need to solve total 4questions.
- 3. Question No.1 will be compulsory and based on entiresyllabus.
- 4. Remaining question (Q.2 to Q.6) will be selected from all themodules.

Subject	Subject	Т	eaching Solution	cheme	Credits Assigned				
Code	Name		(Hrs.)						
		Theory	Practic	al Tutorial	Theory	Practi	cal Tuto	rial /	Fotal
ECC502	Digital	04			04				04
	Communicat								
	ion								
				-				-	
				Exami	nation Sch	eme			
Subject	Subject		Theo	ry Marks					
Subject Code	Subject Name	Inte	ernal asse	ssment		Term	Practical	Oral	Total
Code	1 vanie			Avg. Of Test	End Sem.	Work	& Oral	Ulai	Total
		Test 1	Test2	1 and Test 2	Exam				
ECC502	Digital	20	20	20	80				100
	Communica								
	tion								

Prerequisites:

AnalogCommunication

Course objectives:

- To identify the signals and functions of its different components,
- To learn about theoretical aspects of digital communication system and Draw signal space diagrams, compute spectra of modulated signals,
- To learn about error detection and correction to produce optimumreceiver.

Course outcomes:

- Understand random variables and random processes of signal,
- Apply the concepts of Information Theory in sourcecoding,
- Evaluate different methods to eliminate Inter-symbolinterference,
- Compare different band-pass modulationtechniques,
- Evaluate performance of different error control codes.

Module No.	Unit No.	Тор	Hrs.
1.0	1.00	Probability Theory & Random Variables and	08
	1.1	Information, Probability, Conditional Probability of independent events, Relation between probability and probability Density, Raleigh Probability Density, CDF, PDF.	
	1.2	Random Variables, Variance of a Random Variable, correlation between Random Variables, Statistical Averages(Means),Mean and Variance of sum of Random variables, Linear mean square Estimation, Central limit theorem, Error function and Complementary error function Discrete and Continuous Variable, Gaussian PDF, Threshold Detection, Statistical Average, Chebyshev In-Equality, Auto- correction.	
	1.3	Random Processes	
2.0		Information Theory and Source Coding	06
	2.1	Block diagram and sub-system description of a digital communication system, measure of information and properties, entropy and it's properties	
	2.2	Mini Source Coding, Shannon's Source Coding Theorem, Shannon-Fano Source Coding, Huffman Source Coding	
	2.3	Differential Entropy, joint and conditional entropy, mutual information and channel capacity, channel coding theorem, channel capacity theorem	
3.0		Error Control Systems	12
	3.1	Types of error control, error control codes, linear block codes, systematic linear block codes, generator matrix, parity check matrix, syndrome testing ,error correction, and decoder implementation	
	3.2	Systematic and Non-systematic Cyclic codes: encoding with shift register and error detection and correction	-
	3.3	Convolution Codes : Time domain and transform domain approach, graphical representation, code tree, trellis, state diagram, decoding methods.	
4.0		Bandpass Modulation & Demodulation	10
	4.1 4.2	Band-pass digital transmitter and receiver model, digital modulation schemes Generation, detection, signal space diagram, spectrum,	
		bandwidth efficiency, and probability of error analysis of: Amplitude Shift Keying (ASK), Frequency Shift Keying (FSK)Modulations, Binary Phase Shift Keying (BPSK) Modulation, Quaternary Phase Shift Keying QPSK), M- ary PSK Modulations, Quadrature Amplitude Modulation (QAM), Minimum Shift Keying (MSK)	

5.0		Baseband Modulation & Transmission	04						
	5.1	Discrete PAM signals and it's power spectra							
	5.2	Inter-symbol interference, Nyquist criterion for zero ISI,							
		soidal roll-off filtering, correlative coding, equalizers, and							
		eye pattern							
6.0		Optimum Reception of Digital Signal	08						
	6.1	Baseband receiver							
	6.2	Probability of Error							
	6.3	Optimum Receiver and Filter							
	6.4	Matched Filter and its probability of error							
	6.5	Coherent Reception							
		Total	48						

- 1. H. Taub, D. Schlling, and G. Saha, -Principles of Communication Systems, Tata Mc- Graw Hill, New Delhi, Third Edition, 2012.
- 2. Lathi B P, and Ding Z., -Modern Digital and Analog Communication Systems, Oxford University Press, Fourth Edition, 2009.
- 3. Haykin Simon, -Digital Communication Systems, John Wiley and Sons, New Delhi, Fourth Edition, 2014.

Reference Books:

- 1. Sklar B, and Ray P. K., -Digital Communication: Fundamentals and applications, Pearson, Dorling Kindersley (India), Delhi, Second Edition, 2009.
- 2. TLSingal,-Analog andDigitalCommunication, TataMc-GrawHill, NewDelhi, FirstEdition, 2012.
- 3. PRamakrishnaRao,-DigitalCommunication, TataMc-GrawHill, NewDelhi, FirstEdition, 2011.
- 4. MFMesiya,-ContemporyCommunicationsystems ||, Mc-GrawHill, Singapore, FirstEdition, 2013.

Internal Assessment:

Assessment consists of two class tests of 20 marks each. The first class test is to be conducted when approximately 40% syllabus is completed and second class test when additional 40% syllabus is completed. The average marks of both the test will be considered for final Internal Assessment. Duration of each test shall be of one hour.

- 1. Question paper will comprise of 6 questions, each carrying 20marks.
- 2. The students need to solve total 4questions.
- 3. Question No.1 will be compulsory and based on entiresyllabus.
- 4. Remaining question (Q.2 to Q.6) will be selected from all themodules.

Subject Code	Subject Name	T	eaching S (Hrs		Credits Assigned				
		Theory	Practic	cal Tutorial	Theory	Practi	cal Tuto	rial	Total
ECC503	Electromagn	04		@1	04		01		05
	etic								
	Engineering								
					nation Sch	eme			
Subject	Subject	_		ry Marks	1				
Code	Name	Inte	ernal asse			Term	Practical	Oral	Total
		Test 1	Test2	mg. of fest	End Sem. Exam	Work	& Oral		1000
ECC503	Electromagn	20	20	20	80	25			125
	etic								
	Engineering								

@ 1 hour to be taken as tutorial class wise

Course prerequisite:

- Vector Algebra and vectorCalculus
- Various Co-ordinatesystem
- Two portnetwork

Course objectives:

- To learn electromagnetics, including static and dynamic electromagnetic fields and waves within and at the boundaries of media.
- To learn mathematical skills, including Vectors and phasors and Partial differential equations.
- To learn Electromagnetic radiation and propagation in space and within transmissionlines

Course outcomes:

After successful completion of the course student will be able to explain and evaluate EM fields and key physical parameters for:

- Fields and energies in simple planar, cylindrical, and spherical geometries, Fields within conducting and anisotropic media
- Electric and magnetic forces on charges, wires, and media Sinusoids and transients on TEM lines with mismatched impedances andtuning

Module No.	Unit No.	Topics	Hrs
1.0		Electrostatics	07
	1.1	Coulomb's Law & Electric Field Intensity, Electric Field due to point charge, line charge and surface charge distributions	
	1.2	Electric Flux Density, Gauss's Law and its Application to differential volume element, divergence, divergence theorem.	
	1.3	Electric potential, Relationship between Electric field & potential, Potential Gradient., electric dipole	
2.0		Electric Fields in Material Space	06
	2.1	Energy density in electrostatic field, Current and current Density, continuity equation, Polarization in dielectrics	
	2.2	Capacitance, capacitance of parallel plate; spherical; cylindrical capacitors with multiple di-electrics, Boundary conditions	
	2.3	Poisson's and Laplace's equation, General procedures for solving Poisson's and Laplace's equations.	
3.0		Steady Magnetic Field	07
	3.1	Biot-Savart's Law, Ampere's Circuital Law and its Applications, magnetic flux density, Magnetic Scalar and vectors potentials, Derivations of Biot-Savart's law and Ampere's law based on Magnetic Potential	
	3.2	Forces due to magnetic field, magnetic dipole, Classification of Magnetic Materials, Magnetic boundary conditions.	
4.0		Maxwell's Equation and Electromagnetic Wave Propagation	12
	4.1	Faraday's law, Displacement current, Maxwell's equations in point form and integral form, Boundary conditions for time varying field , magnetic vector potential, Time harmonic field, Introduction to the concept of Uniform Plane Wave and Helmholtz equation.	
	4.2	Wave Propagation in Free Space, Lossy and Lossless Dielectrics and in Good Conductors. Reflection of Plane Wave, Poynting Vector, Wave Power, Skin Effect, Wave Polarization and Standing Wave Ratio	-
5.0		Transmission Lines	10
	5.1	Transmission line parameters, Transmission line equations, Input impedance, Standing wave ratio, Power, Transients on transmissionlines.	
	5.2	Smith Chart, Applications of Smith Chart in finding VSWR ,and reflection coefficient, admittance calculations, impedance calculations over length of line.	

6.0	Applications of Electromagnetics								
	Electrostatic discharge, Materials with high dielectric constant, Graphene, Inkjet printer, RF mems, Multidielectric systems, magnetic levitation, Memristor, Optical nanocircuits, Metamaterials, Microstrip lines and characterization of Data cables,RFID								
	Total	48							

- 1. Engineering Electromagnetics, William H Hayt and John A Buck Tata McGraw-Hill Publishing Company Limited, SeventhEdition
- 2. Principles of Electromagnetics, Matthew N. O.Sadiku ,S.V.Kulkarni- Oxford university press, Sixth edition

Reference Books:

- 1. Electromagnetics with applications by J.D.Krauss and Daniel Fleisch fifth edition
- 2. Electromagnetic Field Theory Fundamentals, Bhag Singh Guru, Hüseyin R. HizirogluCambridge University Press, SecondEdition.
- 3. Electromagnetics, Joseph Edminister, , Mahmood Nahvi, Schaum Outline Series, Fourthedition.
- 4. R. K. Shevgaonkar, -ElectromagneticWaves||Tata McGraw Hil

Internal Assessment:

Assessment consists of two class tests of 20 marks each. The first class test is to be conducted when approximately 40% syllabus is completed and second class test when additional 40% syllabus is completed. The average marks of both the test will be considered for final Internal Assessment. Duration of each test shall be of one hour.

- 1. Question paper will comprise of 6 questions, each carrying 20marks.
- 2. The students need to solve total 4questions.
- 3. Question No.1 will be compulsory and based on entiresyllabus.
- 4. Remaining question (Q.2 to Q.6) will be selected from all themodules.

Subject Code	Subject Name	Т	eaching Se (Hrs		Credits Assigned				
		Theory	Practic	al Tutorial	Theory	Practi	cal Tuto	rial (Fotal
ECC504	Discrete Time Signal Processing	04 04						04	
				Exami	nation Sch	eme			
Subject	Subject		Theo	ry Marks					
Subject Code	Subject Name	Int	ernal asse	ssment		Term	Practical	Oral	Total
Coue	1 (unite	Test 1	Test2	IT S OI ICSU	End Sem. Exam	Work	& Oral	Ulai	Total
ECC504	Discrete Time	20	20	20	80				100
	Signal Processing								

Course prerequisite:

• Signals &Systems

Course objectives:

- To develop a thorough understanding of DFT and FFT and their applications.
- To teach the design techniques and performance analysis of digital filters
- To introduce the students to digital signal processors and itsapplications.

Course outcomes:

- Understand the concepts of discrete-time Fourier transform and fast Fouriertransform.
- Apply the knowledge of design of IIR digital filters to meet arbitraryspecifications.
- Apply the knowledge of design of FIR digital filters to meet arbitraryspecifications.
- Analyze the effect of hardware limitations on performance of digital filters.
- Apply the knowledge of DSP processors for variousapplications.

Module No.	Unit No.	Topics	Hrs.
1.0		Discrete Fourier Transform & Fast Fourier Transform	10
	1.1	Definition and Properties of DFT, IDFT, Circular convolution of sequences using DFT andIDFT. Filtering of long data sequences: Overlap-Save and Overlap-Add Method for computation ofDFT	
	1.2	Fast Fourier Transforms (FFT), Radix-2 decimation in time and decimation in frequency FFT algorithms, inverse FFT, and introduction to composite FFT.	
2.0		IIR Digital Filters	10
	2.1	Types of IIR Filters (Low Pass, High Pass, Band Pass, Band Stop and All Pass), Analog filter approximations: Butterworth, Chebyshev I, Elliptic.	
	2.2	Mapping of S-plane to Z-plane, impulse invariance method, bilinear transformation method, Design of IIR digital filters (Butterworth and Chebyshev-I) from Analog filters with examples.	
	2.3	Analog and digital frequency transformations with design examples.	
3.0		FIR Digital Filters	10
	3.1	Characteristics of FIR digital filters, Minimum Phase, Maximum Phase, Mixed Phase and Linear PhaseFilters. Frequency response, location of the zeros of linear phase FIR filters.	
	3.2	Design of FIR filters using Window techniques (Rectangular, Hamming, Hanning, Blackmann, Kaiser), Design of FIR filters using Frequency Sampling technique, Comparison of IIR and FIR filters.	
4.0		Finite Word Length effects in Digital Filters	06
	4.1	Quantization, truncation and rounding, Effects due to truncation and rounding, Input quantization error, Product quantization error, Co-efficient quantization error, Zero-input limit cycle oscillations, Overflow limit cycle oscillations, Scaling.	
	4.2	Quantization in Floating Point realization of IIR digital filters, Finite word length effects in FIR digital filters.	
5.0		DSP Processors	06
	5.1	Introduction to General Purpose and Special Purpose DSP processors, fixed point and floating point DSP processor, Computer architecture for signal processing, Harvard Architecture, Pipelining, multiplier and accumulator (MAC), Special Instructions, Replication, On-chip memory, Extended Parallelism.	

	5.2	General purpose digital signal processors, Selecting digital signal processors, Special purpose DSP hardware, Architecture of TMS320CX fixed and floating DSP processors.				
6.0		Applications of Digital Signal Processing	06			
	6.1	Application of DSP for ECG signals analysis.				
	6.2	Application of DSP for Dual Tone Multi Frequency signal detection.				
	6.3	Application of DSP for Radar Signal Processing.				
		Total	48			

- 1. EmmanuelC.Ifeachor,BarrieW.Jervis,-*DigitalSignalProcessing*",APracticalApproach by, PearsonEducation
- 2. Tarun Kumar Rawat, Digital Signal Processing ", Oxford University Press, 2015

Reference Books:

- 1. Proakis J., Manolakis D., "Digital Signal Processing", 4th Edition, PearsonEducation.
- Sanjit K. Mitra, Digital Signal Processing A Computer Based Approach 4th Edition McGraw Hill Education (India) PrivateLimited.
- 3. Oppenheim A., Schafer R., Buck J., "*Discrete Time Signal Processing*", 2nd Edition, Pearson Education.
- 4. B.VenkataRamaniandM.Bhaskar,-*DigitalSignalProcessors*, *Architecture*, *Programming and Applications*, Tata McGraw Hill, 2004.
- 5. L. R. Rabiner and B. Gold, *-Theoryand Applications of Digital Signal Processing* , Prentice-Hall of India, 2006.

Internal Assessment:

Assessment consists of two class tests of 20 marks each. The first class test is to be conducted when approximately 40% syllabus is completed and second class test when additional 40% syllabus is completed. The average marks of both the test will be considered for final Internal Assessment. Duration of each test shall be of one hour.

- 1. Question paper will comprise of 6 questions, each carrying 20marks.
- 2. The students need to solve total 4questions.
- 3. Question No.1 will be compulsory and based on entiresyllabus.
- 4. Remaining question (Q.2 to Q.6) will be selected from all themodules.

Subject Code	Subject Name	Teaching Scheme (Hrs.)			Credits Assigned				
		Theory	Practic	al Tutorial	Theory	Practi	cal Tutor	ial (Fotal
5011	Microelectron ics	04	04		04				04
	Examination Sector					Scheme			
Subject	G1-14		Theor	ry Marks					
Code	Subject Name	Inte	ernal asses			Term	Practical	Oral	Total
Coue		Test 1	Test2	LING OI LODU	End Sem. Exam	Work	& Oral	Orai	IUtai
ECCDLO	Microelectron	20	20	20	80				100
5011	ics								

Course prerequisite:

- Electronics Devices and Circuits-I
- Electronics Devices and Circuits-II

Course objectives:

- To understand integrated circuit biasing using MOSFET.
- To analyze single stage active load MOSamplifier.
- To analyze active load differentialamplifier
- To understand implementation of passive components inICs.

Course outcomes:

- Analyze various constant current source circuit usingMOS
- Design and implement active load MOS amplifier.
- Design and implement active load differential amplifier

Module	Unit	Topics	Hrs.
No.	No.	Basics of MOSFETs	08
	1.1	Introduction to various fabrication process(in brief) Fabrication of NMOS and PMOS transistors along with mask layout diagram, Multi finger transistor, Scaling of MOSFET, Various Short channel effects in MOSFET, Second order effects in MOSFET, MOS as controlled resistor, MOS devicecapacitances	
2.0		Integrated Circuit Biasing & Active Loads using MOSFET	08
	2.1	Current Mirror, cascade current source, Wilson current source, bias independent current source using MOSFET,DC analysis and small signal analysis of MOS active load, DC analysis and small signal analysis of MOS advanced active load	
3.0		Single Stage MOS Active Load amplifiers	08
	3.1	CS amplifier with current source load, CS amplifier with diode connected load, CS amplifier with current source load,Common gate circuit, Cascode amplifier, Double Cascoding, FoldedCascode.	
4.0		Active Load MOSFET Differential Amplifier	10
	4.1	Basic MOS Differential Amplifier, DC transfer characteristics, small signal equivalent analysis, MOS differential amplifier withactive load, MOS differential amplifier with cascode activeload,	
5.0		Passive Device Fabrication in IC	07
	5.1	Fabrication of inductors, fabrication of transformers, fabrication of varactors, and fixed value capacitors.	
6.0		Power Amplifiers	07
	6.1	Class A, class B, Class C, Class D, Class E, Class F using MOSFET Total	48
		IUtai	40

- 1. A.Sedra, K.Smith, adapted by A.Chanorkar -Microelectronic Circuits-Theory and Application Advanced engineering mathematics^{II}, Oxford Higher Education, 7thEdition
- 2. D. Neamen,-Electronic Circuits Analysis and Design^{II}, McGraw Hill Education, 3rdEdition
- 3. B. Razavi, -Design of Analog Integrated Circuits, McGraw Hill Education, IndianEdition

Reference Books:

1. B. Razavi, IR F MicroelectronicsI, Pearson Publication, 2nd Edition

Internal Assessment:

Assessment consists of two class tests of 20 marks each. The first class test is to be conducted when approximately 40% syllabus is completed and second class test when additional 40% syllabus is completed. The average marks of both the test will be considered for final Internal Assessment. Duration of each test shall be of one hour.

End Semester Examination:

3. Question paper will comprise of 6 questions, each carrying 20marks.

- 4. The students need to solve total 4questions.
- 3. Question No.1 will be compulsory and based on entiresyllabus.
- 4. Remaining question (Q.2 to Q.6) will be selected from all themodules.

Subject Code	Subject Name	Т	eaching So (Hrs.		Credits Assigned				
		Theory	Theory Practical Tutorial			Practi	cal Tuto	rial '	Fotal
	TV & Video	04	4		04				04
5012	Engineering								
				Exami	nation Sch	eme			
Subject	Subject		Theor	y Marks					
Code	Subject Name	Inte	ernal asses			Term	Practical	Oral	Total
Coue	_ /			ing. Of fest	End Sem.	Work	& Oral		1 Utal
		Test 1	Test2	1 and Test 2	Exam				
ECCDLO	TV & Video	20	20	20	80				100
5012	Engineering								

Course objectives:

- To understand basic concepts of TV system.
- To understand compressiontechniques
- To introduce to advanced systems and dvb standards

Course outcomes:

- Understand overview of TVsystem.
- Understand details of compressiontechnique.
- Know about different dvbstandards.
- Understand advanced digitalsystems

Module No.	Unit No.	Topics	Hrs.
1.0		Fundamentals of TV system	10
	1.1	Interlaced scanning, Composite video signal, VSB(Vestigial sideband transmission), Channel bandwidth, Study of transmitter and receiver block diagram of monochrome Television	
	1.2	Camera Tubes: Vidicon, Image Orthicon	
2.0		Colour Television	10
	2.1	Colour Fundamentals, Chromaticity diagram, Frequency interleaving, compatibilityconsiderations	
	2.2	NTSC system characteristics, Encoder and Decoder block diagram, PAL system characteristics, Encoder and Decoder block diagram, Comparison of NTSC and PAL systems	
3.0		Digital Video	08
	3.1 3.2 3.3 3.4	Basics of digital videoChroma subsampling:4:4:4,4:2:2,4:2:0,4:1:1 digital video formatsVideo compression standards:MPEG2:DCT coding, codecstructure. Introduction to H.264/MPEG-4 AVC, IntroductiontoH.265Set-Top Box	
4.0	5.4	Digital Video Broadcasting	06
	4.1 4.2	Introduction to DVB-T,DVB-T2,DVB-H,DVB-S,DVB-C Satellite Television	
5.0		Advanced Digital TV Systems	10
	5.1 5.2 5.3 5.4 5.5	MAC MACd2 HDTV,SUHDTV Smart TV and its functions Introduction to IPTV Application of TV system as CCTV	
6.0		Displays & Streaming Media Device	04
	6.1 6.2	LCD,LED Chromcast	
	1	Total	48
	•	· · · · · · · · · · · · · · · · · · ·	•

- 1. Monochrome and colour Television by R.R.Gulathi
- 2. Television and video engineering by A.M.Dhake

Reference Books:

1. Digital Television (Practical guide for Engineers) by Fischer

Websites:

- 1. https://www.dvb.org/resources/public/factsheets
- 2. https://en.wikipedia.org/wiki/Digital_Video_broadcasting

Internal Assessment:

Assessment consists of two class tests of 20 marks each. The first class test is to be conducted when approximately 40% syllabus is completed and second class test when additional 40% syllabus is completed. The average marks of both the test will be considered for final Internal Assessment. Duration of each test shall be of one hour.

- 1. Question paper will comprise of 6 questions, each carrying 20marks.
- 2. The students need to solve total 4questions.
- 3. Question No.1 will be compulsory and based on entiresyllabus.
- 4. Remaining question (Q.2 to Q.6) will be selected from all themodules.

Subject Code	Subject Name	Т	eaching So (Hrs.		Credits Assigned						
		Theory	Practic	al Tutorial	Theory	Practi	cal Tuto	rial (Fotal		
ECCDLO 5013	Finite Automata Theory	04			04				04		
				Exami	nation Sch	eme					
Subject	Subject	T4	Theor ernal asses	y Marks			Due etter l				
Code	Name	Test 1		Avg. Of Test 1 and Test 2	End Sem. Exam	Term Work	Practical & Oral	Oral	Total		
ECCDLO	Finite	20	20	20	80				100		
5013	Automata Theory										

Course prerequisite:

• Digital SystemDesign

Course objectives:

This course provides in-depth knowledge of switching theory and the design techniques of digital circuits, which is the basis for design of any digital circuit. The main objectives are:

- To understand learn basic techniques for the design of digital circuits and fundamental concepts used in the design of digital systems.
- To design combinational logic circuits and its optimization and faultdetection.
- To study Mealy and Moore synchronous and asynchronous sequential circuits design and their applications.

Course outcomes:

- Manipulate simple Boolean expressions using the theorems and postulates of Boolean algebra and to minimize combinational functions.
- Design and analyze small combinational circuits and to use standard combinational functions/ building blocks to build larger more complexcircuits.
- Design and analyze small sequential circuits and devices and to use standard sequential functions/ building blocks to build larger more complexcircuits.
- Design finite state machine understand the fundamentals and areas of applications for the integrated circuits.
- Perform symmetric and cascade threshold function and element

Module No.	Unit No.	Topics	Hrs.
1.0		Combinational Logic	09
	1.1	Notations of sets, Relations and Lattices, Venn diagram	
	1.2	Switching Algebra and functions, Boolean algebras and functions, Minimization of Boolean functions using map method and Tabulation Method, Prime implicant chart, Reduction of the chart, Branching method	
	1.3	Design of combinational Logic circuits, Contact networks, Functional decomposition and symmetric functions. Identification of symmetric functions	
2.0		Threshold Logic & Synthesis of Threshold Networks	06
	2.1	Threshold Logic, Threshold elements, Capabilities and limitations of threshold logic, elementary properties, Linear separability, Unate functions, Synthesis of threshold functions, Cascading of thresholdelements.	
3.0		Testing of Combinational Circuits	09
	3.1	Reliable Design and fault Diagnosis, Fault Detection in combinational circuits, Fault location experiments, Fault Detection by Boolean Differences and path sensitization, Synthesis for testability, Multiple fault detection using map method, failure- Tolerant Design.	
4.0		Sequential Circuits	12
	4.1 4.2 4.3	Synchronous sequential circuits and iterative networks: Memory elements and their excitation functions; Synthesis of synchronous sequential circuits, Capabilities and limitations, State equivalence and Minimization, Minimization of completely specified and Incompletely specified sequential machines, Partition technique, Merger methodsAsynchronous sequential circuits: Hazards, Synthesis, State assignment and minimizationFinite state Machines – Mealy and Moore synchronous and asynchronous sequential circuits Design,	
5.0		Structure and testing of Sequential Circuits	08
	5.1	Structure of sequential Machines, Lattice of closed partitions, StateAssignment using partitions, Reduction of output dependency,Input Independence and Autonomousclock.Homing sequence, synchronizing sequence, Distinguishingsequence, Checking experiments, Machine identification, Recent	
varity of M	lumbai B	Trends/Developments	

6.0	Algorithmic State Machine	04
	Introduction and components of ASM charts, Representation of sequential circuits using ASM charts, Example using ASM chart: 2 bit counter, binary multiplier, Weighing machine etc.	
	Total	48

- 1. Zvi Kohavi and Niraj K. Jha. -Switching and Finite Automata Theory∥, 3 Editions, Cambridge UniversityPress.
- 2. Zvi Kohavi, "Switching Theory and Finite Automata", 2nd edition, Tata McGrawHill
- 3. R. P.Jain, -Switching Theoryand Logic Design^{II}, Tata McGraw Hill Education, 2003.
- 4. Lee Samuel C., Modern Switching Theory and Digital Design, Prentice HallPTR

Reference Books:

- 1. MorrisMano, -Digital Logic and ComputerDesign I, Pearson Education
- 2. SamuelLee, -Digital Circuits and Logic design ||, Prentice Hall.
- 3. William I.Fletcher, -AnEngineering Approach toDigital Design^{||}, Prentice Hall.
- 4. John F. Wakerly, -Digital Design -Principles and Practices , Pearson Education
- 5. A.AnandKumar, "SwitchingTheoryandLogicDesign", PHILearningprivatelimited, 2014

Internal Assessment:

Assessment consists of two class tests of 20 marks each. The first class test is to be conducted when approximately 40% syllabus is completed and second class test when additional 40% syllabus is completed. The average marks of both the test will be considered for final Internal Assessment. Duration of each test shall be of one hour.

- 1. Question paper will comprise of 6 questions, each carrying 20marks.
- 2. The students need to solve total 4questions.
- 3. Question No.1 will be compulsory and based on entiresyllabus.
- 4. Remaining question (Q.2 to Q.6) will be selected from all themodules.

Subject Code	Subject Name	Т	eaching S (Hrs		Credits Assigned					
		Theory	Practi	cal Tutorial	Theory	Practi	cal Tuto	rial	Total	
ECCDLO 5014	Data Compression & Encryption	04			04				04	
Examination Scheme Theory Marks										
Subject Code	Subject Name	Int	ernal asse			Term Work	Practical & Oral	Oral	Total	
		Test 1	Test2	INGO OF ICSU	End Sem. Exam	W ULK	& Oral			
ECCDLO	Data	20	20	20	80				100	
5014	Compression & Encryption									

Course objectives:

To teach the students

- Lossless and Lossy compression techniques for different types ofdata.
- Data EncryptionTechniques.
- Network and WebSecurity.

Course outcomes:

- Implement text, audio and video compressiontechniques.
- Understand Symmetric and Asymmetric Key Cryptographyschemes.
- Understand networksecurity.

Module No.	Unit No.	Topics	Hrs.
1.0		Introduction to Data Compression	12
	1.1	Data Compression : Modelling and Coding, Statstical Modelling, Dictionary Schemes, LZ, Lossy Compression	
	1.2	Shannon – Fano Algorithm, Huffman Algorithm, Adaptive Huffman Coding	
	1.3	Difficulties in Huffman Coding, Arithmetic Coding – Decoding, Dictionary Based Compression, Sliding Window Compression: LZ- 77, LZ-78, LZW	
2.0		Image Compression	06
	2.1	DCT, JPEG, JPEG – LS, Differential Lossless Compression, DPCM, JPEG – 2000 Standards	
3.0		Video and Audio Compression	08
	3.1	Analog Video, Digital Video, MPEG – 2, H – 261 Encoder and Decoder	
	3.2	Sound, Digital Audio, μ-Law and A-Law Companding, MPEG – 1 Audio Layer (MP3 Audio Format)	
4.0		Data Security	06
	4.1	Security Goals, Cryptographic Attacks, Techniques	
	4.2	Symmetric Key: Substitution Cipher, Transposition Cipher, Stream and Block Cipher	
	4.3	DES, AES	
5.0		Number Theory and Asymmetric Key Cryptography	08
	5.1	Prime Numbers, Fermat's and Euler's Theorem, Chinese Remainder Theorem, Discreet Logarithms	
	5.2	Principles of Public Key Crypto System, RSA	
	5.3	Key Management, Deffie-Hellman Key Exchange	
	5.4	Message Integrity, Message Authentication and Hash Functions, SHA, H MAC, Digital Signature Standards	
6.0		Network Security	08
	6.1	Email, PGP, S/MIME, Intrusion Detection System	
	6.2	Web Security Considerations, SSL Architecture,SSL MessageFormats, TLS, Secure ElectronicTransactions	
	6.3	Kerberos, X.509 Authentication Service, Public Key Infrastructure	
		Total	48

- 1. Mark Nelson, Jean-Loup Gailly, The Data Compression Book , 2ndedition, BPB Publications
- 2. Khalid Sayood, IIntroduction to Data CompressionII, 2nd Edition MorganKaufmann.
- 3. William Stallings, -Cryptography and Network Security Principles and Practices 5thEditionl, PearsonEducation.
- 4. BehrouzA.Forouzan, -Cryptographyand Network Securityl, TataMcGraw-Hill.

Reference Books:

- 1. David Salomon, -Data Compression: TheComplete Referencell, Springer.
- 2. MattBishop, -ComputerSecurityArt and Sciencell, Addison-Wesley.

Internal Assessment:

Assessment consists of two class tests of 20 marks each. The first class test is to be conducted when approximately 40% syllabus is completed and second class test when additional 40% syllabus is completed. The average marks of both the test will be considered for final Internal Assessment. Duration of each test shall be of one hour.

- 1. Question paper will comprise of 6 questions, each carrying 20marks.
- 2. The students need to solve total 4questions.
- 3. Question No.1 will be compulsory and based on entiresyllabus.
- 4. Remaining question (Q.2 to Q.6) will be selected from all themodules.

Subject Code	Subject Name	Teaching Scheme (Hrs.)TheoryPracticalTutorial			Credits Assigned					
					Theory	TW/Pracs	Tutorial	Total		
ECL501	Microproces sors & Peripherals Interfacing Laboratory		02			1		1		

		Examination Scheme									
Subject	Subject		The	ory Marks							
Subject Subject Code Name		Internal assessment			End Sem.	Term	Practical	Oral	Total		
Couc		Test 1	Test2	Avg. Of Test 1 and Test 2	Exam	Work	& Oral	Orai	TULAI		
ECL501	Microproces sors & Peripherals Interfacing Laboratory					25	25		50		

Suggested Experiment List

Experiments can be conducted on Assembler, Emulator or Hardware kits, in Assembly language.

- To write an assembly language program to perform 8-bit addition using multiple addressing modes, viz., direct, indirect, register, etc. addressingmode.
- To write an assembly language program to perform 16-bit Logical operations, viz., AND, OR, XOR, NAND, etc.
- To write an assembly language program to perform 32-bitSubtraction
- To write an assembly language program to generate 10 msec delay using software (register) and 8254
- To write an assembly language program to move 10 memory locations using String Instruction
- To write an assembly language subroutine (program) that takes a number as input and returns the square ofit
- To write an assembly language program for interfaced 7 segment display or keypad or both, through 8255
- To write an assembly language program to read and save value fromADC
- To write an assembly language program to generate square / triangular / ramp waveforms usingDAC
- To write an assembly language program for performing floating point division using 8087
- To write an assembly language program to use INT 21h DOS Functions, viz. read character, write character, get system date,etc

Note: Mini Project can be considered as a part of termwork (Topic based on syllabus)

Term Work:

At least 08 Experiments including 02 simulations covering entire syllabus must be given during the **-Laboratory session batch wise**". Computation/simulation based experiments are also encouraged. The experiments should be students centric and attempt should be made to make experiments more meaningful, interesting and innovative. Application oriented one mini-project can be conducted for maximum batch of four students.

Term work assessment must be based on the overall performance of the student with every experiments/tutorials and mini-projects (if included) are graded from time to time. The grades will be converted to marks as per **-Choice BasedCredit and Grading System**" manual and should be added and averaged. Based on above scheme grading and term work assessment should bedone.

The practical and oral examination will be based on entire syllabus.

Subject Code	Subject Name	Tea	aching Sche (Hrs.)	me	Credits Assigned				
		Theory	Practical	Tutorial	Theory	TW/Pracs	Tutorial	Total	
ECL502	Digital Communicat ion Laboratory		02			1		1	

		Examination Scheme									
Subject	Subject	Theory Marks									
Subject Subject Code Name		Internal assessment			End Sem.	Term	Practical & Oral	Oral	Total		
Code		Test 1	Test2	Avg. Of Test 1 and Test 2	Exam Work		& Oral	orur	iotai		
ECL502	Digital Communicat ion Laboratory					25	25		50		

Experiments should be performed on Bread-board or on experimentation kits.

Suggested Experiment List

- To understand sampling theorem and reconstruction
- To understand Various linecodes
- To observe the performance of Return to Zero (RZ) types of linecode
- To observe the performance of Non- Return to Zero (NRZ) types of linecode
- Modulation and Demodulation of Binary Amplitude ShiftKeying
- Modulation and Demodulation of Binary Frequency ShiftKeying
- Modulation and Demodulation of Binary Phase ShiftKeying
- Modulation and Demodulation of Quadrature Phase ShiftKeying
- To observe the effect of signal Distortion usingEYE-Diagram
- To Study and perform Linear Blockcodes
- To Study and perform cycliccodes

Note: Mini Project can be considered as a part of termwork (Topic based on syllabus)

Term Work:

At least 08 Experiments including 02 simulations covering entire syllabus must be given during the **-Laboratory session batch wise**". Computation/simulation based experiments are also encouraged. The experiments should be students centric and attempt should be made to make experiments more meaningful, interesting and innovative. Application oriented one mini-project can be conducted for maximum batch of four students.

Term work assessment must be based on the overall performance of the student with every

experiments/tutorials and mini-projects (if included) are graded from time to time. The grades willbe converted to marksas per **-Choice BasedCredit and Grading System**" manual and should be added and averaged. Based on above scheme grading and term work assessment should bedone.

The practical and oral examination will be based on entire syllabus.

Subject Code	Subject Name	Teaching Scheme (Hrs.)			Credits Assigned					
		Theory	Practical	Tutorial	Theory	TW/Pracs	Tutorial	Total		
ECL503	Business Communicat ion & Ethics Laboratory	2 (classwise)	2 (batch wise)			2		2		

		Examination Scheme								
Subject	Subject	Theory Marks								
Code	Name	Internal assessment			End Sem.	Term Work	Practical & Oral	Oral	Total	
Code		Test 1	Test2	Avg. Of Test 1 and Test 2	End Sem. Exam	Work	& Oral	Olui	iotai	
ECL503	Business Communicat ion & Ethics Laboratory					50			50	

Course objectives:

To teach the students

- To inculcate professional and ethicalattitude.
- To enhance effective communication and interpersonalskills.
- To build multidisciplinary approach towards all lifetasks.

Course outcomes:

- Design a technical document using precise language, suitable vocabulary and aptstyle.
- Develop the life skills/ interpersonal skills to progress professionally by building stronger relationships.
- Demonstrate awareness of contemporary issues knowledge of professional and ethical responsibilities.
- Apply the traits of a suitable candidate for a job/higher education, upon being trained in the techniques of holding a group discussion, facing interviews and writingresume/SOP.
- Deliver formal presentations effectively implementing the verbal and non-verbalskills.

Module No.	Unit No.	Topics	Hrs.
1.0	110.	Report Writing	05
	1.1	Objectives of Report Writing	
	1.2	Language and Style in a report	
	1.3	Types : Informative and Interpretative (Analytical, Survey and Feasibility) and Formats of reports (Memo, Letter, Short and Long Report)	
2.0		Technical Writing	03
	2.1	Technical Paper Writing (IEEE Format)	
	2.2	Proposal Writing	
3.0		Introduction to Interpersonal Skills	09
	3.1	Emotional Intelligence	
	3.2	Leadership and Motivation	
	3.3	Team Building	
	3.4	Assertiveness	
	3.5	Conflict Resolution and Negotiation Skills	
	3.6	Time Management	
	3.7	Decision Making	
4.0		Meetings & Documentations	02
	4.1	Strategies for conducting effective meetings	
	4.2	Notice, Agenda and Minutes of a meeting	
	4.3	Business meeting etiquettes	
5.0		Introduction to Corporate Ethics	02
	5.1	Professional and work ethics (responsible use of social media - Facebook, WA, Twitter etc.)	
	5.2	Introduction to Intellectual Property Rights	
	5.3	Ethical codes of conduct in business and corporate activities (Personal ethics, conflicting values, choosing a moral response and	
6.0		making ethical decisions) Employment Skills	07
0.0	6.1	Group Discussion	07
	6.2	Resume Writing	
	6.3	Interview Skills	
	6.4	Presentation Skills	
	6.5	Statement of Purpose	
		Total	28
	1		

References

- 1. Fred Luthans, "Organizational Behavior", McGraw Hill, edition
- 2. Lesiker and Petit, "Report Writing for Business", McGraw Hill, edition
- 3. Huckin and Olsen, "Technical Writing and Professional Communication", McGrawHill
- 4. Wallace and Masters, *"Personal Development for Life and Work"*, ThomsonLearning, 12th edition
- 5. Heta Murphy, "Effective Business Communication", Mc Graw Hill, edition
- 6. Sharma R.C. and Krishna Mohan, "Business Correspondence and Report Writing", Tata McGraw-HillEducation
- 7. Ghosh, B. N., "Managing Soft Skills for Personality Development", Tata McGrawHill.
- 8. Lehman, Dufrene, Sinha,-BCOMI, CengageLearning, 2ndedition
- 9. Bell, Smith, —Management Communication Wiley India Edition, 3rdedition.
- 10. Dr. Alex, K., Soft Skills, S Chand and Company
- 11. Subramaniam, R., -Professional Ethics Oxford UniversityPress.
- 12. Robbins Stephens P., -Organizational Behavior ,Pearson Education
- 13. https://grad.ucla.edu/asis/agep/advsopstem.pdf

List of Assignments:

- 1. Report Writing(Theory)
- 2. TechnicalProposal
- 3. Technical Paper Writing (Paraphrasing a published IEEE Technical Paper)
- 4. Interpersonal Skills (Group activities and Role plays)
- 5. Interpersonal Skills (Documentation in the form of soft copy or hardcopy)
- 6. Meetings and Documentation (Notice, Agenda, Minutes of Mock Meetings)
- 7. Corporate ethics (Case studies, Roleplays)
- 8. Writing Resume and Statement of Purpose

Term Work:

Term work will consist of all assignments from the list. The distribution of marks for term

Work will be as follows:

BookReport	(10)Marks
Assignments	(10)Marks
ProjectReportPresentation	(15)Marks
GroupDiscussion	(10)Marks
Attendance	. (05)Marks
TOTAL:	. (50)Marks

Subject Code	Subject Name	Teaching Scheme (Hrs.)Theory Practical Tutorial		eme	Credits Assigned			
				Theory	TW/Pracs	Tutorial	Total	
ECL504	Open Source		2			1		1
	technology							
	for							
	Communicat							
	ion Lab							

				Examin	ation Sche	eme								
Subject	Subject		The	ory Marks										
Code	Subject Name	Inte	ernal ass	essment	End Sem.	Term Work	Practical & Oral	Oral	Total 50					
Coue		Test 1	Test2	Avg. Of Test 1 and Test 2	End Sem. Exam	Work	& Oral	Ulai						
ECL504	Open Source technology for Communicati on Lab					25	25		50					

Prerequisites:

- Principals of CommunicationEngineering
- Digital SystemDesign
- Signals and Systems
- Electronics Circuits and Devices

Course objectives:

- Introduction to open source tools for communicationlab.
- To simulate and analyze the various parameters of communication systems.
- To understand and implement the communication system/subsystem.

Course outcomes:

- Learn open source programming tools for communicationtechnology.
- Simulate and analyze the performance of communication system.
- Implement the communication system/subsystem.

Sample List of Experiments:

Note: These are	few examples of (experiments; teacher	rs mav nrenare f	heir own list
note. These are	rew examples of	experiments, teache	το πιαγ μτυματύ τ	men own nst.

Sr. No	Title	Resource
1	Installation of	See the E-resource Links
	a. Python, NumPy and commPy	
	or	
	b. Octave	
	or	
	c. Scilab	
	or	
	d. Xilinx using HDL	
	Or e. LT SPICE	
	Or	
	f. SEQUEL	
	Note: Any one tool or a combination of tools .	
	-	
2	Write a program to represent analog signal to digital	http://www.scilab.in/file
	signal (A to D conversion)	s/textbooks/ProfSenthik
		umar/DC.pdf
3	Write a program to generate basic functions	See the E-resource Links
	a. Unit Impulse Signal	
	b. Unit StepSignal	
	c. Generate RampSignal	
	d. ExponentialSequence	
	e. Generate SineSequence	
	f. CosSequence	
4	Write a program to perform convolution and correlation	See the E-resource Links
	on the given signal.	
5	Plot the ASK, FSK and PSk Waveforms using	See the E-resource Links
	scilab/python	
6	Write a program to apply Low/High Pass Filter on the	See the E-resource Links
	given signal.	
7	Write a program to read a speech signal and plot it and	See the E-resource Links
	play it.	

8	Write a program to apply Low/High Pass Filter on the given signal.	See the E-resource Links
9	Write a code to design Butterworth/Chebyshev filter using Scilab/Octave/Python.	See the E-resource Links
10	Write a program to calculate Hamming distance using Scilab/python.	See the E-resource Links
11	Encoding and decoding of convolutional codes	1. <u>https://github.com/vee</u> <u>resht/CommPy/blob/mas</u> <u>ter/commpy/examples/c</u> <u>onv_encode_decode.py</u> 2. <u>https://media.readthed</u> <u>ocs.org/pdf/commpy/late</u> <u>st/commpy.pdf</u>
12	Design and programming of of 1-bit Full adder and testing using Testbench.	See the E-resource Links
13	Design and programming of 4-bit adder using Full adder and testing using Testbench	See the E-resource Links
14	Design and programming of 8:1 Mux and testing using Testbench	See the E-resource Links
15	Design and programming of 3:8 Decoder and testing using Testbench	See the E-resource Links
16	Design and programming of D Latch and D Flip Flop and testing using Testbench	See the E-resource Links
17	Design and programming of T FF and testing using Testbench	See the E-resource Links
18	Design and programming of Counter and testing using Testbench	See the E-resource Links
19	Design and programming of RAM and testing using Testbench	See the E-resource Links
20	Design and Programming of FSM and testing using	See the E-resource Links

	Testbench	
21	Design and Simulation of Basic diode Circuits like Clipper, Clapper, Voltage Doubler using Sequel or LT Spice	See the E-resource Links
22	Design and simulation of single stage and Multistage BJT amplifier using Sequel or LT SPICE	See the E-resource Links
23	Design and simulation of Differential amplifier and current mirror circuit using Sequel or LT SPICE	See the E-resource Links
24	Design and Simulation of Basic Op-circuits like Inverting amplifier, Non-Inverting amplifier, Difference amplifier, I to V convertor, V to I Convertor etc using Sequel ot LT SPICE.	See the E-resource Links
25	Design and Simulation of oscillators and Filters using Op-amp using LT SPICE or Sequel.	See the E-resource Links
26	Simulation of non-linear applications of Op-amp like Schmitt Trigger, Window Detector, Precision Rectifier, Square Wave Generator etc using LT SPICE or Sequel.	See the E-resource Links

List of Mini projects:

Note: These are few examples of mini projects; teachers may prepare their own list.

- 1. Implementing liner block code of(7,4).
- 2. Implementing FSK TX and RX.
- 3. Implementing Nyquist criteria with noisyenvironment.

Suggested List of Mini Projects on Xilinx using HDL Programming

- 4. 16 bitMultiplier
- 5. 32 Bit CLA adder
- 6. Shift and AddMultiplier
- 7. GCD Calculator
- 8. 3-bit FIR Filterdesign
- 9. 4 BitALU
- 10. 4-bitComparator
- 11. 2's Complementadder

Suggested List of Mini Projects using LT SPICE or SEQUEI

- 12. Audio Equalizer usingOp-amp.
- 13. Strain Guage amplifierCircuit.
- 14. Synchronous DC-DC BuckConvertor.
- 15. RTD based 4 to 20mA transmittercircuit.

Online Repository Sites:

- 1. Google Drive
- 2. GitHub
- 3. CodeGuru

E-Resources:

- 1. Spoken Tutorial :<u>http://spoken-tutorial.org/</u>
- 2. Scilab: http://www.scilab.org/
- 3. Octave:<u>https://www.gnu.org/software/octave/</u>
- 4. Python: https://www.python.org/
- 5. Xilinx using HDL:<u>https://www.xilinx.com/products/design-tools/ise-design-suite/ise-webpack.html</u>
- 6. LT SPICE : http://www.linear.com/designtools/software/
- 7. SEQUEL: <u>https://www.ee.iitb.ac.in/~sequel/</u>

Note: Mini Project can be considered as a part of termwork (Topic based on syllabus)

Term Work:

At least 08 Experiments covering entire syllabus must be given during the **-Laboratory session batch wise**". Computation/simulation based experiments are also encouraged. The experiments should be students centric and attempt should be made to make experiments more meaningful, interesting and innovative. Application oriented one mini-project can be conducted for maximum batch of four students.

Term work assessment must be based on the overall performance of the student with every experiments/tutorials and mini-projects (if included) are graded from time to time. The grades will be converted to marks as per-Choice BasedCredit and Grading System" manual and should be added and averaged. Based on above scheme grading and term work assessment should bedone.

The practical and oral examination will be based on entire syllabus.

Subject Code	Subject Name	Teaching Scheme (Hrs.)			Credits Assigned			
		Theory	Practical	Tutorial	Theory	TW/Pracs	Tutorial	Total
ECLDLO 5011	Microelectro nics Laboratory			02		1		1

Subject Code				Examir	nation Sch	eme								
	Subject		The	ory Marks										
	Subject Name	Inte	ernal ass	essment	End Sem.	Term Work	Practical & Oral	Oral	Total					
	Ivaille	Test 1	Test2	Avg. Of Test 1 and Test 2	End Sem. Exam	Work	& Oral	Orar	TUtar					
ECLDLO	Microelectro					25			25					
5011	nics													
	Laboratory													

Term Work:

At least 08 tutorials covering entire syllabus must be given during the **-Tutorial sessionbatch** wise"

Term work assessment must be based on the overall performance of the student with every tutorial graded from time to time. The grades will be converted to marks as per **-Choice Based Credit and Grading System**" manual and should be added and averaged. Based on above scheme grading and term work assessment should be done.

Subject Code	Subject Name	Teaching Scheme (Hrs.)			Credits Assigned			
		Theory	Practical	Tutorial	Theory	TW/Pracs	Tutorial	Total
ECLDLO 5012	TV & Video Laboratory			02		1		1

Subject Code				Examir	nation Sch	eme						
	Subject		The	ory Marks								
	Subject Name	Inte	ernal ass	essment	End Sem.	Term Work	Practical & Oral	Oral	Total			
Couc		Test 1	Test2	Avg. Of Test 1 and Test 2	End Sem. Exam	Work	& Oral	Orar	Total			
ECLDLO 5012	TV & Video Laboratory					25			25			

Suggested List of Experiments

- To studyCVS
- Measurement of horizontal and vertical scanningfrequency
- To study sound section of TVreceiver
- To study receiver sections by using fault simulationswitches
- To study DTHreceiver
- To studyHDTV
- To study set top boxtrainer
- To study LCDdisplay
- To study LEDdisplay

Term Work:

At least 8 Practicals/ Tutorials covering entire syllabus must be given during the **-Laboratory session batch wise**". Computation/simulation based experiments are also encouraged. The experiments should be students centric and attempt should be made to make experiments more meaningful, interesting and innovative. Application oriented one mini-project can be conducted for maximum batch of four students.

Term work assessment must be based on the overall performance of the student with every experiments/tutorials and mini-projects (if included) are graded from time to time. The grades will be converted to marks as per **-Choice BasedCredit and Grading System**" manual and should be added and averaged. Based on above scheme grading and term work assessment should bedone.

Subject Code	Subject Name	Teaching Scheme (Hrs.)			Credits Assigned					
		Theory	Practical	Tutorial	Theory	TW/Pracs	Tutorial	Total		
ECLDLO 5013	Finite Automata Theory			02		1		1		

	Subject Name	Examination Scheme									
Subject Code		Theory Marks									
		Inte	ernal ass	essment	End Sem.		Practical	l Oral	Total		
		Test 1	Test2	Avg. Of Test 1 and Test 2	End Sell. Exam		& Oral		Totai		
ECLDLO	Finite					25			25		
5013	Automata										
	Theory										

List of Mini Projects:

- 1. Combinational circuits
- 2. Synchronous sequential circuits (Finite statemachine)
- 3. Asynchronous sequential circuits (Finite statemachine)
- 4. Algorithmic statemachine

Note: Mini Project can be considered as a part of term-work.

Term Work:

At least 8 Tutorials covering entire syllabus must be given during the **-Laboratory session batch wise**". Computation/simulation based experiments are also encouraged. The experiments should be students centric and attempt should be made to make experiments more meaningful, interesting and innovative. Application oriented one mini-project can be conducted for maximum batch of fourstudents.

Term work assessment must be based on the overall performance of the student with every experiments/tutorials and mini-projects (if included) are graded from time to time. The grades will be converted to marks as per **-Choice BasedCredit and Grading System**" manual and should be added and averaged. Based on above scheme grading and term work assessment should bedone.

Subject Code	Subject Name	Teaching Scheme (Hrs.)			Credits Assigned				
		Theory	Practical	Tutorial	Theory	TW/Pracs	Tutorial	Total	
ECLDLO 5014	Data Compression & Encryption		02			1		1	

		Examination Scheme									
Subject	Subject	Theory Marks									
Subject Code	Subject Name	Inte	Internal assessment			Term Work	Practical & Oral	Oral	Total		
		Test 1	Test2	Avg. Of Test 1 and Test 2	End Sem. Exam	Work	& Oral	Ulai	Totai		
ECLDLO	Data					25			25		
5014	Compression										
	& Encryption										

Suggested Practical List:

- HuffmanCode.
- Adaptive HuffmanCode.
- ArithmeticCode.
- LZW Compression and Decompression.
- CompandingImplementation.
- Implementation of DCT.
- RSA and MD5Algorithm.
- PacketAnalyzer.
- PGP (Pretty GoodPrivacy).
- VulnerabilityScanner.
- Intrusion DetectionSystem.
- Firewall.
- SSL

Note: Mini Project can be considered as a part of term-work.

Term Work:

At least 08 Experiments covering entire syllabus must be given during the **-Laboratory session batch wise**". Computation/simulation based experiments are also encouraged. The experiments should be students centric and attempt should be made to make experiments more meaningful,

interesting and innovative. Application oriented one mini-project can be conducted for maximum batch of four students.

Term work assessment must be based on the overall performance of the student with every experiments/tutorials and mini-projects (if included) are graded from time to time. The grades will be converted to marks as per **-Choice BasedCredit and Grading System**" manual and should be added and averaged. Based on above scheme grading and term work assessment should bedone.

Subject Code	Subject Name	Т	Teaching Scheme (Hrs.)			Credits Assigned				
		Theory	Practic	al Tutorial	Theory	Practi	cal Tut	orial	Total	
ECC601	Microcontroll	04	04		04			-	04	
	ers &									
	Applications									
				-						
				Exami	nation Sch	eme				
Subject	Subject	Theory Marks								
Subject Code	Subject Name	Inte	ernal asses	sment		Term	Practica		l Total	
Code	1 (unite			Avg. Of Test	End Sem.	Work	& Ora	Ula	1 10141	
		Test 1	Test2	and Test 2	Exam					
ECC601	Microcontrol	20	20	20	80				100	
	lers &									
	Applications									

Course objectives:

- To develop background knowledge and core expertise inmicrocontrollers.
- To understand peripheral devices and their interfacing tomicrocontrollers.
- To write programs for microcontrollers and their applications in Assembly and EmbeddedC Language.

Course outcomes:

- Understand the detailed architecture of 8051 and ARM7microcontroller.
- Study the in-depth working of the microcontrollers and their Instructionset.
- Interface various peripheral devices to themicrocontrollers.
- Write Assembly language and Embedded C program formicrocontrollers.

Module No.	Unit No.	Topics	Hrs.
1.0		8051 Microcontroller	12
	1.1	Comparison between Microprocessor and Microcontroller	
	1.2	Features, architecture and pin configurations	-
	1.3	CPU timing and machine cycle	-
	-		-
	1.4	Input / Output ports	_
	1.5	Memory organization	_
	1.6	Counters and timers	
	1.7	Interrupts	
	1.8	Serial data input and output	
2.0		8051 Programming	08
	2.1	Instruction set	
	2.2	Addressing mode	
	2.3	Assembler Directives	
	2.4	Programs related to: arithmetic, logical, delay, input, output, timer,	
		counters, port, serial communication, and interrupts	
3.0		8051 Interfacing and Applications	06
	3.1	Interfacing of Display: LED, LCD and Seven Segment display	
	3.2	Stepper Motor and Relay	
	3.3	UART	
4.0		ARM7: A 32 bit Microcontroller	08
	4.1	The RISC and the CISC design philosophy	
	4.2	Concept of Cortex-A, the Cortex-R and the Cortex-M	
	4.3	Features of ARM Microcontroller	_
	4.4	Pipeline Architecture	
	4.5	Registers	
	4.6	Exceptions, Interrupt and Vector Table	
	4.7	Memory Management	
5.0		ARM7 Programming	08
	5.1	Data Processing Instructions	
	5.2	Conditional and Branching Instructions	
	5.3	ARM-THUMB Interworking	
	5.4	Single-Register Load-Store Instructions	
	5.5	Stack Instructions	
	5.6	Software Interrupt Instructions	
6.0		ARM Programming with Embedded C	06
	6.1	General Purpose Input Output	
	6.2	Timer Mode	1
	6.3	Pulse –Width Modulator Configuration	1
	-	Total	48

- M. A. Mazidi, J. G. Mazidi and R. D. Mckinlay, -*The 8051 Microcontroller& Embedded systems*, Pearson Publications, Second Edition2006.
- 2 C.KennethJ.AyalaandD.V.Gadre,-*The8051Microcontroller&Embeddedsystem using* assembly & ,, C^c ||, Cengage Learning, Edition2010.
- SatishShah, -*The8051 Microcontrollers*", Oxford publication first edition 2010.
- ⁴ AndrewSloss,Dominic Symes,andChrisWright,-*ARMSystemDeveloper*"*sGuide* || Morgan Kaufmann Publishers, First Edition2004.
- ⁵ Lyla Das, *-Embedded Systems:An Integrated Approach*∥, Pearson Publication, First Edition 2013
- 6 JamesA.Langbridge,-*ProfessionalEmbeddedArmDevelopment*||,Wrox,JohnWiley Brand& Sons Inc., Edition2014

Internal Assessment:

Assessment consists of two class tests of 20 marks each. The first class test is to be conducted when approximately 40% syllabus is completed and second class test when additional 40% syllabus is completed. The average marks of both the test will be considered for final Internal Assessment. Duration of each test shall be of one hour.

- 1. Question paper will comprise of 6 questions, each carrying 20marks.
- 2. The students need to solve total 4questions.
- 3. Question No.1 will be compulsory and based on entiresyllabus.
- 4. Remaining question (Q.2 to Q.6) will be selected from all themodules.

Subject Code	Subject Name	Т	eaching S (Hrs.		Credits Assigned						
		Theory	Practic	al Tutorial	Theory	Practi	cal Tu	orial	Total		
ECC602	Computer Communicati on Networks	04		04			-	04			
Subject	Examination Scheme Theory Marks										
Subject Code	Subject Name	Inte	ernal asses			Term	Practic		al Total		
coue		Test 1	Test2	Avg. Of Test 1 and Test 2	End Sem. Exam	Work	& Ora	ral Clair 10			
ECC602	Computer Communicati on Networks	20	20	20	80				100		

Course Pre requisite:

• AnalogCommunication

Course objectives:

- To introduce analysis and design of computer and communication networks.
- To design and configure a network for an organization. To implement client-server socket programs.
- To analyse the traffic flow and the contents of protocolframes.

Course outcomes:

- Design a small or medium sized computer network including media types, end devices, and interconnecting devices that meets a customer's specificneeds.
- Perform basic configurations on routers and Ethernet switches.
- Demonstrate knowledge of programming for networkcommunications.
- Learn to simulate computer networks and analyse the simulationresults.
- Troubleshoot connectivity problems in a host occurring at multiple layers of the OSImodel.
- Develop knowledge and skills necessary to gain employment as computer network engineer and network administrator.

Module No.	Unit No.	Topics	Hrs.
1.0		Introduction	06
	1.1	Network Applications	
	1.2	Network Hardware	
	1.3	Network Software	
	1.4	Reference Models, overview of TCP/IP, layer Functions, services, sockets and ports, Encapsulation.	
2.0		Introduction to Physical layer Services and System	08
	2.1	Introduction to physical media, Coax, RJ 45, fiber, twisted pair, DSL, HFC, WiMax, cellular, satellite, and telephone networks, bit transmission, frequency division multiplexing. time division multiplexing.	
3.0		The Data Link Layer	08
	3.1	Data link Layer Design Issues	
	3.2	Error Detection and Correction	
		Elementary Data Link Protocols, Sliding Window Protocols	
		Example Data Link Protocols: HDLC: High-Level Data Link Control,	
		The Data Link Layer in The Internet.	
4.0		The Medium Access Sub- Layer	06
	4.1	Channel Allocation Problem.	
	4.2	Multiple Access Protocols.	
5.0		The Network Layer	10
	5.1	Network Layer Design Issues.	
	5.2	Routing Algorithms.	
	5.3	Congestion Control Algorithms, Quality of Service.	
	5.4	Internetworking.	
	5.5	The Network Layer In The Internet: The IP Protocol, IPv4 header, IP Addressesing, Subnetting.	
	5.6	Internet Control Protocols, The Interior Gateway Routing Protocol:	
	5.0	OSPF, The Exterior Gateway Routing Protocol: BGP.	
6.0		The Transport Layer	10
	6.1	The Transport Service.	10
	6.2	Elements of Transport Protocols.	
	6.3	The Internet Transport Protocol: UDP	
	6.4	The Internet Transport Protocol: TCP:-Introduction to TCP, The TCP Service Model, The TCP Protocol.	
	6.5	The TCP Segment Header.	
	6.6	TCP Connection Establishment, TCP Connection Release.	
	6.7	Modeling TCP Connection Management.	
	6.8	TCP Transmission Policy.	
	6.9	TCP Congestion Control.	
	0.9		

Total 44	48
----------	----

- 1. A. S. Tanenbaum, Computer Networks, 4th edition, PrenticeHall
- 2. B. F. Ferouzan, Data and Computer Communication, Tata McGrawHill.

Reference Books:

- 1. Peterson&Davie, -ComputerNetworksll, 2nd Edition, Morgan Kaufmann.
- 2. Kurose, Ross, —Computer Networkingl, AddisonWesley
- 3. S. Keshav, -An Engg, Approach To ComputerNetworkingl, AddisonWesley.
- 4. W. Richard Stevens, —TCP/IP Volume1, 2, 31, AddisonWesley.
- 5. D.E.Comer, -Computer Networks AndInternets^{||}, PrenticeHall.
- 6. B. F.Ferouzan, -TCP/IP Protocol Suitell, Tata McGrawHill.

Internal Assessment:

Assessment consists of two class tests of 20 marks each. The first class test is to be conducted when approximately 40% syllabus is completed and second class test when additional 40% syllabus is completed. The average marks of both the test will be considered for final Internal Assessment. Duration of each test shall be of one hour.

End Semester Examination:

- 1. Question paper will comprise of 6 questions, each carrying 20marks.
- 2. The students need to solve total 4questions.
- 3. Question No.1 will be compulsory and based on entiresyllabus.

4. Remaining question (Q.2 to Q.6) will be selected from all themodules.

Subject Code	Subject Name	Т	eaching So (Hrs.		Credits Assigned					
		Theory	Practic	al Tutorial	Theory	Practi	cal Tuto	rial	Total	
ECC603	Antenna & Radio Wave Propagation	04			04				04	
Subject	Subject Examination Scheme Subject Theory Marks									
Code	Name	Inte Test 1	ernal asses		End Sem. Exam		Practical & Oral	Ora	Total	
ECC603	Antenna & Radio Wave Propagation	20	20	20	80				100	

Prerequisites:

- Electromagnetic Field
- Two portnetwork
- TransmissionLine

Course objectives:

- To learn fundamental parameters of Antenna
- To learn about linear wire antenna elements and Antennaarrays
- To learn about Special types of Antennas
- To learn about Antenna measurements and radio wavepropagation

Course outcomes:

- Define Basic antenna parameters like radiation pattern, directivity andgain.
- Derive the field equations for the basic radiating elements like linear wire antenna andloop antenna.
- Design of uniform linear and planar antenna arrays using isotropic and directionalSources.
- Implement special types of Antennas like microstrip antennas andreflectors.

Module No.	Unit No.	Topics	Hrs.
1.0	110.	Antenna Fundamentals	08
	1.1	Introduction, Radiation Mechanism, basic antenna parameters, Radiation pattern, radiation power density, radiation intensity, Beamwidth, directivity, Antenna efficiency, Gain, beam efficiency, bandwidth, polarization, input impedance, antenna vector effective length and equivalent areas, Antenna radiation efficiency, FRIIS transmission equation	
	1.2	Basic concepts of Maxwell's equation, vector potential, wave equation, near field and far field radiation, dual equations for electric and magnetic current sources.	
2.0		Wire Elements: Dipoles, Monopoles, Loops and Helical	12
	2.1	Infinitesimal dipole, radiation fields, radiation resistance, radiation sphere, near field, far field directivity, small dipole, finite length dipole, half wave length dipole, linear elements near or on infinite perfect conductors, Monopole antenna, Folded dipole. Design of dipole and monopole antenna	
	2.2	LoopAntenna:Smallcircularloop,comparisonofsmallloopwith short dipole, Ferrite loop, radiation patterns its parameters and their application.	
	2.3	Helical Antennas: Input impedance matching, Axial mode and normal mode propagation, Circular polarization using Helical Antenna	
3.0		Arrays	12
	3.1	Linear arrays, Array of two isotropic point sources, linear arrays of N elements, principle of pattern multiplication applicable to non- isotropic sources, Phase scanning arrays, broadside and End-fire Array, Increased Directivity end fire array, Calculations of Directivity, Beam width, Maxima and null directions for N-element Array.	
	3.2	Introduction to planner and circular arrays	
4.0	3.3	Design of Yagi antenna and Log Periodic antenna Aperture Antennas	06
4.0	4.1	Horn Antennas :E-Plane Sectoral Horn, H-Plane Sectoral Horn, Pyramidal Horn, Conical Horn	00
	4.2	Reflector Antennas: Introduction, Plane Reflector, Corner Reflector, Parabolic Reflector, Design considerations	
5.0		Patch Antenna	04
	5.1	Microstrip antenna (MSA): Introduction, Feeding Techniques, Regular Shape MSAs (Rectangular, Circular, Equilateral Triangular), Design of Regular shape MSAs	
6.0		Antenna Measurements & Wave Propagation	06

 6.2	 Antenna Measurements: Measurement of Antenna parameters: Input Impedance, Radiation Pattern, Gain (Two and Threeantenna method), Polarization. Ground Wave Propagation: Ground waves, effect ofEarth's Curvature on Ground wave propagation, impact of imperfect earth Sky Wave Propagation Ionosphere and Earth magnetic field effect, Critical frequency, Angle of incidence, Maximum usable frequency, Skip distance, Virtual height, Variations in ionosphere and Attenuation and fading of waves in ionosphere Space Wave Propagation 	
	Total	48

- 1. C. A. Balanis, Antenna Theory: Analysis and Design (3rd eds.), John Wiley & Sons, Hoboken, NJ,2005.
- 2. J.D.Kraus, R.J.Marhefka, A.S.Khan-Antennas&WavePropagation , McGrawHill Publications, 4th Edition, 2011
- 3. G. Kumar, K. P. Ray, Broadband Microstrip Antenna, Artech House, 2002.

Reference Books:

- 1. Stutzman, Theile, Antenna Theory and Designl, John Wiley and Sons, 3rdEdition
- 2. R. E. Collin, -Antennasand Radio Wave Propagation^{II}, International Student Edition, McGraw Hill.

Internal Assessment:

Assessment consists of two class tests of 20 marks each. The first class test is to be conducted when approximately 40% syllabus is completed and second class test when additional 40% syllabus is completed. The average marks of both the test will be considered for final Internal Assessment. Duration of each test shall be of one hour.

- 1. Question paper will comprise of 6 questions, each carrying 20marks.
- 2. The students need to solve total 4questions.
- 3. Question No.1 will be compulsory and based on entiresyllabus.
- 4. Remaining question (Q.2 to Q.6) will be selected from all themodules.

Subject Code	Subject Name	Т	eaching S (Hrs		Credits Assigned				
		Theory	Practi	cal Tutorial	Theory	Practi	cal Tuto	rial (Fotal
ECC604	Image Processing & Machine	04			04				04
	Vision								
				Exami	nation Sch	eme			
Subject	Subject		Theo	ory Marks					
Code	Name	Int	ernal asse			Term	Practical	Oral	Total
Coue		Test 1	Test2	Ing. OI ICSU	End Sem. Exam	Work	& Oral	Ulai	10141
ECC604	Image Processing & Machine	20	20	20	80				100

Prerequisites:

- Signals and Systems
- Discrete Time SignalProcessing

Vision

Course objectives:

- To cover the fundamentals and mathematical models in digital image processing and Machine Vision
- To develop time and frequency domain techniques for imageenhancement.
- To expose the students to classification techniques in MachineVision
- To develop Applications using image processing and MachineVision

Course outcomes:

After successful completion of the course student will be able to

- Understand theory and models in imageprocessing.
- Interpret and analyze 2D signals in Spatial and frequency domain through imagetransforms.
- Apply quantitative models of image processing for segmentation and restoration for various applications.
- Find shape using various representation techniques and classify the object using different classificationmethods.

Module No.	Unit No.	Topics	Hrs.
1.0		Digital Image Fundamentals	04
	1.1	Introduction – Origin – Steps in Digital Image Processing , Components, Elements of Visual Perception – Image Sensing and Acquisition, Image Sampling and Quantization – Relationships between pixels, Transformation: Orthogonal, Euclidean, Affine	
	1.2	Color Image Processing: Color Fundamentals Color models.	
2.0		Image Transforms	06
	2.1	1-D DFT, 2-D Discrete Fourier Transform and Its Inverse, Some Properties of 2D DFT ,Walsh -Hadamard, Discrete Cosine	
		Transform, Haar Transform	
3.0		Image Enhancement	08
	3.1	Image Negative, Log Transform, Power Law transform, Histogram equalization and Histogram Specification	
	3.2	SpatialDomain :BasicsofSpatialFiltering,TheMechanicsof Spatial Filtering, Generating Spatial Filter Masks–Smoothing and Sharpening SpatialFiltering	
	3.3	Frequency Domain :, The Basics of Filtering in the Frequency Domain, Smoothing and Sharpening frequency domain filters – Ideal, Butterworth and Gaussian filters, Laplacian, Unsharp Masking and Homomorphic filters	
4.0		Morphological & Image Restoration	06
	4.1	Morphology : Erosion and Dilation, Opening and Closing, TheHitor-Miss Transformation.	
	4.2	Restoration: Noisemodels–MeanFilters–OrderStatistics– Adaptive filters – Band reject Filters – Band pass Filters – Notch Filters	
5.0		Patch Antenna	12
	5.1	Point, Line, and Edge Detection: Detection of Isolated Points, Line detection, edge models, basic and advance edge detection, Edge linking and boundary detection, Canny's edge detection algorithm	
	5.2	Thresholding : Foundation, Role of illumination, Basic Global thresholding	
	5.3	Region Based segmentation : Region Growing, Region Splitting and merging	
	5.4	Region Identification , chain code, simple geometric border representation, Fourier Transform of boundaries, Boundary description using segment sequences, B-spline representation	
6.0		Boundary Description & Object Recognition	12

	Texture: Statistical Texture Description Methods- Methods based on spatial frequencies, co-occurrence matrices, edge frequency, primitive length, Law's texture energy measures	
	Object Recognition Knowledge representation, Classification Principles, Classifier setting, Classifier Learning, Support vector machine, clusteranalysis	
	Total	48

- 1 Milan Sonka, Vaclav Hlavac, Roger Boyle, -Image Processing, Analysis, and Machine Vision Cengage Engineering, 3rd Edition, 2013
- 2 Gonzalesand Woods, -Digital Image Processing^{II}, Pearson Education, India, Third Edition,

Reference books:

- 1 AnilK.Jain,-FundamentalsofImageProcessingl,PrenticeHallofIndia,FirstEdition, 1989.
- 2 WPratt, -DigitalImageProcessing||, WileyPublication, 3rdEdition, 2002

Internal Assessment:

Assessment consists of two class tests of 20 marks each. The first class test is to be conducted when approximately 40% syllabus is completed and second class test when additional 40% syllabus is completed. The average marks of both the test will be considered for final Internal Assessment. Duration of each test shall be of one hour.

- 1. Question paper will comprise of 6 questions, each carrying 20marks.
- 2. The students need to solve total 4questions.
- 3. Question No.1 will be compulsory and based on entiresyllabus.
- 4. Remaining question (Q.2 to Q.6) will be selected from all themodules.

Subject Code	Subject Name	Т	eaching So (Hrs.		Credits Assigned						
		Theory	Practic	al Tutorial	Theory	Practi	cal Tuto	rial	Total		
ECCDLO 6021	Digital VLSI Design	04			04				04		
			Examination Scheme								
Subject	Subject		Theor	ry Marks							
Code	Name	Inte	ernal asses			Term	Practical	Oral	Total		
Coue		Test 1	Test2	ing. OI ICSU	End Sem. Exam	Work	& Oral	Orai	IUtai		
ECCDLO 6021	Digital VLSI Design	20				100					

Prerequisites:

- Digital SystemDesign
- Microelectronics

Course objectives:

- To highlight the circuit design issues in the context of Digital VLSItechnology
- A profound understanding of Digital VLSI design circuits using different designstyles.
- To provides an exposure to RTL design and programming

Course outcomes:

- Understand the semiconductor technology, scaling andperformance.
- Realize logic circuits with different designstyles.
- To understand operation of memory, storage circuits and data pathelements.
- Simulate and synthesize digital circuits using HDLlanguage.
- Demonstrate an understanding of system level design issues such as protection, clocking, and routing.
- Learn the RTL design techniques and methodologies

Module No.	Unit No.	Topics	Hrs.					
1.0		MOS Circuit Design Styles	10					
	1.1	Static CMOS, Dynamic CMOS, Pseudo NMOS, Domino, C ² MOS, NORA logic, NP Domino logic						
	1.2	Realization of Multiplexer (upto 4:1 Mux), Encoder, Decoder, SR Latch, JK FF, D FF, 1 Bit Shift Register with different design styles and their layouts						
2.0		Memory and Storage circuits	08					
	2.1	ROM array, SRAM (operation, design strategy, leakage currents, read /write circuits), layout of SRAM						
	2.2	DRAM (Operation of 1T, 3T, operation modes, leakagecurrents, refresh operation, Input-Output circuits), layout of DRAM						
	2.3	Flash memory: NAND and NOR flash memory						
3.0		Data path design	08					
	3.1	Full adder, Ripple carry adder, CLA adder, Carry Skip Adder, Carry Save Adder and carry select adder						
	3.2	Array Multiplier						
	3.3	Barrel shifter						
4.0		VLSI Clocking, Protection and Interconnect	06					
	4.1	CMOS clocking styles, pipelined systems, Clock generation, stabilization and distribution						
	4.2	ESD protection, Input circuits, Output circuits, powerdistribution scheme						
	4.3	Interconnect delay model, interconnect scaling and crosstalk						
5.0		Design methods	08					
	5.1	Semicustom, Full custom design, ASIC						
	5.2	PLA, PLD, PAL, FPGA						
	5.3	System based and Data path design using HDL						
6.0		RTL Design	08					
	6.1	High Level state machines, RTL design process						
	6.2	Soda dispenser machine, laser based distance measure, Sum of absolute						
	6.3	FIR filter design						
		Total	48					
	1		••					

- ¹ Sung-Mo Kang and Yusuf Leblebici, *-CMOSDigital Integrated CircuitsAnalysisand Design*, Tata McGraw Hill, 3rd Edition, 2012.
- 2 P. Uyemura, -Introduction to VLSICircuits and Systems^{II}, John Wiley&Sons.
- FrankVahid,—DigitalDesignwithRTLdesign,VHDLandVERILOGI,JohnWileyand Sons Publisher2011.

- 4 NeilH.E.Weste, DavidHarrisandAyanBanerjee,-*CMOSVLSIDesign:ACircuitsand Systems Perspective*, Pearson Education, 3rdEdition.
- 5 Samir Palnitkar, Verilog HDL: A Guide to Digital Design and Synthesis , PHI, Second Edition
- 6 Douglas L. Perry VHDL: Programming by Example^{II}, McGrawHill, 4thEdition

Reference Books:

- Jan M. Rabaey, Anantha Chandrakasan and Borivoje Nikolic, -Digital Integrated Circuits: A Design Perspectivel, Pearson Education, 2ndEdition..
- 2 Volnei A. Pedroni,—Circuit Design and Simulation with VHDLI, MIT Press, 2ndEdition

Internal Assessment:

Assessment consists of two class tests of 20 marks each. The first class test is to be conducted when approximately 40% syllabus is completed and second class test when additional 40% syllabus is completed. The average marks of both the test will be considered for final Internal Assessment. Duration of each test shall be of one hour.

- 1. Question paper will comprise of 6 questions, each carrying 20marks.
- 2. The students need to solve total 4questions.
- 3. Question No.1 will be compulsory and based on entiresyllabus.
- 4. Remaining question (Q.2 to Q.6) will be selected from all themodules.

Subject Code	Subject Name	Т	eaching S' (Hrs.		Credits Assigned				
		Theory	Practic	al Tutorial	Theory	Practi	cal Tuto	rial '	Total
ECCDLO 6022	Radar Engineering	04			04				04
				Examir	nation Sch	ieme			
Subject	Subject		Theor	ry Marks					
Code	Subject Name	Inte	ernal asses		End	Term	Practical	Oral	Total
Coue		Test 1	Test2	Avg. Of Test 1 and Test 2	Sem. Exam	Work	& Oral	01ul	I Utai
ECCDLO 6022	Radar Engineering	20	20	20	80				100

Prerequisties:

- CommunicationFundamentals
- Electromagnetic field
- Transmission Lines and Antenna

Course objectives:

- To interpret Radarequations
- To explain different types ofradar
- To design RADAR transmitters and receivers for given conditions

Course outcomes:

- Explain generalized concept of RADAR.
- Solve problems using radarequations.
- Describe different types of radar for specificapplication.
- Explain concept of trackingradar.
- Evaluate the design constraints fortransmitter.
- Evaluate the design constraints forreceiver.

Module No.	Unit No.	Topics	Hrs.
1.0		Introduction to Radar	04
	1.1	Basics Radar, Radar equation	
	1.2	Block Diagram, RadarFrequencies	
	1.3	Applications of Radar	
2.0		Radar Equation	08
	2.1	Detection of signal in noise	
	2.2	Receiver Noise and Signal-to-noise Ratio	
	2.3	Probability of detection and false alarm: Simple, complex Targets	
	2.4	Pulse Repetition Frequency	
3.0		MTI and Pulse Doppler Radar	12
	3.1	Introduction to Doppler and MTI radar, Doppler frequency shift	
	3.2	Simple CW Doppler radar, MTI radar block diagram	
	3.3	Delay line canceler	
	3.4	Moving-target-detection	
	3.5	Pulse Doppler radar	
4.0		Tracking Radar	08
	4.1	Monopulse tracking	
	4.2	Conical scan and sequentiallobbing	
	4.3	Limitation of tracking accuracy	
	4.4	Low angle tracking	
5.0		Radar Transmitters	10
	5.1	Radar RF power sources: Klystron, Travelling wave tube	
	5.2	Solid state RF power source: low power transmitter, high power transmitter, Advantages of solid state RF power source	
	5.3	Magnetron: coaxial magnetron	
	5.4	Crossed field amplifiers: CFA operation, modulating a CFA, system	
6.0		implementation Radar Receivers	06
0.0	6.1	Receiver noise figure	00
	6.2	Superheterodyne Receiver	-
	6.3	Radar Display: Types of displays	+
	0.5	Total	48
		IUtai	40

- 1 Merill Skolnik,-IntroductiontoRADARSystems, Tata McGrawHill, Third Edition
- 2 Merill Skolnik,-RadarHandbook, TataMcgrawHill, Second Edition

Reference books:

- 1 Mark A.Richards, James A.Scheer, William A.Holm, -Principles of Modern Radar Basic Principals, ScitechPublishing.
- 2 SimonKingsley, ShaunQuegon, -UnderstandingRadarSystems, ScientechPublishing Inc.
- 3 G.S. N.Raju, -Radar Engineering and Fundamentalsof Navigational Aidsl, I. K International publishing House Pvt.Ltd.

Internal Assessment:

Assessment consists of two class tests of 20 marks each. The first class test is to be conducted when approximately 40% syllabus is completed and second class test when additional 40% syllabus is completed. The average marks of both the test will be considered for final Internal Assessment. Duration of each test shall be of one hour.

- 1. Question paper will comprise of 6 questions, each carrying 20marks.
- 2. The students need to solve total 4questions.
- 3. Question No.1 will be compulsory and based on entiresyllabus.
- 4. Remaining question (Q.2 to Q.6) will be selected from all themodules.

Subject Code	Subject Name	Т	eaching S (Hrs.		Credits Assigned				
		Theory	Practic	al Tutorial	Theory	Practi	cal Tuto	rial	Total
ECCDLO 6023	Database Management System	04			04				04
Examination Scheme Theory Marks									
Subject Code	Subject Name	Inte	ernal asses	ssment		Term	Practical	Oral	Total
Coue		Test 1	Test2	Avg. Of Test 1 and Test 2	End Sem. Exam	Work	& Oral		I Jtai
ECCDLO 6023	Database Management System	20	20	20	80				100

Prerequisites:

• Basic knowledge ofprogramming

Course objectives:

- Learn and practice data modeling using the entity-relationship and developing databasedesigns.
- Understand the use of Structured Query Language (SQL) and learn SQLsyntax.
- Understand the needs of database processing and learn techniques for controlling the consequences of concurrent dataaccess

Course outcomes:

- Understand the different issues involved in the design and implementation of a databasesystem.
- Transform an information model into a relational database schema and to use a data definition language and/or utility to implement the schema using aDBMS.
- Demonstrate an understanding of normalization theory and apply such knowledge to the normalization of adatabase.
- Understand the concepts of constraints, views, concurrency control, deadlock

Module No.	Unit No.	Topics	Hrs.
1.0		Introduction to Databases and Transactions	02
	1.1	Introduction to databases, History of database system, Benefits of Database system over file system, relational databases, database architecture, transaction management	
2.0		Data Models	06
	2.1	The importance of data models, Basic building blocks, Business rules, Evolution of data models (hierarchical, Network, Relational, Entity relationship and object model), Degrees of dataabstraction.	
3.0		Database Design, ER-Diagram and Unified Modeling Language	10
	3.1	Database design and ER Model: overview, ER-Model, Constraints, ER-Diagrams, ERD Issues, weak entity sets, Codd's rules, Relational Schemas, Introduction to UML Relational database model: Logical view of data, keys, integrity rules. Relational Database design: features of good relational database design, atomic domain and Normalization (1NF, 2NF, 3NF, BCNF).	
4.0		Relational Algebra and Calculus	10
	4.1	Relational algebra: introduction, Selection and projection, set operations, renaming, Joins, Division, syntax, semantics. Operators, grouping and ungrouping, relational comparison. Calculus: Tuple relational calculus, Domain relational Calculus, calculus vs algebra, computational capabilities.	
5.0		Constraints, Views and SQL	10
	5.1	What is constraints, types of constrains, Integrity constraints, Views: Introduction to views, data independence, security, updates on views, comparison between tables and views SQL: data definition, aggregate function, Null Values, nested sub queries, Joined relations. Triggers.	
6.0		Transaction management and Concurrency control	10
	6.1	Transaction management: ACID properties, serializability and concurrency control, Lock based concurrency control (2PL, Deadlocks), Time stamping methods, optimistic methods, database recovery management.	
		Total	48

- ASilberschatz,HKorth,SSudarshan,-DatabaseSystem andConcepts ||,FifthEdition McGraw-Hill
- 2 Rob, Coronel, —Database Systemsl, Seventh Edition, CengageLearning.
- Ramez Elmasri, Shamkant B. Navathe, -Fundamentals of Database System^{II}, Seventh Edition, Person.
- 4 G. K. Gupta: —Database Management Systems^I, McGraw –Hill.

Reference Books:

- 1 Peter Rob and Carlos Coronel, -Database Systems Design, Implementation and Management^{II}, Thomson Learning, 5thEdition.
- 2 P.S. Deshpande, -SQLand PL/SQLforOracle11g,BlackBook,Dreamtech Press
- MarkL. Gillenson, Paulraj Ponniah, -Introductionto DatabaseManagement , Wiley
- 4 Raghu Ramkrishnanand Johannes Gehrke, -Database Management Systems^I, TMH
- 5 Debabrata Sahoo -Database Management Systems Tata McGraw Hill, Schaum's Outline

E-Resources:

- 1. https://www.tutorialspoint.com/dbms/index.htm
- 2. https://www.studytonight.com/dbms/
- 3. https://beginnersbook.com/2015/04/dbms-tutorial/
- 4. https://www.w3schools.in/dbms/
- 5. <u>https://www.tutorialcup.com/dbms</u>

Internal Assessment:

Assessment consists of two class tests of 20 marks each. The first class test is to be conducted when approximately 40% syllabus is completed and second class test when additional 40% syllabus is completed. The average marks of both the test will be considered for final Internal Assessment. Duration of each test shall be of one hour.

- 1. Question paper will comprise of 6 questions, each carrying 20marks.
- 2. The students need to solve total 4questions.
- 3. Question No.1 will be compulsory and based on entiresyllabus.
- 4. Remaining question (Q.2 to Q.6) will be selected from all themodules.

Subject Code	Subject Name	Т	Teaching Scheme (Hrs.)			Credits Assigned				
		Theory	Practic	al Tutorial	Theory	Practi	cal Tuto	rial '	Total	
ECCDLO	Audio	04			04				04	
6024	Processing									
			Examination Scheme							
Subject	Subject		Theor	y Marks						
Code	Subject Name	Inte	ernal asses	ssment		Term	Practical	Oral	Total	
Coue		Test 1	Test2		End Sem. Exam	Work	& Oral	Orai	TUtal	
ECCDLO 6024	Audio Processing	20	20	20	80				100	

Prerequisites

• SignalSystem

Course objectives:

- To understand basic concepts and methodologies for the analysis and modeling of speechsignal.
- To characterize the speech signal as generated by a speech productionmodel.
- To understand the mechanism of speech and audio perception.
- To understand the digital representation of the speechwaveform.
- To perform the analysis of speech signal using STFT.
- To extract the information of the speech or audiosignals.
- To provide a foundation for developing application in this field.

Course outcomes:

- Demonstrate advanced Knowledge in Digital model representation of speechsignal.
- Design and implement algorithms for processing speech and audio signals considering the properties of acoustic signals and humanhearing.
- Analyze speech signal to extract the characteristic of vocal tract (formants) and vocal cords (pitch).
- Formulate and design a system for speech recognition and speakerrecognition.
- Acquired knowledge about audio and speech signal estimation and detection.

Module No.	Unit No.	Topics	Hrs.
1.0		Introduction	06
	1.1	Review of digital signal and systems, Transforms representations of signal and systems, Sampling Theorem, Goertzel algorithm, Chirp algorithm.	
2.0		Digital Models for Speech signals	06
	2.1	Speech production and acoustic tube modeling, acoustic phonetics, anatomy, and physiology of the vocal tract and ear, hearing and perception.	
3.0		Digital Representations of the Speech Waveform	08
	3.1	Sampling speech signals, Instantaneous quantization, Adaptive quantization, Differential quantization, Delta Modulation, Differential PCM, Comparison of systems, Direct digital code conversion.	
4.0		Time Domain Models for Speech Processing	12
	4.1	Time dependent processing of speech, Short time energy and average magnitude, Short time average zero crossing rate, Speech V/S silence discrimination using energy & Zero crossings, Pitch period estimation, Short time autocorrelation function, Short time average magnitude difference function, Pitch period estimation using autocorrelation function, Mediansmoothing.	
5.0		Short time Fourier Transform	10
	5.1	Introduction- Definition and Properties, Fourier Transform Interpretation ,Linear Filtering Interpretation ,Sampling rates of X_n (e^{jw}) in Time and Frequency ,Filter Bank Summation Method of Short -Time Synthesis ,Overlap Addition Method for Short -Time Synthesis.	
6.0		Speech and Audio Processing	06
	6.1	Vocoder- Voice excited channel vocoder, Voice excited and error signal excited LPC vocoders. Adaptive predictive coding of speech, Auditory Modeling. Audio signal processing for Music applications. Speech recognition pattern comparison techniques, Artificial Neural Network.	
		Total	48
	1		

- L RRabiner and SWSchafer, -Digital processing of speech signals , Pearson Education, 2009.
- 2. L R Rabiner, B H Juang, B Yegnanarayana, -Fundamentals of speech Recognition[∥], Pearson Education,1993.

Reference Books

- 1 ThomasFQuateri, -Discrete TimeSpeech Signal Processing-Pearson Edition, 2006.
- 2. Ben Goldand NelsonMorgan, -Speech&AudioSignal Processing||,wiley,2007.
- 3 Douglas O Shaughnessy, -Speech Communications^{||}, 2ndEdition, Oxford university press,2000.

Internal Assessment:

Assessment consists of two class tests of 20 marks each. The first class test is to be conducted when approximately 40% syllabus is completed and second class test when additional 40% syllabus is completed. The average marks of both the test will be considered for final Internal Assessment. Duration of each test shall be of one hour.

- 1. Question paper will comprise of 6 questions, each carrying 20marks.
- 2. The students need to solve total 4questions.
- 3. Question No.1 will be compulsory and based on entiresyllabus.
- 4. Remaining question (Q.2 to Q.6) will be selected from all themodules.

Subject Code	Subject Name	Te	aching Sche (Hrs.)	eme	Credits Assigned			
		Theory	Practical	Tutorial	Theory	TW/Pracs	Tutorial	Total
ECL601	Microcontrol ler & Applications Laboratory		02			1		1

			Examination Scheme									
Subject	Subject	Theory Marks										
Code	Subject Name	Inte	Internal assessment		EndSem. Term		Practical & Oral	Oral	Total			
Coue		Test 1	Test2	Avg. Of Test 1 and Test 2	Enusem. Exam	Work	& Oral	Olui	i otai			
ECL601	Microcontrol ler & Applications Laboratory					25	25		50			

Suggested Experiment List

- 1. Perform Arithmetic and LogicalOperations
- 2. Transfer of data bytes between Internal and ExternalMemory
- 3. Experiments based on General Purpose Input-Output, Timers, Interrupts, Delay, etc
- 4. Interfacing of LED, LCD, Stepper Motor, UART

Mini project based on any application related to 8051 or ARM7 can be implemented.

Note: Mini Project can be considered as a part of term-work.

Term Work:

At least 08 Experiments including 02 simulations covering entire syllabus must be given during the **-Laboratory session batch wise**". Computation/simulation based experiments are also encouraged. The experiments should be students centric and attempt should be made to make experiments more meaningful, interesting and innovative. Application oriented one mini-project can be conducted for maximum batch of four students.

Term work assessment must be based on the overall performance of the student with every experiments/tutorials and mini-projects (if included) are graded from time to time. The grades will be converted to marks as per -Choice BasedCredit and Grading System" manual and should be added and averaged. Based on above scheme grading and term work assessment should bedone.

The practical and oral examination will be based on entire syllabus.

Subject Code	Subject Name	Teaching Scheme (Hrs.)			Credits Assigned					
		Theory	Practical	Tutorial	Theory	TW/Pracs	Tutorial	Total		
ECL602	Computer		02			1		1		
	Communicati									
	on Network									
	Laboratory									

			Examination Scheme									
Subject	Subject		The									
Subject Code	Subject Name	Internal assessment			End	Term	Practical	Oral	Total			
Coue	1 (unite	Test 1Test2Avg. Of Test 1 and Test 2		Sem.	Work	& Oral	Ulai	Totai				
		I tot I	10312	1 and Test 2	Exam							
ECL602	Computer					25	25		50			
	Communicatio											
	n Network											
	Laboratory											

Suggested Experiment List

- 1. Create a Virtual Network using NETKIT emulator and use networking commands like route, arp, netstat, traceroute, ping on createdtopology.
- 2. To study installation and configuration of NS 2.35 simulator.
- 3. Design a connectionless and connection oriented network topology for static routing and dynamic routing with the help of NS2simulator.
- 4. To study three way handshaking process as well as working process for connection oriented Protocols like FTP, TELNET and analysing packets generated by using packet capturing tool liketcpdump
- 5. To implement stream socket that can serve multiple clients at the sametime.
- 6. To study requirements and scope of Subnetting and Network Translation by using Netkit Emulator.
- 7. Case Study: To study installation of linux operating system by using DHCP, TFTP and any repository server like HTTP, FTP orNFS.

Note: Small Project can be considered as a part of term-work.

Term Work:

At least 08 Experiments including 02 simulations covering entire syllabus must be given during the **-Laboratory session batch wise**". Computation/simulation based experiments are also encouraged. The experiments should be students centric and attempt should be made to make experiments more meaningful, interesting and innovative. Application oriented one mini-project can be conducted for maximum batch of four students.

Term work assessment must be based on the overall performance of the student with every experiments/tutorials and mini-projects (if included) are graded from time to time. The grades will be converted to marks as per **-Choice BasedCredit and Grading System**" manual and should be added and averaged. Based on above scheme grading and term work assessment should bedone.

The practical and oral examination will be based on entire syllabus.

Subject Code	Subject Name	Teaching Scheme (Hrs.)			Credits Assigned					
		Theory	Practical	Tutorial	Theory	TW/Pracs	Tutorial	Total		
ECL603	Antenna & Radio Wave Propagation Laboratory		02			1		1		

			Examination Scheme									
Subject	Subject	Theory Marks										
Code Name		Internal assessment			End Sem.	Term	Practical & Oral	Oral	Total			
Coue		Test 1	Test2	Avg. Of Test 1 and Test 2	End Sem. Exam		& Oral	Jiai	I Utar			
ECL603	Antenna & Radio Wave Propagation Laboratory					25	25		50			

Suggested Experiment List

- Introduction to different Antenna parameters and itsimportance
- Introduction to Different Antenna Types
- Study of Radiation pattern of dipole, folded dipole and Monopoleantenna
- Study of Antenna Arrays N element array for given angle, Parametric study for various arraysparameters
- Study of Yagi-UdaAntenna
- Study of Aperture Antennas Horn / ReflectorAntennas
- Design, implementation and Pattern measurement of Regular shapeMSA
- Case Study of Recent reported variations of Antenna types (Paper from reputed journal is to be referred and thoroughly study and present the report, maximum four students per group)

Note: Small Project can be considered as a part of term-work.

Term Work:

At least 08 Experiments including 02 simulations covering entire syllabus must be given during the **-Laboratory session batch wise**". Computation/simulation based experiments are also encouraged. The experiments should be students centric and attempt should be made to make experiments more meaningful, interesting and innovative. Application oriented one mini-project can be conducted for maximum batch of four students.

Term work assessment must be based on the overall performance of the student with every experiments/tutorials and mini-projects (if included) are graded from time to time. The grades will be converted to marks as per **-Choice BasedCredit and Grading System**" manual and should be added and averaged. Based on above scheme grading and term work assessment should bedone.

The practical and oral examination will be based on entire syllabus.

Subject Code	Subject Name	Teaching Scheme (Hrs.)			Credits Assigned					
		Theory	Practical	Tutorial	Theory	TW/Pracs	Tutorial	Total		
ECL604	Image Processing and Machine Vision Laboratory		02			1	-	1		

				Examir	nation Sch	eme			
Subject	Subject	Theory Marks							
Subject Subjec Code Name		Internal assessment End Sem				Term Work	Practical & Oral	Oral	Total
Couc		Test 1	Test2	Avg. Of Test 1 and Test 2	End Sell. Exam	Work	& Oral	Ulai	TULAI
ECL604	Image					25	25		50
	Processing								
	and Machine								
	Vision								
	Laboratory								

Suggested Experiment List

• At least 8 programs written in C/MATLABsoftware

Note: Small Project can be considered as a part of term-work.

Term Work:

At least 08 Experiments including 02 simulations covering entire syllabus must be given during the **-Laboratory session batch wise**". Computation/simulation based experiments are also encouraged. The experiments should be students centric and attempt should be made to make experiments more meaningful, interesting and innovative. Application oriented one mini-project can be conducted for maximum batch of four students.

Term work assessment must be based on the overall performance of the student with every experiments/tutorials and mini-projects (if included) are graded from time to time. The grades will be converted to marks as per **-Choice BasedCredit and Grading System**" manual and should be added and averaged. Based on above scheme grading and term work assessment should bedone.

The practical and oral examination will be based on entire syllabus.

Subject Code	Subject Name	Teaching Scheme (Hrs.)			Credits Assigned					
		Theory	Practical	Tutorial	Theory	TW/Pracs	Tutorial	Total		
ECLDLO 6021	Digital VLSI Design Laboratory		02			1		1		

	Subject		Examination Scheme									
Subject			Theory Marks					Oral				
SubjectSubjectCodeName		Internal assessment			End Sem.	Term	Practical & Oral		Total			
Couc		Test 1	Test2	Avg. Of Test 1 and Test 2	End Sem. Exam	Work	& Oral	Jiai	10141			
ECLDLO	Digital VLSI					25			25			
6021	Design Laboratory											

Suggested Experiment List

- 1. At least **08** experiments covering entire syllabus of Digital VLSI should be set to have well predefined inference and conclusion.
- **2.**The first 05 experiments as described below can be conducted by using Free or Professional tools
 - 01 experiments on Layouts of NAND and NOR gates to understand designrules
 - 01 experiment on Layout design of logical expression
 - **01** experiments on NAND/NOR gate implementation using at least 03 design styles
 - 02 experiment on Multiplexer/Decoder/Flip flop/Memory etcdesign
- 3. Last **03** experiments on HDL

Note: Small Project can be considered as a part of term-work. Term Work:

At least 08 Experiments including 02 simulations covering entire syllabus must be given during the **-Laboratory session batch wise**". Computation/simulation based experiments are also encouraged. The experiments should be students centric and attempt should be made to make experiments more meaningful, interesting and innovative. Application oriented one mini-project can be conducted for maximum batch of four students.

Term work assessment must be based on the overall performance of the student with every experiments/tutorials and mini-projects (if included) are graded from time to time. The grades will be converted to marks as per **-Choice BasedCredit and Grading System**" manual and should be added and averaged. Based on above scheme grading and term work assessment should bedone.

Subject Code	Subject Name	Teaching Scheme (Hrs.) Theory Practical Tutorial			Credits Assigned					
					Theory	TW/Pracs	Tutorial	Total		
ECLDLO 6022	Radar Engineering Laboratory		02			1		1		

			Examination Scheme									
Subject	Subject	Theory Marks										
SubjectSubjectCodeName		Internal assessment			End Sem.	Term	Practical & Oral	Oral	Total			
Coue		Test 1	Test2	Avg. Of Test 1 and Test 2	End Sell. Exam	Work	& Oral		Totai			
ECLDLO	Radar					25			25			
6022	Engineering Laboratory											

Note: Small Project can be considered as a part of term-work.

Term Work:

At least 08 Experiments including 02 simulations covering entire syllabus must be given during the **-Laboratory session batch wise**". Computation/simulation based experiments are also encouraged. The experiments should be students centric and attempt should be made to make experiments more meaningful, interesting and innovative. Application oriented one mini-project can be conducted for maximum batch of four students.

Term work assessment must be based on the overall performance of the student with every experiments/tutorials and mini-projects (if included) are graded from time to time. The grades will be converted to marks as per **-Choice BasedCredit and Grading System**" manual and should be added and averaged. Based on above scheme grading and term work assessment should bedone.

Subject Code	Subject Name	Teaching Scheme (Hrs.)			Credits Assigned					
		Theory Practical Tutorial			Theory	TW/Pracs	Tutorial	Total		
ECLDLO 6023	Database Management System Laboratory		02			1		1		

Subject Code	Subject Name	Examination Scheme							
		Theory Marks							
		Internal assessment			End Sem.	Term	Practical & Oral	Oral	Total
		Test 1	Test2	Avg. Of Test 1 and Test 2	End Sem. Exam	Work	& Oral	01ui	I Utai
ECLDLO 6023	Database Management System Laboratory					25			25

Suggested Experiment List

- Design a Database and create required tables. For e.g. Bank, CollegeDatabase
- Apply the constraints like Primary Key, Foreign key, NOT NULL to thetables.
- Write a sql statement for implementing ALTER, UPDATE and DELETE
- Write the queries to implement thejoins
- Write the query for implementing the following functions: MAX (), MIN (), AVG (), COUNT()
- Write the query to implement the concept of Integrityconstrains
- Write the query to create theviews
- Perform the queries fortriggers
- Perform the following operation for demonstrating the insertion, updation and deletion using the referential integrityconstraints
- Write the query for creating the users and theirrole

List of Mini projects:

Note: These are few examples of mini projects; teachers may prepare their own list.

- 1. Library ManagementSystem
- 2. Hospital ManagementSystem
- 3. Pharmacy ManagementSystem
- 4. Human Resource Database Management System inJava
- 5. Student Database ManagementSystem
- 6. Employee Management System
- 7. Inventory Control ManagementDatabase

- 8. Pay Roll ManagementSystem
- 9. Railway SystemDatabase
- 10. Airline ReservationSystem
- 11. Blood DonationSystem
- 12. School ManagementSystem

Online Repository Sites:

- 1. Google Drive
- 2. GitHub
- 3. CodeGuru

Note: Small Project can be considered as a part of term-work.

Term Work:

At least 08 Experiments including 02 simulations covering entire syllabus must be given during the **-Laboratory session batch wise**". Computation/simulation based experiments are also encouraged. The experiments should be students centric and attempt should be made to make experiments more meaningful, interesting and innovative. Application oriented one mini-project can be conducted for maximum batch of four students.

Term work assessment must be based on the overall performance of the student with every experiments/tutorials and mini-projects (if included) are graded from time to time. The grades will be converted to marks as per **-Choice BasedCredit and Grading System**" manual and should be added and averaged. Based on above scheme grading and term work assessment should bedone.

Subject Code	Subject Name	Teaching Scheme (Hrs.)			Credits Assigned				
		Theory	Practical	Tutorial	Theory	TW/Pracs	Tutorial	Total	
ECLDLO 6024	Audio Processing Laboratory		02			1		1	

	Subject Name	Examination Scheme								
Subject		Theory Marks								
Code		Internal assessment			End Sem.	Term Work	Practical & Oral	Oral	Total	
Code		Test 1	Test2	Avg. Of Test 1 and Test 2	End Sem. Exam	Work	& Oral	Olui	I Utar	
ECLDLO 6024	Audio Processing Laboratory					25			25	

Note: Small Project can be considered as a part of term-work.

Term Work:

At least 08 Experiments including 02 simulations covering entire syllabus must be given during the **-Laboratory session batch wise**". Computation/simulation based experiments are also encouraged. The experiments should be students centric and attempt should be made to make experiments more meaningful, interesting and innovative. Application oriented one mini-project can be conducted for maximum batch of four students.

Term work assessment must be based on the overall performance of the student with every experiments/tutorials and mini-projects (if included) are graded from time to time. The grades will be converted to marks as per **-Choice BasedCredit and Grading System**" manual and should be added and averaged. Based on above scheme grading and term work assessment should bedone.

AC-____ Item No. _____

UNIVERSITY OF MUMBAI



Revised syllabus (Rev- 2016) from Academic Year 2016 -17 Under

FACULTY OF TECHNOLOGY

Electronics and Telecommunication Engineering

Third Year with Effect from AY 2018-19 Final Year with Effect from AY 2019-20

As per **Choice Based Credit and Grading System** with effect from the AY 2016–17

Co-ordinator, Faculty of Technology's Preamble:

To meet the challenge of ensuring excellence in engineering education, the issue of quality needs to be addressed, debated and taken forward in a systematic manner. Accreditation is the principal means of quality assurance in higher education. The major emphasis of accreditation process is to measure the outcomes of the program that is being accredited. In line with this Faculty of Technology of University of Mumbai has taken a lead in incorporating philosophy of outcome based education in the process of curriculum development.

Faculty of Technology, University of Mumbai, in one of its meeting unanimously resolved that, each Board of Studies shall prepare some Program Educational Objectives (PEO's) and give freedom to affiliated Institutes to add few (PEO's). It is also resolved that course objectives and course outcomes are to be clearly defined for each course, so that all faculty members in affiliated institutes understand the depth and approach of course to be taught, which will enhance learner's learning process. It was also resolved that, maximum senior faculty from colleges and experts from industry to be involved while revising the curriculum. I am happy to state that, each Board of studies has adhered to the resolutions passed by Faculty of Technology, and developed curriculum accordingly. In addition to outcome based education, semester based credit and grading system is also introduced to ensure quality of engineering education.

Choice based Credit and Grading system enables a much-required shift in focus from teacher-centric to learner-centric education since the workload estimated is based on the investment of time in learning and not in teaching. It also focuses on continuous evaluation which will enhance the quality of education. University of Mumbai has taken a lead in implementing the system through its affiliated Institutes and Faculty of Technology has devised a transparent credit assignment policy and adopted ten points scale to grade learner's performance. Credit assignment for courses is based on 15 weeks teaching learning process, however content of courses is to be taught in 12-13 weeks and remaining 2-3 weeks to be utilized for revision, guest lectures, coverage of content beyond syllabus etc.

Choice based Credit and grading system is implemented from the academic year 2016-17 through optional courses at department and institute level. This will be effective for SE, TE and BE from academic year 2017-18, 2018-19 and 2019-20 respectively.

Dr. S. K. Ukarande Co-ordinator, Faculty of Technology, Member - Academic Council University of Mumbai, Mumbai

Chairman's Preamble:

The curriculum in higher education is a living entity. It evolves with time; it reflects the ever changing needs of the society and keeps pace with the growing talent of the students and the faculty. The engineering education in India is expanding in manifolds and the main challenge is the quality of education. All stakeholders are very much concerned about it. The curriculum of Electronics & Telecommunication in Mumbai University is no exception. In keeping with the demands of the changing times, it contains innovative features. The exposure to the latest technology and tools used all over the world is given by properly selecting the subjects. It is designed in such a way to incorporate the requirements of various industries. The major emphasis of this process is to measure the outcomes of the program. Program outcomes are essentially a range of skills and knowledge that a student will have at the time of post-graduation. So the curriculum must be refined and updated to ensure that the defined objectives and outcomes are achieved.

I, as Chairman Ad-hoc Board of Studies in Electronics and Telecommunication Engineering, University of Mumbai, happy to state here that, the heads of the department and senior faculty from various institutes took timely and valuable initiative to frame the Program Educational objectives as listed below.

Objectives:

- 1. To produce Electronics & Telecommunication engineers, having strong theoretical foundation, good design experience and exposure to research and development.
- 2. To produce researcher who have clear thinking, articulation and interest to carry out theoretical and/or applied research resulting in significant advancement in the field of specialization.
- 3. To develop an ability to identify, formulate and solve electronics and telecommunication engineering problems in the latest technology.
- 4. To develop the ability among students to synthesize data and technical concepts from applications to product design.

These are the suggested and expected main objectives, individual affiliated institutes may add further in the list. I believe that the small step taken in the right direction will definitely help in providing quality education to the stake holders.

This book of curricula is the culmination of large number of faculty members and supporting staff. It also reflects the creative contribution of hundreds of teachers – both serving and retired. I sincerely hope that the faculty and students of Electronics and Telecommunication in Mumbai University will take full advantage of dynamic features of curriculum and make teaching-learning process a truly sublime experience for all.

At the end I must extend my gratitude to all experts and colleagues who contributed to make curriculum competent at par with latest technological development in the field of Electronics & Telecommunication Engineering.

Dr. Uttam D. Kolekar Chairman, Ad-hoc Board of Studies in Electronics and Telecommunication Engineering

Semester VIII

Course Code	Course Name		hing Sch ntact Hou			Credits Assigned			
Coue		Theory	Pracs	Tut	Theory	TW/ Pracs	Total		
ECC801	RF Design	4	-		4		4		
ECC802	Wireless Networks	4	-	-	4	-	4		
ECCDLO	Department Level Optional	4			4		4		
804X	Course IV	4	-	-	4	-	4		
ILO802X	Institute Level Optional	3			3	-	3		
ILU602A	Course II	5	-	-	3		5		
ECL801	RF Design Lab	-	2	-	-	1	1		
ECL802	Wireless Networks Lab	-	2	-	-	1	1		
ECLDLO	Department Level Optional		2			1	1		
804X	Lab IV	-	2	-	-				
ECL803	Project-II	-	12	-	-	6	6		
	Total	15	18	-	15	9	24		

		Examination Scheme								
Course				The	ory					
Code	Course Name	Internal Assessment			End	Exam	TW	Oral &	Total	
Couc					Sem	Duration	1 **	Prac	Total	
		Test1	Test 2	Avg	Exam	(Hrs)				
	RF Design	20	20	20	80	03			100	
ECC802	Wireless Networks	20	20	20	80	03			100	
ECCDLO	Department Level Optional	20	20	20	80	03			100	
804X	Course IV	20	20	20	80	05			100	
ILO802X	Institute Level Optional Course	20	20	20	80	03			100	
ECL801	RF Design Lab						25	25	50	
ECL802	Wireless Networks Lab						25	25	50	
ECLDLO	Department Level Optional Lab						25	25	50	
804X	IV						25	25	50	
ECL803	Project-II						100	50	150	
	Total			80	320		175	125	700	

University of Mumbai, B. E. (Electronics & Telecommunication Engineering), Rev 2016

10

Course Code	Department Level Elective Course IV	Course Code	Institute Level Elective Course II [#]
ECCDLO8041	Optical Networks	ILO8021	Project Management
ECCDLO8042	Advanced Digital Signal Processing	ILO8022	Finance Management
ECCDLO8043	Satellite Communication	ILO8023	Entrepreneurship Development and Management
ECCDLO8044	Network management in Telecommunication	ILO8024	Human Resource Management
		ILO8025	Professional Ethics and CSR
		ILO8026	Research Methodology
		ILO8027	IPR and Patenting
		ILO8028	Digital Business Management
		ILO8029	Environmental Management

Common with all branches

Subject Code	Subject Name	Т	eaching So (Hrs.		Credits Assigned						
		Theory Practical Tutorial			Theory	Practi	cal Tuto	rial '	Total		
ECC801	RF Design	04			04				04		
		Examination Scheme									
Subject	Subject		Theor	y Marks							
Code	Name	Internal assessment			End	Term	Practical	Oral	Total		
Coue		Test 1	Test2	Avg. Of Test and Test 2	Sem. Exam	Work	& Oral	Ului	I Utai		
ECC801	RF Design	20	20	20	80				100		

Prerequisites:

- Electromagnetic Engineering
- Antenna & Radio Wave Propagation
- Communication Engineering
- Microwave Engineering

Course objectives:

- To learn RF circuit fundamentals for designing various circuit building blocks in a typical RF transceiver
- To learn importance of EMI/EMC

Course outcomes:

- Design impedance matching networks and passive RF filters.
- Design and appraise RF amplifiers and oscillators.
- Analyze EMI and EMC in RF circuits.

Module No.	Unit No.	Topics	Hrs
1.0		RF Filter Design	10
	1.1	Image parameter method	
	1.2	Insertion loss method- Maximally flat low pass prototype, Equal	
	1.4	ripple low pass prototype, Filter transformation and filter	
		implementation	
2.0		Amplifier Design	08
	2.1	Two-port power gain stability	
	2.2	Single stage amplifier design: Design for maximum gain, design for	
		specified gain, low noise amplifier design	
	2.3	Power amplifier design.: Characteristics of power amplifier and	
		classes of amplifiers, design of class A power amplifier	
3.0		Frequency Generation & Mixer	08
2.5	3.1	One-port and two-port microwave oscillator design.	
	3.2	Analysis of phase noise in oscillators.	
	3.3	Mixers: Characteristics, Various types of Mixers: Single ended diode	
		mixers, FET mixers, Balanced mixers, Image reject mixers and other	
		types of mixers.	
4.0		Frequency Synthesizers	06
	4.1	Direct Frequency Synthesis, Frequency Synthesis by Phase Lock,	
		Effects of Reference Frequency on Loop Performance,	
	4.2	Variable-Modulus Dividers, Down Conversion, Methods for	
		Reducing Switching Time, Direct Digital Synthesis, Synthesizer	
		Design .	
	4.3	Phase Noise: A Model for Oscillator Phase Noise, Phase Noise in	
		Phase-Locked Loops, Effect of Frequency Division and	
		Multiplication on Phase Noise.	
5.0		Electromagnetic Interference in RF circuits	08
	5.1	Introduction. Natural and Nuclear Sources of EMI, EMI From	
		Apparatus and Circuits. Quantification Of Communication System	
		EMI	
	5.2	Elements Of Interference, Including Antennas, Transmitters,	
	5.2	Receivers And Propagation. Electronic Equipment And System	
		EMI Concepts. Examples Of EMI Coupling Modes	
	5.3	Equipment Emissions And Susceptibilities- Types of coupling:	
		Common-Mode Coupling: Common-Mode Coupling Mechanisms	
		Including Field To Cable, Ground Impedance, Ground Loop And	
		Coupling Reduction Techniques Differential-Mode Coupling :	
		Differential-Mode Coupling Mechanisms Including Field To Cable,	
		Cable To Cable And Coupling Reduction Techniques.	
	5.4	Other Coupling mechanisms: Power Supplies And Victim	
		Amplifiers	

6.0		Electromagnetic Compatibility	08
	6.1	The Importance Of Grounding For Achieving EMC. Grounding,	
		Including The Reasons (I.E., Safety, Lightning Control, EMC,	
		Grounding Schemes (Single Point, Multi-Point And Hybrid), Shield	
		Grounding And Bonding. Shielding Effectiveness, Shielding	
		Considerations (Reflective And Absorptive), Shielding Compromises	
		(I.E., Apertures, Gaskets, Waveguide Beyond Cut-Off)	
	6.2	EMI Diagnostics And Fixes: Techniques Used In EMI Diagnostics	
		And Fixes	
	6.3	EMC Specifications, Standards And Measurements. A Discussion	
		Of The Genesis Of EMC Documentation Including A Historical	
		Summary, The Rationale, And A Review Of MIL-Stds, FCC And	
		CISPR Requirements.	
		Total	48

Text Books

- 1. David M Pozar, Microwave Engineering, John Wiely and Sons, 2005
- 2. Ludwig R. and Bogdanov G, RF Circuit Design, Prentice Hall, 2007.
- 3. Jack Smith, Modern Communication circuits, Tata McgrawHill.
- 4. W. Prasad Kodali, Engineering Electromagnetic Compatibility: Principles, Measurements, Technologies, and Computer Models, 2nd Edition, ISBN: 978-0-7803-4743-4, January 2001, Wiley-IEEE Press
- 5. David. A. Weston, Electromagnetic Compatibility-principles and applications, Second Edition, Publisher: Marcel Dekker, Inc. 2001, ISBN 0-8247-8889-3

References:

- 1. Guillermo Gonzalez, 'Microwave Transistor Amplifiers Analysis and Design', Prentice Hall, 2nd Edition.
- 2. Devendra Misra, 'Radio Frequency and Microwave Communication Circuits-Analysis and Design', John Wiley & Sons, 2nd Edition.
- 3. Clayton R. Paul, 'Electromagnetic Compatibility', John Wiley & Sons, 2nd Edition.

Internal Assessment:

Assessment consists of two class tests of 20 marks each. The first class test is to be conducted when approximately 40% syllabus is completed and second class test when additional 40% syllabus is completed. The average marks of both the test will be considered for final Internal Assessment. Duration of each test shall be of one hour.

End Semester Examination:

- 1. Question paper will comprise of 6 questions, each carrying 20 marks.
- 2. The students need to solve total 4 questions.
- 3. Question No.1 will be compulsory and based on entire syllabus.
- 4. Remaining question (Q.2 to Q.6) will be selected from all the modules.

Subject Code	Subject Name	Т	eaching Sc (Hrs.)		Credits Assigned						
		Theory	Practica	d Tutorial	Theory	Practi	cal Tuto	rial '	Fotal		
ECC802	Wireless	04	04		04				04		
	Networks										
Examination Scheme											
Subject			Theory	y Marks							
Subject Code	Subject Name	Internal assessment			End	Term	Practical	Oral	Total		
Coue		Test 1	A Test2 1	ing. OI ICSU	Sem. Exam	Work	& Oral	Ulai	TUtal		
ECC802		20	20	20	80				100		
	Wireless Networks										

Prerequisites:

• Mobile Communication

Course objectives:

- Introduction to wireless Body Networks and study emerging technologies like Bluetooth and Zigbee
- To study Wireless LAN, PAN & MAN.
- Understanding Ultra Wideband communication.
- Introduction to Femtocells

Course outcomes:

- Explain the working of different wireless technologies like bluetooth and zigbee.
- Understand the working of wireless LAN, PAN & MAN
- Analyze the different types of Wireless Networks like LAN, PAN & MAN
- Comprehend the working of Femtocells.

Module No.	Unit No.	Topics	Hrs.
1.0		Wireless Body Area Networks	12
	1.1	Introduction to WBAN, Network Architecture, Network Components	
	1.2	Network Protocol: Physical Layer, Data Link layer, Media Access Control (MAC) Layer, Network Layer	
	1.3	WBAN Technologies: Bluetooth: Concept of Piconet, Scatternet, Protocol Stack Connection establishmentZigbee: Components, Protocol Stack, Architecture & Network Topologies	
2.0		Wireless LAN	10
	2.1	Introduction to wireless LAN, Transmission Techniques	
	2.2	Medium Access Control Protocol Issues: Hidden Terminal Problem, Reliability, Collision Avoidance, Congestion Avoidance, Congestion Control. Energy Efficiency	
	2.3	IEEE 802.11 Standard for Wireless LAN: Network Architecture, Physical Layer, MAC Layer, Security, System design and considerations	
	2.4	Enhancements to IEEE 802.11 MAC: Power Control, Spatial Reusability & QoS Provisioning	
3.0		Wireless PAN	08
	3.1	Introduction to wireless PAN, Need of Wireless PAN	
	3.2	Bluetooth Technology: History & Applications, Technical Overview, Bluetooth Specifications, Piconet Synchronization, master-slave switch, Bluetooth security.	
	3.3	Enhancements to Bluetooth: Bluetooth Interface issues, Intra & Inter Piconet Scheduling, Scatternet Formation, QoS Assignment	
	3.4	IEEE 802.15 Working group for WPAN, IEEE 802.15.3 & IEEE 802.15.4	
4.0	3.5	Comparison between WPAN System & Comparison between WLAN & WPAN	
4.0	4.1	Wireless MAN	08
	4.1	Introduction to Wireless Metropolitan Area Networks, IEEE 802.16 Standards Advantages of IEEE 802.16	
	4.2	WMAN Network Architecture: Network Components, features of WiMAX, WiMAX Mobility Support	
	4.3	Network Protocols : Physical Layer, MAC Layer	
		WMAN Applications: Banking Networks, Educational Networks, Public Safety	
5.0		Ultra wideband Communication	06
	5.1	Introduction, UWB indoor channel, UWB capacity	

	5.2	Pulsed UWB: Pulse shape, Modulation & Multiple access techniques, Pulsed UWB transceivers,						
	5.3	Multiband UWB: Modulation of pulsed multiband UWB, MB-OFDM UWB						
6.0		Femtocells	04					
	6.1	Introduction to Femtocell, Femtocell Attributes, Femtocell Standards,						
	6.2	Concept of Femtocells, Types of Femtocells						
	6.3	Applications of Femtocells.						
		Total						

Text Books & References :

- 1. Carlos de Morais Cordeiro, Dharma Prakash Agrawal, "AD HOC & Sensor Networks Theory & Applications ", Cambridge University Press India Pvt. Ltd.
- 2. KE- LIN DU & M. N. S. Swamy, "Wireless Communication Systems", Cambridge University Press India Pvt. Ltd.
- 3. D. E. Comer, "Femtocells- Opportunity & Challenges for Business & Technology", Wiley Publications.
- 4. Dr. Sunilkumar S. Manvi, Mahabaleshwar S. kakkasageri, "Wireless & Mobile Networks: Concepts and Protocols".

Internal Assessment:

Assessment consists of two class tests of 20 marks each. The first class test is to be conducted when approximately 40% syllabus is completed and second class test when additional 40% syllabus is completed. The average marks of both the test will be considered for final Internal Assessment. Duration of each test shall be of one hour.

- 1. Question paper will comprise of 6 questions, each carrying 20 marks.
- 2. The students need to solve total 4 questions.
- 3. Question No.1 will be compulsory and based on entire syllabus.
- 4. Remaining question (O.2 to O.6) will be selected from all the modules.

Subject Code	Subject Name	Т	Teaching Scheme (Hrs.)			Credits Assigned					
		Theory	Practic	al Tutorial	Theory	Practi	cal Tut	orial	Total		
00/11	Optical Networks	04			04				04		
	1	1									
		Examination Scheme									
Subject			Theor								
Code	Subject Name	Int	ernal asses	End	Term	Practica	l Org	l Total			
Couc		Test 1	Test2	Avg. Of Test and Test 2	Sem. Exam	Work	& Oral	010			
ECCDLO		20	20	20	80				100		
8041	Optical Networks										

Prerequisites:

- Principles of Communication Engineering
- Digital Communication
- Antenna Wave Propagation
- Optical Communication

Course objectives:

- The issues related to signal degradation due to linear impairment
- High data rate WDM optical transport networks
- Link budget and optical networks, design and management.

Course outcomes:

- Identify the issues related to signal degradation and multiplexing.
- Explore concepts of designing and operating principles of modern optical communication systems and networks.
- Apply the knowledge developed in-class to contemporary optical fiber communication research and industrial areas.

Module No.	Unit No.	Topics	Hrs.
1.0	110.	Introduction to Optical Components and Networks	06
	1.1	OPTICAL Components - Couplers, Isolators and Circulators, Multiplexes and Filters Optical Amplifiers. Transmitters, Detectors, Switches, Wavelength Converters	
	1.2	OPTICAL Networks - Telecommunication networks, First generation optical networks, Multiplexing techniques, Second generation optical networks, System and network evolution	l
2.0		Optical Networks Architecture	08
	2.1	SONET/SDH, Computer interconnects, MANS, Layered architecture for SONET and second generation networks.	
	2.2	Broadcast and Select Networks – Topologies for Broadcast Networks, Media-Access Control Protocols,	
	2.3	Operational principle of WDM, WDM network elements and Architectures, Introduction to DWDM, Solitons	
3.0		Packet Switching and Access Networks	08
	3.1	Photonic Packet Switching – OTDM, Multiplexing and Demultiplexing,	
	3.2	Synchronization, Broadcast OTDM networks, Switch-based networks	1
	3.3	Access Networks – Network Architecture overview, Future Access Networks,	l
	3.4	Optical Access Networks Architectures; and OTDM networks	
4.0		Wavelength Routing Networks	10
	4.1	Optical layer, Node design, Network design and operation, routing and wavelength assignment architectural variations	
	4.2	Optical Network Routing Principles - Impairment Aware Routing Optical Circuit Switching ,Optical Packet Switching Optical Burst Switching	l
	4.3	Energy Awareness in Optical Networking ,Network Modeling Tools Network Design Guidelines	L
5.0		Design of Optical Networks	10
	5.1	Core Optical Networks, Metro Optical networks, Access Optical Networks	
	5.2	Wavelength Routing and Assignment, Traffic Grooming and Protection, Multilayer Network Structure	1
	5.3	Transmission system model, power penalty-transmitter, receiver optical amplifiers, crosstalk, dispersion, wavelength stabilization	
6.0		Virtual topology, Network Control and Management	06
	6.1	Virtual topology design problem, Combines SONET/WDM network design, an ILP formulation, Regular virtual topologies,	

			management,		e	U	
	U	,	Performance ma unctions, Optica	U ,	, fault manager	nent. Network	
				Total			48

Text Books :

- 1. Kumar Sivarajan and Rajiv Ramaswamy, Morgan Kauffman, Optical Networks: A Practical Perspective, Elsevier Publication Elsevier India Pvt. Ltd, 3rd Edition, 2010.
- 2. Harry G. Parros, Communication Oriented Networks, Wiley
- 3. G. Agrwal, Fiber Optic Communication Systems, John Wiley and Sons, 3rd Edition, New York, 2014.

References:

- 1. C. Siva Ram Moorthy and Mohan Gurusamy, WDM Optical Networks: Concept, Design and Algorithms, Prentice Hall of India, 1st Edition, 2002.
- 2. Biswajit Mukherjee, Optical Communication Networks, TMG1998.
- 3. Jane M. Simoons, Optical Network Design and Planning, Second Edition, Springer
- 4. Ulysees Black, Optical Networks, Pearson education 2007.
- 5. Milorad Cvijetic, Ivan B. Djordjevic, Advanced Optical Communication Systems and Networks, Artech House Applied Photonics, 2012.

Internal Assessment:

Assessment consists of two class tests of 20 marks each. The first class test is to be conducted when approximately 40% syllabus is completed and second class test when additional 40% syllabus is completed. The average marks of both the test will be considered for final Internal Assessment. Duration of each test shall be of one hour.

- 1. Question paper will comprise of 6 questions, each carrying 20 marks.
- 2. The students need to solve total 4 questions.
- 3. Question No.1 will be compulsory and based on entire syllabus.
- 4. Remaining question (Q.2 to Q.6) will be selected from all the modules.

ECCDLO Advance	Theory	Practical	Tutorial	Theory	Draatical	T	T-4-1
ECCDLO Advance	1 0.4			Incorg	Fractical	Tutorial	Total
8042 Digital Signal Processi				04			04

				Examir	nation Sch	ieme	e			
Subject	Subject		The	Theory Marks			Practical & Oral	Oral		
Subject Code	Subject Name	Int			End	Term			Tatal	
Code		Test 1	Test2	Avg. Of Test 1 and Test 2	Sem. Exam	Work	& Oral	Orai	TUtai	
ECCDLO	Advanced	20	20	20	80				100	
8042	Digital									
	Signal									
	Processing									

Prerequisites:

• Discrete Time Signal Processing

Course objectives:

The aim of this course is to provide in-depth treatment on methods and techniques on

- Multirate Signal Processing, Power Spectrum Estimation, Adaptive Filtering and Wavelet Transform.
- Application of signal processing to real world problems.

Course outcomes:

- Demonstrate an understanding of multirate sampling and its mechanism.
- Study and apply the techniques of power spectrum estimation and wavelet theory for various applications.
- Implement adaptive filters for given applications.
- Apply signal processing tools to Biomedical and Telecommunication Applications

Module No.	Unit No.	Topics	Hrs.
1.0		Multirate Digital Signal Processing	08
	1.1	Advantages of Multirate Signal Processing	
	1.2	Interpolation and Decimation	
	1.3	Sampling Rate Conversion by Non Integer Factor	
	1.4	Multistage Interpolation and Decimation	
	1.5	Polyphase Decomposition	
	1.6	Digital Filter Banks	
	1.7	Applications of Multirate Signal Processing	
2.0		Power Spectrum Estimation	10
	2.1	Non Parametric Method of Power Spectrum Estimation: Periodogram, Modified Periodogram, Barlett Method, Welch's Method, Blackman-Tukey Approach	
	2.2	Parametric Methods of Power Spectrum Estimation: Auto Regressive Spectrum Estimation, Model Parameters-Yule-Walker Equation, Least Square Method and Linear Prediction, Moving Average Spectrum Estimation, Autoregressive Moving Average Spectrum Estimation	
	2.3	Eigen Analysis Algorithm for Spectrum Estimation	
3.0		Linear Prediction and Optimum Linear Filters	10
	3.1	Representation of Stationary Random Process	
	3.2	Forward and Backward Linear Prediction	
	3.3	Solution of Normal Equation(Levinson-Durbin and Schur Algorithm)	
	3.4 3.5	AR Lattice and ARMA Lattice Ladder Filters Weiner Filters for Filtering and Prediction	
4.0	5.5	Adaptive Filters	10
	4.1	Applications of Adaptive Filters: System Identification, Adaptive Channel Equalization, Echo Cancellation, Adaptive Noise Cancellation, Suppression of Narrowband Interference in Wideband Signals, Adaptive Arrays.	
	4.2	Adaptive Algorithms: LMS Algorithm, RLS Algorithm, Lattice Ladder Algorithm	
5.0		Wavelet Transform	06
	5.1	Introduction to Time Frequency Analysis	
	5.2	Short Time Fourier Transform	
	5.3	Continuous Wavelet Transform	
	5.4	Discrete Wavelet Transform	
	5.5	Multiresolution Analysis	

	5.6	Applications	
6.0		Application Of Signal Processing	04
	6.1	Biomedical Applications	
	6.2	Audio Applications	
	6.3	Telecommunication Applications(Radar)	
		Total	48

Textbooks

- 1. John G. Proakis, Dimitris G. Monolakis "Digital Signal Processing", PHI 2007.
- 2. Emmanuel C. Ifeachor, Barrie W. Jervis, "Digital Signal Processing A Practical Approach", Pearson Education 2008.

Reference Books

- 1. Simon Haykin, "Adaptive Filter Theory", Pearson Education 2013.
- 2. Tarun Kumar Rawat, "Digital Signal Processing", Oxford University Press.
- 3. Raghuveer M. Rao and Ajit S. Bopardikar, "Wavelet Transforms", "Introduction to Theory and Applications", Pearson Education Asia 2000.

Internal Assessment:

Assessment consists of two class tests of 20 marks each. The first class test is to be conducted when approximately 40% syllabus is completed and second class test when additional 40% syllabus is completed. The average marks of both the test will be considered for final Internal Assessment. Duration of each test shall be of one hour.

- 1. Question paper will comprise of 6 questions, each carrying 20 marks.
- 2. The students need to solve total 4 questions.
- 3. Question No.1 will be compulsory and based on entire syllabus.
- 4. Remaining question (O.2 to O.6) will be selected from all the modules.

Subject Code	Subject Name	Teaching Scheme (Hrs.)			Credits Assigned			
		Theory	Practical	Tutorial	Theory	Practical	Tutorial	Total
8043 C	Satellite Communicati on	04			04			04

	S-hist	Examination Scheme									
Subject		Theory Marks									
Code	Subject Name	Inte	ernal ass	essment	End	Term Work	Practical & Oral	Oral	Total		
Coue	- (Avg. Of Test	Sem.						
		Test 1	Test2	1 and Test 2	Exam						
ECCDLO	Satellite	20	20	20	80				100		
8043	Communicati										
	on										

Prerequisites:

- Analog Communication
- Digital Communication

Course objectives:

- To understand the basics of satellite communications and different satellite communication orbits
- Provide an in-depth understanding of satellite communication system operation, launching techniques, satellite link design and earth station technology
- To explain the tools necessary for the calculation of basic parameters in a satellite communication system.
- Review the state of the art in new research areas such as speech and video coding, satellite networking and satellite personal communications, mobile satellite communication, Laser satellite

Course outcomes:

- Explain basics of satellite communication, space segment and earth segment
- Understand different satellite orbits and orbital parameters
- Explain and analyze link budget of satellite signal for proper communication
- Understand various applications of satellite communications

Module No.	Unit No.	Topics	Hrs.
1.0	110.	Overview of Satellite Systems, Orbits and Launching	09
	1.1	An overview of space and satellite, Frequency allocation for satellite communication, Polar orbiting satellites, Kepler's First, second and third law, orbital elements, apogee, perigee heights, orbital perturbations, effects of a non-spherical earth, atmospheric drag	
	1.2	Wave Propagation & Polarization, Atmospheric Losses, Ionospheric Effects, Rain Attenuation, Other impairments, Antenna Polarization, Polarization of Satellite signals, Cross polarization discrimination, Ionospheric depolarization, Rain depolarization, Ice depolarization	
	1.3	Sub-satellite Point, predicting satellite position, antenna look angels, polar mount antenna, limits of visibility, near geostationary orbits, earth eclipse of satellite, sun transit outage	
	1.4	Selection of launching site, launch window, zero and non-zero degree latitude launching, sea launch, launch vehicles; satellite launch vehicle (SLV), augmented satellite launch vehicle (ASLV), polar SLV, geostationary satellite launch vehicle (GSLV)	
2.0		Space Segment	06
	2.1	Satellite configuration, Transponder sub-system, Antenna sub- system, AOC Sub-system, TT&C Sub-system, power sub-system, Thermal sub-system, reliability and quality Assurance.	
3.0		Earth station	05
	3.1	Design consideration	
	3.2	General configuration- Block diagram, Receive only type earth, transmit-receive type earth station, Antenna system, Feed system, Tracking system, LNA, HPA	
4.0		Satellite Links	10
	4.1	Isotropic radiated power, transmission losses, free-space transmission, feeder losses, antenna misalignment losses, fixed atmospheric and ionospheric losses, link power budget	
	4.2	System noise, antenna noise, amplifier noise temperature, amplifiers in cascade, noise factor, noise temperature of absorptive networks, overall system noise temperature, carrier to noise ratio	
	4.3	Uplink: Saturation flux density, input back off, earth station HPA, Downlink: Output back off, satellite TWTA output	
	4.4	Effects of rain, uplink rain-fade margin, downlink rain-fade margin,	
5.0		combined uplink and downlink C/N ratio, inter-modulation noise	08
5.0	5.1	Space segment access methods, pre-assigned FDMA, demand	
	5.1	assigned FDMA, SPADE system, bandwidth-limited and power- limited TWT amplifier operation	

	5.2	TDMA: Reference Burst; Preamble and Postamble, carrier recovery,	
		network synchronization, unique word detection, traffic date, frame	
		efficiency, channel capacity, preassigned TDMA, demand assigned	
		TDMA, satellite switched TDMA	
	5.3	Code Division Multiple Access: Direct-sequence spread spectrum-	
		acquisition and tracking, spectrum spreading and dispreading –	
		CDMA throughput	
6.0		Satellite Applications	10
	6.1	VSAT systems: Advantages, configurations, frequency bands,	
		elements, Applications	
	6.2	Broadcast services: Television broadcast systems, DAB,	
	6.3	Mobile satellite communication: INMARSAT, LMSS, mobile	
		satellite systems with non GEO satellites	
	6.4	Satellite navigation systems	
	6.5	Laser Satellite Communication: Link analysis, optical satellite link	
		transmitter, optical satellite link receiver, satellite beam acquisition,	
		tracking & positioning, deep space optical communication link	
	6.6	Recent applications	
		Modern development and future trends	
		Total	48

Text Books & References :

- 1. Dennis Roddy, "Satellite Communications", 4th Ed., Mc. Graw-Hill International Ed. 2009.
- 2. M. Richharia, "Satellite Communication Systems Design Principles", Macmillan Press Ltd. Second Edition 2003.
- 3. R. N. Mutangi, "Satellite Communication", Oxford university press, 2016.
- 4. Gerard Maral and Michel Bousquet, "Satellite Communication Systems", 4th Edition Wiley Publication
- 5. Gerard Maral, "VSAT Networks", John Willy & Sons
- 6. Timothy Pratt, Charles Bostian, and Jeremy Allmuti, "Satellite Communications", John Willy & Sons (Asia) Pvt. Ltd. 2004
- 7. Wilbur L. Pritchard, Henri G. Suyderehoud, and Robert A. Nelson, "Satellite Communication systems Engineering", Pearson Publication

Internal Assessment:

Assessment consists of two class tests of 20 marks each. The first class test is to be conducted when approximately 40% syllabus is completed and second class test when additional 40% syllabus is completed. The average marks of both the test will be considered for final Internal Assessment. Duration of each test shall be of one hour.

- 1. Question paper will comprise of 6 questions, each carrying 20 marks.
- 2. The students need to solve total 4 questions.
- 3. Question No.1 will be compulsory and based on entire syllabus.
- 4. Remaining question (Q.2 to Q.6) will be selected from all the modules.

Subject Code	Subject Name	Т	Teaching Scheme (Hrs.)			Credi	ts Assigne	ed	
couc		Theory	Practic	al Tutorial	Theory	Practi	cal Tuto	rial	Total
	Network	04			04				04
8044	Management								
	in								
	TeleCommun								
	ication								
				Exami	nation Sch	eme			
Subject	Subject		Theor	y Marks					
Code	Subject Name	Internal assessment			End	Term	Practical	Oral	Total
Coue	- (Avg. Of Test l and Test 2	Sem.	Work	& Oral	Ulai	10141
		Test 1	Test2	1 and Test 2	Exam				
ECCDLO	Network	20	20	20	80				100
8044	Management								
	in								
	TeleCommu								
	nication								

Prerequisites:

- Computer Communication and Networks,
- Operating System
- Basic Programming skills

Course objectives:

• To understand the concept of Telecommunication, network management, architecture and protocol

Course outcomes:

- Explain the need for interoperable network management & amp; analyze the trends and development of the Telecommunications Network Management.
- Demonstrate broad knowledge of fundamental principles and technical standards underlying.
- Describe the concepts and architecture behind standards based network management associated with SNMP and CMIP.
- Apply basic of telecommunication, networking and information technologies and architect and implement networked informative systems.
- Continuously improve their technology knowledge and communication skills.

Module	Unit	Topics	Hrs.
<u>No.</u>	No.		10
1.0		Introduction of Network Management	10
	1.1	Introducing Network Design Concepts: Network designers ensure	
		that our communications networks can adjust and scale to the	
		demands for new services. To support our network-based economy, designers must work to create networks that are available nearly 100	
		percent of the time. Challenges of IT managers.	
	1.0		
	1.2	Network Management: Goals, organization and functions	
	1.3	Network management architecture and organization network	
		management perspectives	
2.0		OSI Network Management	04
	2.1	Network management standards	
	2.2	Network management models	
	2.3	Organization model	
	2.4	Information model	
	2.5	Communication model and functional model	
	2.6	Abstract syntax notation - encoding structure, macros functional	
		model CMIP/CMISE	
3.0		Internet Management	12
	3.1	SNMP-organizational model-	
	3.2	System overview.	
	3.3	Information model, communication model, functional model	
	3.4	SNMP proxy server, Management information, Protocol	
	3.5 3.6	SNMPv1,v2 and V3	
4.0	5.0	Remote monitoring. RMON	04
4.0	4.1	Telecommunication Management Networks(TMN)Need for TMN , Conceptual TNM model	04
	4.2	TMN Network Management Architecture	
	4.3	TMN management services architecture and TMN implementation	
5.0		Network Management Tools and Applications	12
	5.1	System Utilities for network management	
	5.2	Network statistics and measurements	
	5.3	NMS Design, NMS components, NMS Server Architecture	
	5.4	Network Management Systems and FCAPS	
	5.5	Automatic Fault Management and Event correlation Techniques	
	5.6	Security Management	0.6
6.0		Broadband Network Management	06
	6.1	Broadband networks and services, ATM Technology – VP, VC,	
		ATM Packet, Integrated service, ATM LAN emulation, Virtual LAN	

6.2	ATM Network Management – ATM network reference model, integrated local management interface. ATM management management information base, role of SNMP and ILMI in ATM.						
6.3	M1, M2, M3, M4 interface. ATM digital exchange interface						
	nanagement						
	Total	48					

Text Books & References :

- 1. Mani Subramaniam, —Network Management Principles and Practise", Addison Wisely, New York, 2000.
- 2. Designing and Supporting Computer Networks, CCNA Discovery Learning Guide By Kenneth Stewart, Aubrey Adams, Allan Reid, Jim Lorenz, Cisco Press
- 3. Network Management: Concepts and Practice, A Hands-On Approach by J. Richard Burke, Pearson Publications.
- 4. Network Management: Accounting and Performance Strategies by Benoit Claise CCIE No. 2686; Ralf Wolter CISCO Press
- 5. Network Management Fundamentals, Alexander Clemm, Cisco Press, December 2006, ISBN-13: 978-158720137
- 6. Python for Software Design by Allen B. Downey, Cambridge University Press, March 2009, ISBN-13: 978-0521725965. A free manuscript is available at the author's website.

Internal Assessment:

Assessment consists of two class tests of 20 marks each. The first class test is to be conducted when approximately 40% syllabus is completed and second class test when additional 40% syllabus is completed. The average marks of both the test will be considered for final Internal Assessment. Duration of each test shall be of one hour.

End Semester Examination:

- 1. Question paper will comprise of 6 questions, each carrying 20 marks.
- 2. The students need to solve total 4 questions.
- 3. Question No.1 will be compulsory and based on entire syllabus.

4. Remaining question (O.2 to O.6) will be selected from all the modules.

Subject Code	Subject Name	Т		Credits Assigned						
		Theory	Practic	al Tutorial	Theory	Practi	cal Tuto	rial	Total	
0021	Project Management	03			03				03	
		Examination Scheme								
Subject	Subject Name		Theor	y Marks						
Code		Internal assessment				Term	Practical	Oral	Total	
Coue		Test 1	Test2		End Sem. Exam	Work	& Oral	0141	Total	
ECCILO 8021	Project Management	20	20	20	80				100	

Course objectives:

- To familiarize the students with the use of a structured methodology/approach for each and every unique project undertaken, including utilizing project management concepts, tools and techniques.
- To appraise the students with the project management life cycle and make them knowledgeable about the various phases from project initiation through closure.

Course outcomes:

- Apply selection criteria and select an appropriate project from different options.
- Write work break down structure for a project and develop a schedule based on it.
- Identify opportunities and threats to the project and decide an approach to deal with them strategically.
- Use Earned value technique and determine & predict status of the project.
- Capture lessons learned during project phases and document them for future reference

1.0	<u>No.</u>	Project Management Foundation Definition of a project, Project Vs Operations, Necessity of project	05
1	.1		
		management, Triple constraints, Project life cycles (typical & atypical) Project phases and stage gate process. Role of project manager, Negotiations and resolving conflicts, Project management in various organization structures, PM knowledge areas as per Project Management Institute (PMI)	
2.0		Initiating Projects	06
	2.1	How to get a project started, Selecting project strategically, Project selection models (Numeric /Scoring Models and Non-numeric models), Project portfolio process, Project sponsor and creating charter; Project proposal. Effective project team, Stages of team development & growth (forming, storming, norming &performing), team dynamics.	
3.0		Project Planning and Scheduling	08
	3.1	Work Breakdown structure (WBS) and linear responsibility chart, Interface Co-ordination and concurrent engineering, Project cost estimation and budgeting, Top down and bottoms up budgeting, Networking and Scheduling techniques. PERT, CPM, GANTT chart, Introduction to Project Management Information System (PMIS).	
4.0		Planning Projects	06
	4.1	Crashing project time, Resource loading and levelling, Goldratt's critical chain, Project Stakeholders and Communication plan Risk Management in projects: Risk management planning, Risk identification and risk register, Qualitative and quantitative risk assessment, Probability and impact matrix. Risk response strategies for positive and negative risks	
5.0			08
	5.1	Executing Projects: Planning monitoring and controlling cycle, Information needs and reporting, engaging with all stakeholders of the projects, Team management, communication and project meetings	
	5.2	Monitoring and Controlling Projects: Earned Value Management techniques for measuring value of work completed; Using milestones for measurement; change requests and scope creep, Project audit	
	5.3	Project Contracting	
		Project procurement management, contracting and outsourcing,	0(
6.0	6.1	6.1 Project Leadership and Ethics:	06
	0.1	6.1 Project Leadership and Ethics: Introduction to project leadership, ethics in projects, Multicultural and virtual projects	

6.2	6.2 Closing the Project:							
	Customer acceptance; Reasons of project termination, Various types of project terminations (Extinction, Addition, Integration,							
	Starvation), Process of project termination, completing a final report; doing a lessons learned analysis; acknowledging successes and failures; Project management templates and other resources;							
	Managing without authority; Areas of further study.							
	Total	39						

References:

- 1. Project Management: A managerial approach, Jack Meredith & Samuel Mantel, 7th Edition, Wiley India
- 2. A Guide to the Project Management Body of Knowledge (PMBOK[®] Guide), 5th Ed, Project Management Institute PA, USA
- 3. Project Management, Gido Clements, Cengage Learning
- 4. Project Management, Gopalan, Wiley India
- 5. Project Management, Dennis Lock, 9th Edition, Gower Publishing England

Internal Assessment:

Assessment consists of two class tests of 20 marks each. The first class test is to be conducted when approximately 40% syllabus is completed and second class test when additional 40% syllabus is completed. The average marks of both the test will be considered for final Internal Assessment. Duration of each test shall be of one hour.

- 1. Question paper will comprise of 6 questions, each carrying 20 marks.
- 2. The students need to solve total 4 questions.
- 3. Question No.1 will be compulsory and based on entire syllabus.
- 4. Remaining question (Q.2 to Q.6) will be selected from all the modules.

Subject Code	Subject Name	T		Credits Assigned						
		Theory	Theory Practical Tutorial			Practi	cal Tuto	rial	Total	
ECCILO	Finance	03			03				03	
8022	Management									
		Examination Scheme								
Subject	Subject		Theor	y Marks						
Code	Subject Name	Inte	ernal asses			Term	Practical	Oral	Total	
Coue	1 (unite			Avg. Of Test l and Test 2	End Sem.	Work	& Oral	Ulai	10141	
		Test 1	Test2	l and Test 2	Exam					
ECCILO	Finance	20	20	20	80				100	
8022	Management									

Course objectives:

- Overview of Indian financial system, instruments and market
- Basic concepts of value of money, returns and risks, corporate finance, working capital and its management
- Knowledge about sources of finance, capital structure, dividend policy

Course outcomes:

- Understand Indian finance system and corporate finance
- Take investment, finance as well as dividend decisions

Module No.	Unit No.	Topics	Hrs.
1.0			06
	1.1	 Overview of Indian Financial System Characteristics, Components and Functions of Financial System. Financial Instruments: Meaning, Characteristics and Classification of Basic Financial Instruments — Equity Shares, Preference Shares, Bonds-Debentures, Certificates of Deposit, and Treasury Bills. Financial Markets: Meaning, Characteristics and Classification of Financial Markets — Capital Market, Money Market and Foreign Currency Market Financial Institutions: Meaning, Characteristics and Classification of Financial Institutions — Commercial Banks, Investment-Merchant Banks and Stock Exchanges 	
2.0			06
3.0	2.1	Concepts of Returns and Risks: Measurement of Historical Returns and Expected Returns of a Single Security and a Two-security Portfolio; Measurement of Historical Risk and Expected Risk of a Single Security and a Two-security Portfolio. Time Value of Money: Future Value of a Lump Sum, Ordinary Annuity, and Annuity Due; Present Value of a Lump Sum, Ordinary Annuity, and Annuity Due; Continuous Compounding and Continuous Discounting.	
5.0	3.1	Overview of Cornerate Finance: Objectives of Cornerate Finance:	
	5.1	 Overview of Corporate Finance: Objectives of Corporate Finance; Functions of Corporate Finance—Investment Decision, Financing Decision, and Dividend Decision. Financial Ratio Analysis: Overview of Financial Statements—Balance Sheet, Profit and Loss Account, and Cash Flow Statement; Purpose of Financial Ratio Analysis; Liquidity Ratios; Efficiency or Activity Ratios; Profitability Ratios; Capital Structure Ratios; Stock Market Ratios; Limitations of Ratio Analysis. 	
4.0			10
	4.1	 Capital Budgeting: Meaning and Importance of Capital Budgeting; Inputs for Capital Budgeting Decisions; Investment Appraisal Criterion—Accounting Rate of Return, Payback Period, Discounted Payback Period, Net Present Value(NPV), Profitability Index, Internal Rate of Return (IRR), and Modified Internal Rate of Return (MIRR) Working Capital Management: Concepts of Meaning Working Capital; Importance of Working Capital Management; Factors Affecting an Entity's Working Capital Needs; Estimation of Working Capital Requirements; Management of Inventories; Management of Receivables; and Management of Cash and Marketable Securities. 	

5.0			05
	5.1	Sources of Finance: Long Term Sources—Equity, Debt, and Hybrids; Mezzanine Finance; Sources of Short Term Finance—Trade Credit, Bank Finance, Commercial Paper; Project Finance. Capital Structure: Factors Affecting an Entity's Capital Structure; Overview of Capital Structure Theories and Approaches— Net Income Approach, Net Operating Income Approach; Traditional Approach, and Modigliani-Miller Approach. Relation between Capital Structure and Corporate Value; Concept of Optimal Capital Structure	
6.0			03
	6.1	Dividend Policy: Meaning and Importance of Dividend Policy; Factors Affecting an Entity's Dividend Decision; Overview of Dividend Policy Theories and Approaches—Gordon's Approach, Walter's Approach, and Modigliani-Miller Approach	
		Total	39

References:

- Fundamentals of Financial Management, 13th Edition (2015) by Eugene F. Brigham and Joel F. Houston; Publisher: Cengage Publications, New Delhi.
- 2. Analysis for Financial Management, 10th Edition (2013) by Robert C. Higgins; Publishers: McGraw Hill Education, New Delhi.
- 3. Indian Financial System, 9th Edition (2015) by M. Y. Khan; Publisher: McGraw Hill Education, New Delhi.
- 4. Financial Management, 11th Edition (2015) by I. M. Pandey; Publisher: S. Chand (G/L) & Company Limited, New Delhi.

Internal Assessment:

Assessment consists of two class tests of 20 marks each. The first class test is to be conducted when approximately 40% syllabus is completed and second class test when additional 40% syllabus is completed. The average marks of both the test will be considered for final Internal Assessment. Duration of each test shall be of one hour.

- 1. Question paper will comprise of 6 questions, each carrying 20 marks.
- 2. The students need to solve total 4 questions.
- 3. Question No.1 will be compulsory and based on entire syllabus.
- 4. Remaining question (O.2 to O.6) will be selected from all the modules.

Subject Code	Subject Name	Т	eaching So (Hrs.		Credits Assigned				
		Theory	Practic	al Tutorial	Theory	Practi	cal Tuto	rial	Total
ECCILO 8023	Entrepreneurs hip	03			03				03
	Development								
	and								
	Management								
				Exami	nation Sch	eme			
Subject	Subject			y Marks					
Code	Name	Int	ernal asses			Term	Practical O		Total
Coue		Test 1	Test2	Avg. Of Test 1 and Test 2	End Sem. Exam	Work	& Oral	oru	1 Juan
ECCILO	Entrepreneur	20	20	20	80				100
8023	ship								
	Development								
	and								
	Management								

Course objectives:

- To acquaint with entrepreneurship and management of business
- Understand Indian environment for entrepreneurship
- Idea of EDP, MSME

Course outcomes:

After successful completion of the course student will be able to

- Understand the concept of business plan and ownerships
- Interpret key regulations and legal aspects of entrepreneurship in India
- Understand government policies for entrepreneurs

Module No.	Unit No.	Topics	Hrs.
1.0	1101		04
	1.1	Overview Of Entrepreneurship: Definitions, Roles and Functions/Values of Entrepreneurship, History of Entrepreneurship Development, Role of Entrepreneurship in the National Economy, Functions of an Entrepreneur, Entrepreneurship and Forms of Business Ownership Role of Money and Capital Markets in Entrepreneurial Development: Contribution of Government Agencies in Sourcing information for Entrepreneurship	
2.0			09
2.0	2.1	Business Plans And Importance Of Capital To Entrepreneurship: Preliminary and Marketing Plans, Management and Personnel, Start- up Costs and Financing as well as Projected Financial Statements, Legal Section, Insurance, Suppliers and Risks, Assumptions and Conclusion, Capital and its Importance to the Entrepreneur Entrepreneurship And Business Development: Starting a New Business, Buying an Existing Business, New Product Development, Business Growth and the Entrepreneur Law and its Relevance to Business Operations	
3.0	2.1		05
	3.1	Women's Entrepreneurship Development, Social entrepreneurship- role and need, EDP cell, role of sustainability and sustainable development for SMEs, case studies, exercises	
4.0			08
	4.1	Indian Environment for Entrepreneurship: key regulations and legal aspects, MSMED Act 2006 and its implications, schemes and policies of the Ministry of MSME, role and responsibilities of various government organisations, departments, banks etc., Role of State governments in terms of infrastructure developments and support etc., Public private partnerships, National Skill development Mission, Credit Guarantee Fund, PMEGP, discussions, group exercises etc	
5.0			08
	5.1	Effective Management of Business: Issues and problems faced by micro and small enterprises and effective management of M and S enterprises (risk management, credit availability, technology innovation, supply chain management, linkage with large industries), exercises, e-Marketing	
6.0			05
	6.1	Achieving Success In The Small Business: Stages of the small business life cycle, four types of firm-level growth strategies, Options – harvesting or closing small business Critical Success factors of small business	
		Total	39

References:

- 1. Education Robert D Hisrich, Michael P Peters, Dean A Shapherd, Entrepreneurship, latest edition, The McGrawHill Company
- 2. T N Chhabra, Entrepreneurship Development, Sun India Publications, New Delhi
- 3. C N Prasad, Small and Medium Enterprises in Global Perspective, New century Publications, New Delhi
- 4. Vasant Desai, Entrepreneurial development and management, Himalaya Publishing House
- 5. Maddhurima Lall, Shikah Sahai, Entrepreneurship, Excel Books
- 6. Poornima Charantimath, Entrepreneurship development- Small Business Enterprise, Pearson
- 7. Rashmi Bansal, STAY hungry STAY foolish, CIIE, IIM Ahmedabad
- 8. Law and Practice relating to Micro, Small and Medium enterprises, Taxmann Publication Ltd.
- 9. Kurakto, Entrepreneurship- Principles and Practices, Thomson Publication
- 10. Laghu Udyog Samachar
- 11. www.msme.gov.in
- 12. www.dcmesme.gov.in
- 13. www.msmetraining.gov.in

Internal Assessment:

Assessment consists of two class tests of 20 marks each. The first class test is to be conducted when approximately 40% syllabus is completed and second class test when additional 40% syllabus is completed. The average marks of both the test will be considered for final Internal Assessment. Duration of each test shall be of one hour.

- 1. Question paper will comprise of 6 questions, each carrying 20 marks.
- 2. The students need to solve total 4 questions.
- 3. Question No.1 will be compulsory and based on entire syllabus.
- 4. Remaining question (O.2 to O.6) will be selected from all the modules.

Subject Code	Subject Name	Т	eaching S (Hrs		Credits Assigned				
		Theory	Practic	al Tutorial	Theory	Practi	cal Tut	orial	Total
	Human	03			03				03
8024	Resource								
	Management								
				Exami	nation Sch	eme		1	
Subject	Subject	Theory Marks							
Code	Name	Inte	ernal asses			Term	Practica		
Coue				ING. OI ICSU	End Sem.	Work	& Oral		
		Test 1	Test2	1 and Test 2	Exam				
ECCILO	Human	20	20	20	80				100
8024	Resource								
	Management								

Course objectives:

- To introduce the students with basic concepts, techniques and practices of the human resource management
- To provide opportunity of learning Human resource management (HRM) processes, related with the functions, and challenges in the emerging perspective of today's organizations
- To familiarize the students about the latest developments, trends & different aspects of HRM
- To acquaint the student with the importance of inter-personal & inter-group behavioural skills in an organizational setting required for future stable engineers, leaders and managers

Course outcomes:

- Understand the concepts, aspects, techniques and practices of the human resource management.
- Understand the Human resource management (HRM) processes, functions, changes and challenges in today's emerging organizational perspective.
- Gain knowledge about the latest developments and trends in HRM.
- Apply the knowledge of behavioural skills learnt and integrate it with in inter personal and intergroup environment emerging as future stable engineers and managers.

Module No.	Unit No.	Topics	Hrs.
1.0		Introduction to HR	05
	1.1	Human Resource Management- Concept, Scope and Importance, Interdisciplinary Approach Relationship with other Sciences, Competencies of HR Manager, HRM functions	
	1.2	Human resource development (HRD): changing role of HRM – Human resource Planning, Technological change, Restructuring and rightsizing, Empowerment, TQM, Managing ethical issues	
2.0		Organizational Behaviour (OB)	07
	2.1	Introduction to OB Origin, Nature and Scope of Organizational Behaviour, Relevance to Organizational Effectiveness and Contemporary issues	
	2.2	Personality: Meaning and Determinants of Personality, Personality development, Personality Types, Assessment of Personality Traits for Increasing Self Awareness	
	2.3	Perception: Attitude and Value, Effect of perception on Individual Decision-making, Attitude and Behaviour	
	2.4	Motivation: Theories of Motivation and their Applications for Behavioural Change (Maslow, Herzberg, McGregor)	
	2.5	Group Behaviour and Group Dynamics: Work groups formal and informal groups and stages of group development, Team Effectiveness: High performing teams, Team Roles, cross functional and self-directed team	
	2.6	Case study	
3.0		Organizational Structure & Design	06
	3.1	Structure, size, technology, Environment of organization; Organizational Roles & conflicts: Concept of roles; role dynamics; role conflicts and stress.	
	3.2	Leadership: Concepts and skills of leadership, Leadership and managerial roles, Leadership styles and contemporary issues in leadership.	
	3.3	Power and Politics: Sources and uses of power; Politics at workplace, Tactics and strategies.	
4.0		Human resource Planning	05
	4.1	Recruitment and Selection process, Job-enrichment, Empowerment - Job-Satisfaction, employee morale	
	4.2	Performance Appraisal Systems: Traditional & modern methods, Performance Counselling, Career Planning	
	4.3	Training & Development: Identification of Training Needs, Training Methods	
5.0		Emerging Trends in HR	06

5.1	Organizational development; Business Process Re-engineering (BPR), BPR as a tool for organizational development, managing processes & transformation in HR. Organizational Change, Culture, Environment	
5.2	Cross Cultural Leadership and Decision Making: Cross Cultural Communication and diversity at work, Causes of diversity, managing diversity with special reference to handicapped, women and ageing people, intra company cultural difference in employee motivation	
6.0		10
6.1	HR & MIS: Need, purpose, objective and role of information system in HR, Applications in HRD in various industries (e.g. manufacturing R&D, Public Transport, Hospitals, Hotels and service industries	
6.2	Strategic HRM: Role of Strategic HRM in the modern business world, Concept of Strategy, Strategic Management Process, Approaches to Strategic Decision Making; Strategic Intent – Corporate Mission, Vision, Objectives and Goals	
6.3	Labor Laws & Industrial Relations: Evolution of IR, IR issues in organizations, Overview of Labor Laws in India; Industrial Disputes Act, Trade Unions Act, Shops and Establishments Act	
	Total	39

- 1. Stephen Robbins, Organizational Behavior, 16th Ed, 2013
- 2. V S P Rao, Human Resource Management, 3rd Ed, 2010, Excel publishing
- 3. Aswathapa, Human resource management: Text & cases, 6th edition, 2011
- 4. C. B. Mamoria and S V Gankar, Dynamics of Industrial Relations in India, 15th Ed, 2015, Himalaya Publishing, 15thedition, 2015
- 5. P. Subba Rao, Essentials of Human Resource management and Industrial relations, 5th Ed, 2013, Himalaya Publishing
- 6. Laurie Mullins, Management & Organizational Behavior, Latest Ed, 2016, Pearson Publications

Internal Assessment:

Assessment consists of two class tests of 20 marks each. The first class test is to be conducted when approximately 40% syllabus is completed and second class test when additional 40% syllabus is completed. The average marks of both the test will be considered for final Internal Assessment. Duration of each test shall be of one hour.

End Semester Examination:

- 1. Question paper will comprise of 6 questions, each carrying 20 marks.
- 2. The students need to solve total 4 questions.
- 3. Question No.1 will be compulsory and based on entire syllabus.
- 4. Remaining question (O.2 to O.6) will be selected from all the modules.

Subject Code	Subject Name	Te	eaching Sche (Hrs.)	eme		Credits A	ssigned	
		Theory	Practical	Tutorial	Theory	Practical	Tutorial	Total
8025	Professional Ethics and Corporate Social Responsibilit y (CSR)	03			03			03

		Examination Scheme								
Subject	Subject		The	ory Marks						
Code	Name	Internal assessment				Term	Practical	Oral	Total	
Couc						Work	& Oral	orui	Totai	
		Test 1	Test2	1 and Test 2	Exam					
ECCILO	Professional	20	20	20	80				100	
8025	Ethics and									
	Corporate									
	Social									
	Responsibilit									
	y (CSR)									

Course objectives:

- To understand professional ethics in business
- To recognized corporate social responsibility

Course outcomes:

After successful completion of the course student will be able to

- Understand rights and duties of business
- Distinguish different aspects of corporate social responsibility
- Demonstrate professional ethics
- Understand legal aspects of corporate social responsibility

Module	Unit No.	Topics	Hrs.
<u>No.</u> 1.0	INU.		04
	1.1	Professional Ethics and Business : The Nature of Business Ethics; Ethical Issues in Business; Moral Responsibility and Blame; Utilitarianism: Weighing Social Costs and Benefits; Rights and Duties of Business	
2.0			08
	2.1	 Professional Ethics in the Marketplace: Perfect Competition; Monopoly Competition; Oligopolistic Competition; Oligopolies and Public Policy Professional Ethics and the Environment: Dimensions of Pollution and Resource Depletion; Ethics of Pollution Control; Ethics of Conserving Depletable Resources 	
3.0			06
	3.1	Professional Ethics of Consumer Protection: Markets and Consumer Protection; Contract View of Business Firm's Duties to Consumers; Due Care Theory; Advertising Ethics; Consumer Privacy Professional Ethics of Job Discrimination: Nature of Job Discrimination; Extent of Discrimination; Reservation of Jobs.	
4.0			05
	4.1	Introduction to Corporate Social Responsibility: Potential Business Benefits—Triple bottom line, Human resources, Risk management, Supplier relations; Criticisms and concerns—Nature of business; Motives; Misdirection. Trajectory of Corporate Social Responsibility in India	
5.0			08
	5.1	Corporate Social Responsibility: Articulation of Gandhian Trusteeship Corporate Social Responsibility and Small and Medium Enterprises (SMEs) in India, Corporate Social Responsibility and Public-Private Partnership (PPP) in India	
6.0			08
	6.1	Corporate Social Responsibility in Globalizing India: Corporate Social Responsibility Voluntary Guidelines, 2009 issued by the Ministry of Corporate Affairs, Government of India, Legal Aspects of Corporate Social Responsibility—Companies Act, 2013.	
		Total	39

1. Business Ethics: Texts and Cases from the Indian Perspective (2013) by Ananda Das Gupta; Publisher: Springer.

- 2. Corporate Social Responsibility: Readings and Cases in a Global Context (2007) by Andrew Crane, Dirk Matten, Laura Spence; Publisher: Routledge.
- 3. Business Ethics: Concepts and Cases, 7th Edition (2011) by Manuel G. Velasquez; Publisher: Pearson, New Delhi.
- 4. Corporate Social Responsibility in India (2015) by Bidyut Chakrabarty, Routledge, New Delhi.

Internal Assessment:

Assessment consists of two class tests of 20 marks each. The first class test is to be conducted when approximately 40% syllabus is completed and second class test when additional 40% syllabus is completed. The average marks of both the test will be considered for final Internal Assessment. Duration of each test shall be of one hour.

End Semester Examination:

- 1. Question paper will comprise of 6 questions, each carrying 20 marks.
- 2. The students need to solve total 4 questions.
- 3. Question No.1 will be compulsory and based on entire syllabus.
- 4. Remaining question (Q.2 to Q.6) will be selected from all the modules.

Subject Code	Subject Name	Т	eaching So (Hrs.			ts Assigne	d		
		Theory	Practic	al Tutorial	Theory	Practi	cal Tuto	rial '	Fotal
ECCILO	Research	03			03				03
8026	Methodology								
				Exami	nation Sch	eme			
Subject	Subject		Theory Marks						
Code	Name	Inte	ernal asses			Term	Practical	Oral	Total
Coue	- (Avg. Of Test 1 and Test 2	End Sem.	Work	& Oral	Ulai	10141
		Test 1	Test2	1 and Test 2	Exam				
ECCILO		20	20	20	80				100
8026	Research								
	Methodology								

Course objectives:

- To understand Research and Research Process
- To acquaint students with identifying problems for research and develop research strategies
- To familiarize students with the techniques of data collection, analysis of data and interpretation

Course outcomes:

After successful completion of the course student will be able to

- Prepare a preliminary research design for projects in their subject matter areas
- Accurately collect, analyze and report data
- Present complex data or situations clearly
- Review and analyze research findings

Module No.	Unit No.	Topics	Hrs.
1.0		Introduction and Basic Research Concepts	09
	1.1	Research – Definition; Concept of Construct, Postulate, Proposition, Thesis, Hypothesis, Law, Principle. Research methods vs Methodology	
	1.2	Need of Research in Business and Social Sciences	
	1.3	Objectives of Research	
	1.4	Issues and Problems in Research	
	1.5	Characteristics of Research: Systematic, Valid, Verifiable, Empirical and Critical	
2.0		Types of Research	07
	2.1	Basic Research	
	2.2	Applied Research	
	2.3	Descriptive Research	
	2.4	Analytical Research	
	2.5	Empirical Research	
	2.6	Qualitative & Quantitative Approaches	
3.0		Research Design and Sample Design	07
	3.1	Research Design – Meaning, Types and Significance	
	3.2	Sample Design – Meaning and Significance Essentials of a good sampling Stages in Sample Design Sampling methods/techniques Sampling Errors	
4.0		Research Methodology	08
	4.1	Meaning of Research Methodology	
	4.2	 Stages in Scientific Research Process: a. Identification and Selection of Research Problem b. Formulation of Research Problem c. Review of Literature d. Formulation of Hypothesis e. Formulation of research Design f. Sample Design g. Data Collection h. Data Analysis i. Hypothesis testing and Interpretation of Data j. Preparation of Research Report 	
5.0		Formulating Research Problem	04
	5.1	Considerations: Relevance, Interest, Data Availability, Choice of data, Analysis of data, Generalization and Interpretation of analysis	
6.0		Outcome of Research	04

6	6.1	Preparation of the report on conclusion reached	
6	6.2	Validity Testing & Ethical Issues	
6	6.3	Suggestions and Recommendation	
		Total	39

- 1. Dawson, Catherine, 2002, Practical Research Methods, New Delhi, UBS Publishers Distributors.
- 2. Kothari, C. R.,1985, Research Methodology-Methods and Techniques, New Delhi, Wiley Eastern Limited.
- 3. Kumar, Ranjit, 2005, Research Methodology-A Step-by-Step Guide for Beginners, (2nd ed.), Singapore, Pearson Education

Internal Assessment:

Assessment consists of two class tests of 20 marks each. The first class test is to be conducted when approximately 40% syllabus is completed and second class test when additional 40% syllabus is completed. The average marks of both the test will be considered for final Internal Assessment. Duration of each test shall be of one hour.

End Semester Examination:

- 1. Question paper will comprise of 6 questions, each carrying 20 marks.
- 2. The students need to solve total 4 questions.
- 3. Question No.1 will be compulsory and based on entire syllabus.
- 4. Remaining question (O.2 to O.6) will be selected from all the modules.

Subject Code	Subject Name	Т	eaching So (Hrs.			Credits Assigned			
		Theory	Practic	al Tutorial	Theory	Practi	cal Tuto	rial	Total
0027	IPR and Patenting	03			03				03
				Exami	nation Sch	eme			-
Subject	Subject		Theor	y Marks					
Code	Name	Inte	ernal asses			Term	Practical	Oral	Total
Coue		Test 1	Test2		End Sem. Exam	Work	& Oral	01 di	Total
ECCILO 8027	IPR and Patenting	20	20	20	80				100

Course objectives:

- To understand intellectual property rights protection system
- To promote the knowledge of Intellectual Property Laws of India as well as International treaty procedures
- To get acquaintance with Patent search and patent filing procedure and applications

Course outcomes:

After successful completion of the course student will be able to

- Understand Intellectual Property assets
- Assist individuals and organizations in capacity building
- Work for development, promotion, protection, compliance, and enforcement of Intellectual Property and Patenting

Module	Unit	Topics	Hrs.
<u>No.</u> 1.0	No.		05
	1.1	Introduction to Intellectual Property Rights (IPR): Meaning of IPR, Different category of IPR instruments - Patents, Trademarks,Copyrights, Industrial Designs, Plant variety protection, Geographical indications,Transfer of technology etc. Importance of IPR in Modern Global Economic Environment: Theories of IPR, Philosophical aspects of IPR laws, Need for IPR, IPR as an instrument of development	
2.0			07
	2.1	Enforcement of Intellectual Property Rights: Introduction, Magnitude of problem, Factors that create and sustain counterfeiting/piracy, International agreements, International organizations (e.g. WIPO, WTO) active in IPR enforcement Indian Scenario of IPR: Introduction, History of IPR in India, Overview of IP laws in India, Indian IPR, Administrative Machinery, Major international treaties signed by India, Procedure for submitting patent and Enforcement of IPR at national level etc.	
3.0			05
	3.1	Emerging Issues in IPR: Challenges for IP in digital economy, e- commerce, human genome, biodiversity and traditional knowledge etc.	
4.0			07
	4.1	Basics of Patents: Definition of Patents, Conditions of patentability, Patentable and non-patentable inventions, Types of patent applications (e.g. Patent of addition etc.), Process Patent and Product Patent, Precautions while patenting, Patent specification Patent claims, Disclosures and non-disclosures, Patent rights and infringement, Method of getting a patent	
5.0			08
	5.1	Patent Rules: Indian patent act, European scenario, US scenario, Australia scenario, Japan scenario, Chinese scenario, Multilateral treaties where India is a member (TRIPS agreement, Paris convention etc.)	
6.0			07
	6.1	 Procedure for Filing a Patent (National and International): Legislation and Salient Features, Patent Search, Drafting and Filing Patent Applications, Processing of patent, Patent Litigation, Patent Publication, Time frame and cost, Patent Licensing, Patent Infringement Patent databases: Important websites, Searching international databases 	
		Total	39

- 1. Rajkumar S. Adukia, 2007, A Handbook on Laws Relating to Intellectual Property Rights in India, The Institute of Chartered Accountants of India
- 2. Keayla B K, Patent system and related issues at a glance, Published by National Working Group on Patent Laws
- 3. T Sengupta, 2011, Intellectual Property Law in India, Kluwer Law International
- 4. Tzen Wong and Graham Dutfield, 2010, Intellectual Property and Human Development: Current Trends and Future Scenario, Cambridge University Press
- 5. Cornish, William Rodolph & Llewelyn, David. 2010, Intellectual Property: Patents, Copyrights, Trade Marks and Allied Right, 7th Edition, Sweet & Maxwell
- 6. Lous Harns, 2012, The enforcement of Intellactual Property Rights: A Case Book, 3rd Edition, WIPO
- 7. Prabhuddha Ganguli, 2012, Intellectual Property Rights, 1st Edition, TMH
- 8. R Radha Krishnan & S Balasubramanian, 2012, Intellectual Property Rights, 1st Edition, Excel Books
- 9. M Ashok Kumar and mohd Iqbal Ali, 2-11, Intellectual Property Rights, 2nd Edition, Serial Publications
- 10. Kompal Bansal and Praishit Bansal, 2012, Fundamentals of IPR for Engineers, 1st Edition, BS Publications
- 11. Entrepreneurship Development and IPR Unit, BITS Pilani, 2007, A Manual on Intellectual Property Rights,
- 12. Mathew Y Maa, 2009, Fundamentals of Patenting and Licensing for Scientists and Engineers, World Scientific Publishing Company
- 13. N S Rathore, S M Mathur, Priti Mathur, Anshul Rathi, IPR: Drafting, Interpretation of Patent Specifications and Claims, New India Publishing Agency
- 14. Vivien Irish, 2005, Intellectual Property Rights for Engineers, IET
- 15. Howard B Rockman, 2004, Intellectual Property Law for Engineers and scientists, Wiley-IEEE Press

Internal Assessment:

Assessment consists of two class tests of 20 marks each. The first class test is to be conducted when approximately 40% syllabus is completed and second class test when additional 40% syllabus is completed. The average marks of both the test will be considered for final Internal Assessment. Duration of each test shall be of one hour.

End Semester Examination:

- 1. Question paper will comprise of 6 questions, each carrying 20 marks.
- 2. The students need to solve total 4 questions.
- 3. Question No.1 will be compulsory and based on entire syllabus.
- 4. Remaining question (O.2 to O.6) will be selected from all the modules.

Subject Code	Subject Name	Т	eaching S (Hrs		Credits Assigned				
		Theory	Practic	al Tutorial	Theory	Practi	cal Tuto	rial	Total
ECCILO	Digital	03			03				03
8028	Business								
	Management								
				Exami	nation Sch	eme			
Subject	Subject		Theor	ry Marks					
Code	Name	Inte	ernal asse			Term	Practical	Oral	Total
Coue				ING OI ICSU		Work	& Oral	Orai	IUtai
		Test 1	Test2	1 and Test 2	Exam				
ECCILO	Digital	20	20	20	80				100
8028	Business								
	Management								

Course objectives:

- To familiarize with digital business concept
- To acquaint with E-commerce
- To give insights into E-business and its strategies

Course outcomes:

After successful completion of the course student will be able to

- Identify drivers of digital business
- Illustrate various approaches and techniques for E-business and management
- Prepare E-business plan

Module No.	Unit No.	Topics	Hrs.
1.0			09
	1.1	Introduction to Digital Business- Introduction, Background and current status, E-market places, structures, mechanisms, economics and impacts Difference between physical economy and digital economy, Drivers of digital business- Big Data & Analytics, Mobile, Cloud Computing, Social media, BYOD, and Internet of Things(digitally intelligent machines/services) Opportunities and Challenges in Digital Business,	
2.0			06
2.0	2.1	Overview of E-Commerce E-Commerce- Meaning, Retailing in e-commerce-products and services, consumer behavior, market research and advertisement B2B-E-commerce-selling and buying in private e-markets, public B2B exchanges and support services, e-supply chains, Collaborative Commerce, Intra business EC and Corporate portals Other E-C models and applications, innovative EC System-From E- government and learning to C2C, mobile commerce and pervasive computing EC Strategy and Implementation-EC strategy and global EC, Economics and Justification of EC, Using Affiliate marketing to promote your e-commerce business, Launching a successful online business and EC project, Legal, Ethics and Societal impacts of EC	
3.0	2.1		06
	3.1	Digital Business Support services : ERP as e –business backbone, knowledge Tope Apps, Information and referral system Application Development: Building Digital business Applications and Infrastructure	
4.0			06
	4.1	Managing E-Business-Managing Knowledge, Management skills for e-business, Managing Risks in e –business Security Threats to e-business -Security Overview, Electronic Commerce Threats, Encryption, Cryptography, Public Key and Private Key Cryptography, Digital Signatures, Digital Certificates, Security Protocols over Public Networks: HTTP, SSL, Firewall as Security Control, Public Key Infrastructure (PKI) for Security, Prominent Cryptographic Applications	
5.0			04
	5.1	E-Business Strategy -E-business Strategic formulation- Analysis of Company's Internal and external environment, Selection of strategy, E-business strategy into Action, challenges and E-Transition (Process of Digital Transformation)	

6.0			08
	6.1	Materializing e-business: From Idea to Realization-Business plan	
		preparation	
		Case Studies and presentations	
		Total	39

- 1. A textbook on E-commerce, Er Arunrajan Mishra, Dr W K Sarwade, Neha Publishers & Distributors, 2011
- 2. E-commerce from vision to fulfilment, Elias M. Awad, PHI-Restricted, 2002
- 3. Digital Business and E-Commerce Management, 6th Ed, Dave Chaffey, Pearson, August 2014
- 4. Introduction to E-business-Management and Strategy, Colin Combe, ELSVIER, 2006
- 5. Digital Business Concepts and Strategy, Eloise Coupey, 2nd Edition, Pearson
- 6. Trend and Challenges in Digital Business Innovation, VinocenzoMorabito, Springer
- 7. Digital Business Discourse Erika Darics, April 2015, Palgrave Macmillan
- 8. E-Governance-Challenges and Opportunities in : Proceedings in 2nd International Conference theory and practice of Electronic Governance
- 9. Perspectives the Digital Enterprise –A framework for Transformation, TCS consulting journal Vol.5
- 10. Measuring Digital Economy-A new perspective- DoI:10.1787/9789264221796-enOECD Publishing

Internal Assessment:

Assessment consists of two class tests of 20 marks each. The first class test is to be conducted when approximately 40% syllabus is completed and second class test when additional 40% syllabus is completed. The average marks of both the test will be considered for final Internal Assessment. Duration of each test shall be of one hour.

End Semester Examination:

- 1. Question paper will comprise of 6 questions, each carrying 20 marks.
- 2. The students need to solve total 4 questions.
- 3. Question No.1 will be compulsory and based on entire syllabus.
- 4. Remaining question (O.2 to O.6) will be selected from all the modules.

Subject Code	Subject Name	Т	eaching S (Hrs			Credi	ts Assign	ed	
		Theory	Practi	cal Tutorial	Theory	Practi	cal Tut	orial	Total
ECCILO 8029	Environmenta 1	03			03		-		03
	Management								
				Exami	nation Sch	eme			
Subject	Subject		Theo	ory Marks					
Code	Subject Name	Inte	ernal asse	essment		Term	Practica		l Total
Coue	i (unite			TING OF TODU	End Sem.	Work	& Ora	017	
		Test 1	Test2	1 and Test 2	Exam				
ECCILO	Environment	20	20	20	80				100
8029	al								
	Management								

Course objectives:

- Understand and identify environmental issues relevant to India and global concerns
- Learn concepts of ecology
- Familiarise environment related legislations

Course outcomes:

After successful completion of the course student will be able to

- Understand the concept of environmental management
- Understand ecosystem and interdependence, food chain etc.
- Understand and interpret environment related legislations

Module No.	Unit No.	Topics	Hrs.
1.0			10
	1.1	Introduction and Definition of Environment: Significance of Environment Management for contemporary managers, Career opportunities, Environmental issues relevant to India, Sustainable Development, the Energy scenario	
2.0			06
	2.1	Global Environmental concerns : Global Warming, Acid Rain, Ozone Depletion, Hazardous Wastes, Endangered life-species, Loss of Biodiversity, Industrial/Man-made disasters, Atomic/Biomedical hazards, etc.	
3.0			05
	3.1	Concepts of Ecology: Ecosystems and interdependence between living organisms, habitats, limiting factors, carrying capacity, food chain, etc.	
4.0			10
	4.1	Scope of Environment Management, Role and functions of Government as a planning and regulating agency Environment Quality Management and Corporate Environmental Responsibility	
5.0			05
	5.1	Total Quality Environmental Management, ISO-14000, EMS certification	
6.0			03
	6.1	General overview of major legislations like Environment Protection Act, Air (P & CP) Act, Water (P & CP) Act, Wildlife Protection Act, Forest Act, Factories Act, etc.	
		Total	39

- 1. Environmental Management: Principles and Practice, C J Barrow, Routledge Publishers London, 1999
- 2. A Handbook of Environmental Management Edited by Jon C. Lovett and David G. Ockwell, Edward Elgar Publishing
- 3. Environmental Management V Ramachandra and Vijay Kulkarni, TERI Press
- 4. Indian Standard Environmental Management Systems Requirements With Guidance For Use, Bureau Of Indian Standards, February 2005
- 5. Environmental Management: An Indian Perspective, S N Chary and Vinod Vyasulu, Maclillan India, 2000
- 6. Introduction to Environmental Management, Mary K Theodore and Louise Theodore, CRC

Press

7. Environment and Ecology, Majid Hussain, 3rd Ed. Access Publishing.2015

Internal Assessment:

Assessment consists of two class tests of 20 marks each. The first class test is to be conducted when approximately 40% syllabus is completed and second class test when additional 40% syllabus is completed. The average marks of both the test will be considered for final Internal Assessment. Duration of each test shall be of one hour.

End Semester Examination:

- 1. Question paper will comprise of 6 questions, each carrying 20 marks.
- 2. The students need to solve total 4 questions.
- 3. Question No.1 will be compulsory and based on entire syllabus.
- 4. Remaining question (Q.2 to Q.6) will be selected from all the modules.

Subject Code	Subject Name	Te	Teaching Scheme (Hrs.)			Credits Assigned				
		Theory Practical Tutorial			Theory	TW/Pracs	Tutorial	Total		
ECL801	RF Design Laboratory		02			1		1		

			Examination Scheme						
Subject	Subject		The	ory Marks					
SubjectSubjectCodeName		Inte	ernal ass	essment	End Sem.	Term	Practical	Practical & Oral	
Code	. (unite	Test 1	Test2	Avg. Of Test 1 and Test 2	End Sem. Exam	Work	& Oral	Orai	10181
ECL801						25	25		50
	RF Design Laboratory								

Suggested List of experiments

- Calibration of Network analyser for measurements.
- Characterization of RF low pass filter.
- Characterization of RF high pass filter.
- Characterization of RF band pass filter.
- Design of passive matching networks.
- Stability circles for microwave transistor
- Gain and Noise circles for transistor amplifier design
- Measurement of radiated emission using EMI Probes for DOT.
- Measurement of conducted radiations.
- Grounding & shielding for EMC.
- Testing of various emission standards like MIL CESPARE.

Term Work:

At least 08 Experiments including 02 simulations covering entire syllabus must be given during the "Laboratory session batch wise". Computation/simulation based experiments are also encouraged. The experiments should be students centric and attempt should be made to make experiments more meaningful, interesting and innovative. Application oriented one mini-project can be conducted for maximum batch of four students.

Term work assessment must be based on the overall performance of the student with every experiments/tutorials and mini-projects (if included) are graded from time to time. The grades will be converted to marks as per "Choice Based Credit and Grading System" manual and should be added and averaged. Based on above scheme grading and term work assessment should be done.

The practical and oral examination will be based on entire syllabus.

Subject Code	Subject Name	Те	Teaching Scheme (Hrs.)			Credits As	signed	
		Theory Practical Tutoria			Theory	TW/Pracs	Tutorial	Total
ECL801	Wireless		02			1		1
	Networks							
	Laboratory							

		Examination Scheme							
Subject	Subject		The	ory Marks					
Subject Code	Subject Name	Inte	Internal assessment			Term	Practical & Oral	Oral	Total
Coue	1 (unite	Test 1	Test2	Avg. Of Test 1 and Test 2	Sem.	Work	& Oral	Ulai	Totai
		1651 1	1 6512	1 and Test 2	Exam				
ECL801	Wireless					25	25		50
	Networks								
	Laboratory								

Note: Small Project can be considered as a part of term-work.

Term Work:

At least 08 Experiments including 02 simulations covering entire syllabus must be given during the "Laboratory session batch wise". Computation/simulation based experiments are also encouraged. The experiments should be students centric and attempt should be made to make experiments more meaningful, interesting and innovative. Application oriented one mini-project can be conducted for maximum batch of four students.

Term work assessment must be based on the overall performance of the student with every experiments/tutorials and mini-projects (if included) are graded from time to time. The grades will be converted to marks as per "Choice Based Credit and Grading System" manual and should be added and averaged. Based on above scheme grading and term work assessment should be done.

The practical and oral examination will be based on entire syllabus.

Subject Code	Subject Name	Те	aching Sche (Hrs.)	eme		Credits As	signed	
		Theory	Tutorial	Theory	TW/Pracs	Tutorial	Total	
ECLDLO 8041	Optical Networks Laboratory		02			1		1

		Examination Scheme								
Subject	Subject Subject		The	ory Marks						
Code	Name	Inte	Internal assessment			Term Practical Work & Oral	Oral	Total		
Coue	1 vanie	Test 1 Test2		Avg. Of Test 1 and Test 2	Sem.	Work	& Oral	Ulai	Totai	
		Test I	16512	1 and Test 2	Exam					
ECLDLO	Optical					25	25		50	
8041	Networks									
	Laboratory									

Note: Small Project can be considered as a part of term-work.

Term Work:

At least 05 Experiments, 02 tutorials and 1 mini project covering entire syllabus must be given during the "Laboratory session batch wise". Computation/simulation based experiments are also encouraged. The experiments should be students centric and attempt should be made to make experiments more meaningful, interesting and innovative. Application oriented one miniproject can be conducted for maximum batch of four students.

Term work assessment must be based on the overall performance of the student with every experiments/tutorials and mini-projects (if included) are graded from time to time. The grades will be converted to marks as per "Choice Based Credit and Grading System" manual and should be added and averaged. Based on above scheme grading and term work assessment should be done.

The practical and oral examination will be based on entire syllabus.

Subject Code	Subject Name	Te	aching Sche (Hrs.)	eme		Credits As	signed	
		Theory	Practical	Tutorial	Theory	TW/Pracs	Tutorial	Total
ECLDLO 8042	Advanced Digital Signal Processing Laboratory		02			1		1

				Examir	nation Sch	eme			
Subject	Subject Subject		The	ory Marks					
Code	Name	Internal assessment			End Sem.	Term Work	Practical & Oral	Oral	Total
Couc		Test 1			End Sein. Exam	Work	& Oral	01 ui	Total
ECLDLO	Advanced					25	25		50
8042	Digital								
	Signal								
	Processing								
	Laboratory								

Suggested List of Experiments

- Write a program to implement multirate sampling technique for Interpolation.
- Write a program to implement multirate sampling techniques for Decimation.
- Design Anti-aliasing and Anti-Imaging filters.
- Write a program to demonstrate LMS algorithm for noise cancellations.
- Write a program to demonstrate RLS algorithm to calculate it's error function.
- Demonstrate application of Wavelet Transform for denoising.
- Analyse the frequency contents in EEG record.
- Write a program to generate ECG signal and isolate the QRS complex.

Instructions:

- 1. Minimum 4 experiments and 4 assignments must be submitted by each student.
- 2. Assignments can be designed on problem based learning from the content of the syllabus.
- 3. Simulation tools like Matlab/Scilab can be used.

Note: Small Project can be considered as a part of term-work.

Term Work:

At least 08 Experiments including 02 simulations covering entire syllabus must be given during the "Laboratory session batch wise". Computation/simulation based experiments are also encouraged. The experiments should be students centric and attempt should be made to make experiments more meaningful, interesting and innovative. Application oriented one mini-project can be conducted for maximum batch of four students.

Term work assessment must be based on the overall performance of the student with every experiments/tutorials and mini-projects (if included) are graded from time to time. The grades will be converted to marks as per "Choice Based Credit and Grading System" manual and should be added and averaged. Based on above scheme grading and term work assessment should be done.

The practical and oral examination will be based on entire syllabus.

Subject Code	Subject Name	Те	aching Sche (Hrs.)	eme		Credits As	signed	
		Theory	Practical	Tutorial	Theory	TW/Pracs	Tutorial	Total
ECLDLO 8043	Satellite Communica tion Laboratory		02			1		1

Subject Code	Subject	Examination Scheme								
		Theory Marks								
	Subject Name	Inte	Internal assessment EI			Term	Practical & Oral	Oral	Total	
	i (unic	Test 1	Test2	Avg. Of Test 1 and Test 2	Sem.	Work	& Oral	Ulai	1 Utai	
			1 (512	1 and Test 2	Exam					
ECLDLO	Satellite					25	25		50	
8043	Communicat									
	ion									
	Laboratory									

Note: Small Project can be considered as a part of term-work.

Term Work:

At least 08 Experiments covering entire syllabus must be given during the "Laboratory session batch wise". Computation/simulation based experiments are also encouraged. The experiments should be students centric and attempt should be made to make experiments more meaningful, interesting and innovative. Application oriented one mini-project can be conducted for maximum batch of four students.

Term work assessment must be based on the overall performance of the student with every experiments/tutorials and mini-projects (if included) are graded from time to time. The grades will be converted to marks as per "Choice Based Credit and Grading System" manual and should be added and averaged. Based on above scheme grading and term work assessment should be done.

The practical and oral examination will be based on entire syllabus.

Subject Code	Subject Name	Teaching Scheme (Hrs.)			Credits Assigned					
		Theory	Practical	Tutorial	Theory	TW/Pracs	Tutorial	Total		
ECLDLO 8044	Network Managemen t in TeleCommu nication Laboratory		02			1		1		

Subject Code		Examination Scheme								
	Subject Name	Theory Marks								
		Internal assessment			End	Term	Practical	Oral	Total	
		Test 1	Test2	Avg. Of Test 1 and Test 2	Sem.	Sem. Work		Ulai	IULAI	
		Test I		1 and Test 2	Exam					
ECLDLO	Network					25	25		50	
8044	Management									
	in									
	TeleCommu									
	nication									
	Laboratory									

Suggested List of Experiments

- Network Monitoring tools
 - a) Status b)Route c)Traffic Tools
- Network Audit using NMAP Gui
- Monitoring and management network using SNMP
 - a) Basic SNMP b) Advanced SNMP v3 Authentication/Encryption and ACL
 - c) SNMP Trap Daemon Implementation
- Configuration SNMP Protocol on Cisco Router using Packet Tracer
- Install and configure SNMP MIB browser
- a) qtmib b)snmpB c) OpManager MIB browser
- Configuration manageable Switch: Dlink DES 3026 24 Port L2 Switch
- Network Statistics and measurement

a] LAN Traffic Monitoring b) Protocol statistics

- LAN Troubleshooting using Wireshark
- Monitoring of services and Servers using Observium
- Monitoring of services and Servers using Cacti
- Install and configure NAGIOS and monitor server
- Installation and Configuration of OpenNMS as a NMS.
- Implementation of Centralized Log Management System: Syslog-ng
- Study of commercial network management tools: HPOpenView, OpManager, GFILanguard and IBM NMS.

Note: Small Project can be considered as a part of term-work.

Term Work:

At least 08 Experiments covering entire syllabus must be given during the "**Laboratory session batch wise**". Computation/simulation based experiments are also encouraged. The experiments should be students centric and attempt should be made to make experiments more meaningful, interesting and innovative. Application oriented one mini-project can be conducted for maximum batch of four students.

Term work assessment must be based on the overall performance of the student with every experiments/tutorials and mini-projects (if included) are graded from time to time. The grades will be converted to marks as per "Choice Based Credit and Grading System" manual and should be added and averaged. Based on above scheme grading and term work assessment should be done.

The practical and oral examination will be based on entire syllabus.

Subject Code	Subject Name	Teaching Scheme (Hrs.)			Credits Assigned				
		Theory	Practical	Tutorial	Theory	TW/Pracs	Tutorial	Total	
ECL803	Project		12			6		6	
	Stage-II								

Subject Code	Garbiered	Examination Scheme								
		Theory Marks								
	Subject Name	Inte	Internal assessment		End	Term Work	Practical	Oral	Total	
	1 tunic	Test 1 Test2	Avg. Of Test 1 and Test 2	Sem.	& Oral		Ulai			
			16512	1 and Test 2	Exam					
ECL803						100	50		150	
	Project Stage-II									
	Stage-II									

Objective: The primary objective is to meet the milestones formed in the overall project plan decided in Project - I. The idea presented in Project -I should be implemented in Project -II with results, conclusion and future work. The project will culminate in the production of a thesis by each individual student.

Guidelines:

Project Report Format:

At the end of the semester the student needs to prepare a project report which should be prepared as per the guidelines issued by the University of Mumbai. Along with the project report a CD containing: project documentation, Implementation code, required utilities, Software's and user Manuals need to be attached.

Term Work:

Student has to submit weekly progress report to the internal guide and the internal guide has to keep a track on the progress of the project and also has to maintain the attendance report. This progress report can be used for awarding the term work marks. In case of industry projects, visit by internal guide will be preferred to get the status of project. Distribution of marks for term work shall be as follows:

- a) Weekly Attendance on Project Day
- b) Project work contributions as per objective
- c) Project Report (Hard Bound)
- d) Term End Presentation (Internal)

The final certification and acceptance of TW ensures the satisfactory performance on the above aspects.

Oral & Practical:

Oral & Practical examination of Project- II should be conducted by Internal and External examiners approved by University of Mumbai. Students have to give presentation and demonstration on the Project-II.